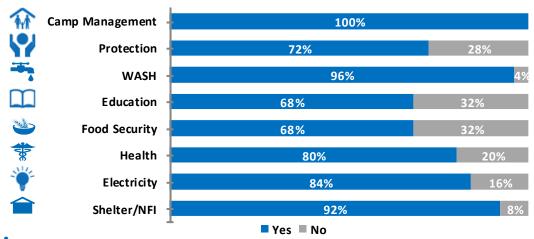
IRAQ - CCCM: IDP Populations & Camps Situation

28 January 2015

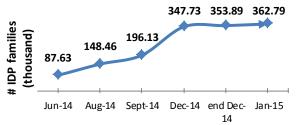


199,723 individuals in IDP camps 9.2%
434,934 individuals in informal settlements 20%
225,810 individuals in collective centers 10.4%
1.3 million individuals in other accommodation 60.5%

Operational presence of partners, reported by sectors, in the IDP camps:



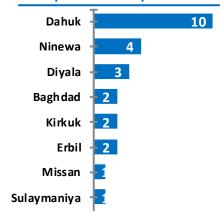




CCCM Role:

The CCCM Cluster in Iraq strives to establish and maintain coordination mechanisms to support the efficient, equitable delivery of assistance and services to internally displaced populations residing in formal camps. The cluster also monitors internally displaced populations in informal settlements, advocating on their behalf to help ensure they receive assistance.

Open IDP camps:



Camp capacity (by governorate) Governorate of origin (by families)

IDP camps & total IDPs

Anbar

by governorate

▲ IDP Camp Open

Less than 10,000

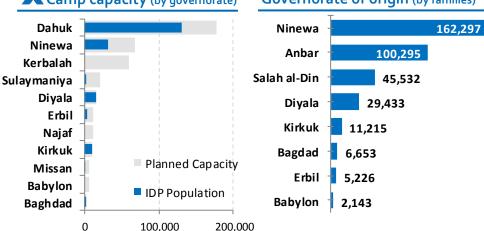
10,000 to 50,000

50,000 to 100,000 100,000 to 250,000

More than 250,000

Data source: IOM DTM, CCCM 3W Matrix, OCHA

IDP distribution



Érbil

Salah al-Din

Kerbala Babylon

Najaf

Kirkuk A Sulaymaniyah

Wassit

Thi-Qar

Missen

Basrah

Qadissiya

Muthanna

The cluster will update and distribute dashboards to humanitarian partners on a regular basis. Please let us know if you have suggestions for improvements or corrections in information: iraqimo@cccmcluster.org. For more CCCM information: https://www.humanitarianresponse.info/operations/iraq/camp-coordination-management-cccm
Data sources: CCCM 3W camps reporting matrix, 21 Jan 2015; IOM DTM 15 Jan 2015 iomiraq.net/dtm-page