Statistical Report on UNHCR Registered Iraqis and Non-Iraqis

Iraq, Egypt, Iran, Jordan, Lebanon, Syria, Turkey, and the GCC countries

Table of Contents

Page	Report
1	Table of Contents
2	Regional Iraqi Monthly Statistical Report
3	Iraq All Active Population Report
4	Egypt All Active Population Report
5	Egypt Iraqi Monthly Statistical Report
6	Iran All Active Population Report
7	Iran Iraqi Monthly Statistical Report
8	Jordan All Active Population Report
9	Jordan Iraqi Monthly Statistical Report
10	Lebanon All Active Population Report
11	Lebanon Iraqi Monthly Statistical Report
12	Syria All Active Population Report
13	Syria Iraqi Monthly Statistical Report
14	Turkey All Active Population Report
15	Turkey Iraqi Monthly Statistical Report
16	GCC All Active Population Report
17	GCC Iraqi Monthly Statistical Report



UNHCR Region

30-Sep-11 176,694

Statistical Report on UNHCR Registered Iraqis

Iraqis active in Egypt, Iran, Jordan, Lebanon, Syria, Turkey, and GCC countries (Bahrain, Kuwait, Oman, Qatar, Saudi Arabia and United Arab Emirates)



Registered Iraqi Population Trends

	. ad obaia:									gg,
			Increases		Decreases					
							Own		Other	
	Beginning					Voluntary	Departure		Closures	Adjust-
	of year/	End of year/	New	Reactivated/	Resettlement	Repatriation	(Return/3rd	Inactivated	(Death,	ments
	month	month	Registration	Reopened	Departure	Departure	Country)	(No Contact)	Withdrawal)	(due to
2007	73,524	233,535	168,402	1,897	3,613	5	740	813	5,087	retro-
2008	233,535	310,413	103,151	1,795	17,903	943	1,907	4,133	3,236	active data
2009	310,413	228,050	50,047	2,867	22,739	1,559	2,275	104,758	3,945	entry)
2010	228,050	194,239	39,587	6,008	16,173	530	3,064	55,393	4,851	605
2011										
January	194,239	197,216	4,154	538	963	65	251	346	251	166
February	197,216	199,179	3,525	420	818	52	236	610	814	555
March	199,179	201,451	3,582	523	466	45	363	602	762	425
April	201,451	202,408	2,444	298	381	56	343	447	496	(27)
May	202,408	188,599	2,739	388	698	104	436	15,172	380	(147)
June	188,599	189,534	2,264	361	698	131	400	348	515	339
July	189,534	189,783	2,108	325	654	173	380	402	425	(160)
August	189,783	175,761	2,360	348	1,004	185	380	15,094	379	305
September	175,761	176,694	2,697	578	820	355	498	271	270	(140)
October	176,694		,							
November										
December										
Sub Total			25,873	3,779	6,502	1,166	3,287	33,292	4,292	1,316
Sub Total			23,673	3,779	0,302	1,100	3,207	33,232	7,232	1,51

Demography, place of origin and specific protection/assistance needs of the currently active Iraqis

Individuals			Age	0-4	5-11	12-17	18-59	60+
Female	87,932	49.8%	Female	7,504	13,296	10,887	49,104	7,141
Male	88,762	50.2%	Male	8,023	14,165	11,678	47,882	7,014
Total	176,694		Total	15,527	27,461	22,565	96,986	14,155
				8.8%	15.5%	12.8%	54.9%	8.0%

 Cases
 61,367

 Female-Headed
 19,816
 32.3%

 Single male
 13,278
 21.6%

Avg. case size 2.9

Avg. case size excluding single person cases 4.1

Governorate of Orig	in	
Anbar	6,118	3.6%
Babylon	1,667	1.0%
Baghdad	116,009	69.0%
Diyala	3,983	2.4%
Kerbala	1,786	1.1%
Najaf	1,713	1.0%
Salah al-Din	2,538	1.5%
Wassit	923	0.5%
Ninewa	17,168	10.2%
Tameem	2,393	1.4%
Dahuk	278	0.2%
Erbil	215	0.1%
Sulaymaniyah	238	0.1%
Basrah	8,524	5.1%
Missan	542	0.3%
Muthanna	954	0.6%
Qadissiya	786	0.5%
Thi-Qar	2,227	1.3%

% o	f the	total	place	of	origin	with	address	specified	
-----	-------	-------	-------	----	--------	------	---------	-----------	--

Ethnic Origin		
Arab	145,644	82.4%
Armenian	1,370	0.8%
Assyrian	5,248	3.0%
Chaldean	13,946	7.9%
Kurd	3,802	2.2%
Turkmen	1,564	0.9%
Others, n/a	5,120	2.9%

Year of Arrival		
Pre-2006	32,270	18.3%
2006	41,265	23.4%
2007	29,800	16.9%
2008	13,154	7.4%
2009	17,425	9.9%
2010	25,984	14.7%
2011	16,796	9.5%

	Religio	ous B	ackgr	ound
--	---------	-------	-------	------

Christianity	24,857	14.1%
Islam (Shiah)	35,202	19.9%
Islam (Sunni)	101,470	<i>57.4</i> %
Islam (unspecified)	8,046	4.6%
Sabean/Mandean	4,479	2.5%
Yezidis	573	0.3%
Others, n/a	2,067	1.2%

Specific Needs	% of the total ac	tive Iraqis
Critical medical condition	31,396	17.8%
Persons with disabilities	4,857	2.7%
Woman at risk	8,473	4.8%
Single parent	794	0.4%
Child or adolescent at risk	3,952	2.2%
Unaccompanied or separated child	472	0.3%
Family unity	2,016	1.1%
Older person at risk	4,069	2.3%
Special legal and protection needs	8,586	4.9%
Survivor of torture	12,305	7.0%

30.3%

An individual can have more than one specific need Individuals with Specific Needs: **53,489**

Non-Iraqi Dependents	2,665
----------------------	-------

Refugees 169,944 Asylum Seekers 6,423 Others 327



UNHCR Egypt

Statistical Report on Total Registered with UNHCR

30-Sep-11 44,240

Total Active Refugees Asylum Seekers and Others



	All Registered	Refugees	Asylum Seekers	Total Refugees & Asylum Seekers	Others
Iraqis	7,443	5,891	1,526	7,417	26
Non-Iraqis	36,797	19,118	17,652	36,770	27
Totals	44,240	25,009	19,178	44,187	53

Summary in 2011

Country of Origin and Status of Active Caseload

Total	44,240	100.0%	25,009	19,178	44,187	53	_
Others	453	1.0%	188	265	453	-	
Palestine	54	0.1%	26	28	54	-	*Fled Iraq
Syria	56	0.1%	9	47	56	-	_
DR Congo	68	0.2%	30	38	68	-	-
Yemen	245	0.6%	208	37	245	-	_
Côte d'Ivoire	406	0.9%	288	113	401	5	
Ethiopia	1,526	3.4%	615	911	1,526	-	_
Eritrea	1,935	4.4%	1,013	918	1,931	4	_
Somalia	7,191	16.3%	6,324	864	7,188	3	
Iraq	7,443	16.8%	5,891	1,526	7,417	26	_
Sudan	24,863	56.2%	10,417	14,431	24,848	15	_
Country of Origin	Total	% of Total	Refugees	Asylum Seekers	Refugees & Asylum Seekers	Others	;
					Total		

Dependents of Iraqis from Other Countries

Total	_
Turkey	1
Saudi Arabia	1
Palestine	4

Note: Others are from countries apart from the top ten.

_	Registration in 2011				
	New R	egistration	Rea	ctivation/ Reopened	
	Month	Cumulative	Month	Cumulative	
Iraqis	66	712	24	188	
Non-Iraqis	540	4,009	20	296	
Total	606	4,721	44	484	

	Resettlement in 2011			
	s	ubmissions		Departures
	Month	Cumulative	Month	Cumulative
Iraqis	40	251	-	71
Non-Iraqis	166	690	16	124
Total	206	941	16	195

^{*}Some non-Iraqis are dependents of Iraqis so are resettled with Iraqi cases.

Inactivation & Other Decreases in 2011				
	Inactivation (r	no contact)	Othe	er Closures
	Month	Cumulative	Month	Cumulative
Iraqis	3	37	8	63
Non-Iraqis	9	85	34	135
Total	12	122	42	198

Repa	triation &	Other Dep	artures	in 2011
	Voluntary Re	patriation Assisted	Own	Departure
	Month	Cumulative	Month	Cumulative
Iraqis	58	205	16	161
Non-Iraqis	36	519	12	235
Total	94	724	28	396

UNHCR Egypt

Statistical Report on UNHCR Registered Iraqis

30-Sep-11 7,443

egistered Iragi Population Trends



			Increases		Decreases					
	Beginning of year/	End of year/	New	Reactivated/	Resettlement	Voluntary Repatriation	Own Departure (Return/3rd	Inactivated	Other Closures (Death,	Adjust-
	month	month	Registration	Reopened	Departure	Assisted	Country)	(No Contact)	Withdrawal)	ments
07	3,025	10,512	8,715	31	90	5	15	1	1,148	(due to retro-
08	10,512	10,170	1,566	31	106	167	777	-	889	active da
09	10,170	7,212	666	193	369	671	768	1,886	123	entry)
10	7,212	6,964	712	731	287	201	347	711	102	(4
11										
January	6,964	7,033	83	18	11	6	15	4	1	
February	7,033	7,098	68	7	1	3	5	-	3	
March	7,098	7,259	144	61	7	18	8	3	6	
April	7,259	7,277	49	25	16	13	21	3	7	
May	7,277	7,247	77	8	8	34	59	12	8	
June	7,247	7,319	94	7	13	22	13	1	8	
July	7,319	7,381	68	22	1	10	10	2	10	
August	7,381	7,418	63	16	14	41	14	9	12	
September	7,418	7,443	66	24	-	58	16	3	8	
October	7,443									
November										
December										
Sub Total			712	188	71	205	161	37	63	1

Demography, place of origin and specific protection/assistance needs of the Currently Active Iraqis

Individuals			Age	
Female	3,695	49.6%	Female	
Male	3,748	50.4%	Male	
Total	7,443		Total	
				1

Age	0-4	5-11	12-1/	18-59	6U+
Female	161	547	549	2,171	267
Male	167	631	555	2,130	265
Total	328	1,178	1,104	4,301	532
	4.4%	15.8%	14.8%	57.8%	7.1%

Cases		
Cases	2,928	
Female-Headed	1,034	<i>35.3</i> %
Single male	812	27.7%

Avg. case size 2.5 Avg. case size excluding single person cases 3.9

Governorate of Origin		
Anbar	60	1.0%
Babylon	42	0.7%
Baghdad	5,333	91.5%
Diyala	70	1.2%
Kerbala	9	0.2%
Najaf	12	0.2%
Salah al-Din	51	0.9%
Wassit	12	0.2%
Ninewa	87	1.5%
Tameem	3	0.1%
Dahuk	-	0.0%
Erbil	1	0.0%
Sulaymaniyah	-	0.0%
Basrah	109	1.9%
Missan	24	0.4%
Muthanna	1	0.0%
Qadissiya	9	0.2%
Thi-Qar	7	0.1%
/	1 (1)	

Ethnic Origin		
Arab	6,454	86.7%
Armenian	-	0.0%
Assyrian	4	0.1%
Chaldean	16	0.2%
Kurd	49	0.7%
Turkmen	17	0.2%
Others, n/a	903	12.1%

25 1.7% 99 13.4% 19 54.0%
19 54 0%
. 57.070
12 <i>28.4%</i>
- 0.0%
- 0.0%
38 <i>2.5</i> %

n/	а				1,613			13	
%	of	the	total	place	of	origin	with	address	specified

Year of Arrival		
Pre-2006	1,529	20.5%
2006	3,391	45.6%
2007	1,110	14.9%
2008	370	5.0%
2009	305	4.1%
2010	532	7.1%
2011	206	2.8%

Specific Needs	% of the total a	ctive Iraqis
Critical medical condition	653	8.8%
Persons with disabilities	44	0.6%
Woman at risk	66	0.9%
Single parent	54	0.7%
Child or adolescent at risk	1	0.0%
Unaccompanied or separated child	8	0.1%
Family unity	-	0.0%
Older person at risk	99	1.3%
Special legal and protection needs	66	0.9%
Survivor of torture	4	0.1%
An individual can have more than one specifi	ic need	

869

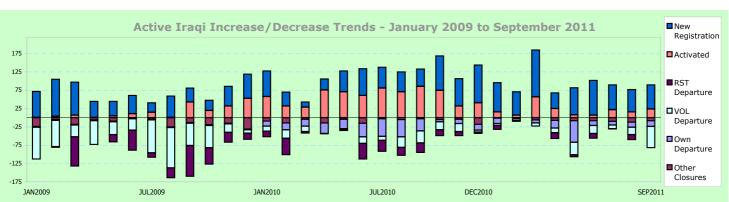
11.7%

Individuals with Specific Needs:

Refugees	5,891
Asylum Seekers	1,526

Others	26
--------	----

Non-Iraqi Dependents 6



UNHCR Iran

Statistical Report on Total Registered with UNHCR

30-Sep-11 15,390

Total Active Refugees, Asylum Seekers and Others*



	All Registered	Refugees	Asylum Seekers	Total Refugees & Asylum Seekers	Others
Iraqis	3,585	3,574	10	3,584	1
Non-Iraqis	11,805	10,892	887	11,779	26
Totals	15,390	14,466	897	15,363	27

^{*}These statistics do not include the vast majority of refugees who are registered with the government but not with UNHCRIran. There are 41,995 Iraqi refugees and 1,026,029 Afghan refugees registered only by the government (Up to 31 March 2011).

Summary in 2011

Country of Origin and Status of Active Caseload

Country of Origin	Total	% of Total	Refugees	Asylum <i>F</i> Seekers	Total Refugees & Asylum Seekers	Others
Afghanistan	11,666	75.8%	10,808	848	11,656	10
Iraq	3,585	23.3%	3,574	10	3,584	1
Uzbekistan	62	0.4%	55	7	62	-
Pakistan	41	0.3%	13	28	41	-
Iran	19	0.1%	3	1	4	15
Kuwait	8	0.1%	8	-	8	-
Tajikistan	3	0.0%	2	1	3	-
Morocco	1	0.0%	1	-	1	-
Kazakhstan	1	0.0%	-	-	-	1
Ethiopia	1	0.0%	1	-	1	-
Others	3	0.0%	1	2	3	-
Total	15,390	100.0%	14,466	897	15,363	27

Dependents of Iraqis from Other Countries

Total	
Total	18
Morocco	1
Sri Lanka	1
Iran	16

Note: Others are from countries apart from the top ten.

	Registration in 201					
	New R	egistration	Rea	ctivation/ Reopened		
	Month	Cumulative	Month	Cumulative		
Iraqis	-	15	-	-		
Non-Iraqis	-	-	-	-		
Total	-	15	8	-		

	Resettlement in 201					
	s	ubmissions	ı	Departures		
	Month	Cumulative	Month	Cumulative		
Iraqis	-	-	-	-		
Non-Iraqis	-	745	-			
Total	-	745	-	-		

^{*}Some non-Iraqis are dependents of Iraqis so are resettled with Iraqi cases.

In	Inactivation & Other Decreases in 201							
	Inactivation (r	Oth	er Closures					
	Month	Cumulative	Month	Cumulative				
Iraqis	-	20	-	-				
Non-Iraqis	2	2	-	-				
Total	2	22	-	-				

Repatriation & Other Departures in 2011					
	Voluntary Repatriation Assisted Own Departur				
	Month	Cumulative	Month	Cumulative	
Iraqis	-	-	-	-	
Non-Iraqis	-	-	-	-	
Total	_	-	-	-	

UNHCR Iran

Statistical Report on UNHCR Registered Iraqis

30-Sep-11 3,585

These statistics do not include the vast majority of Iraqi refugees who are registered with the government but not with UNHCR-Iran. There are 41,995 Iraqi refugees registered only by the government (Up to 31-03-2011).



Registered Iraqi Population Trends

	. ad obaiac									
			Increases		Decreases					
	Б						Own		Other	
	Beginning					Voluntary	Departure		Closures	Adjust-
	of year/	End of year/	New	Reactivated/	Resettlement	Repatriation	(Return/3rd	Inactivated	(Death,	ments
	month	month	Registration	Reopened	Departure	Assisted	Country)	(No Contact)	Withdrawal)	(due to
2007	735	4,466	3,822	8	93	-	-	-	6	retro-
2008	4,466	4,775	737	15	16	-	8	406	13	active data
2009	4,775	4,424	80	3	38	-	6	355	35	entry)
2010	4,424	3,590	18	2	12	-	-	798	37	(7
2011										
January	3,590	3,586	-	-	-	-	-	4	-	-
February	3,586	3,586	-	-	-	-	-	-	-	-
March	3,586	3,582	2	-	-	-	-	6	-	-
April	3,582	3,579	1	-	-	-	-	4	-	-
May	3,579	3,577	-	-	-	-	-	2	-	-
June	3,577	3,577	9	-	-	-	-	-	-	(9
July	3,577	3,585	3	-	-	-	-	4	-	9
August	3,585	3,585	-	-	-	_	-	-	-	-
September	3,585	3,585	-	-	-	_	-	-	-	_
October	3,585									
November										
December										
Sub Total			15	-	-	-	-	20	-	

Demography, place of origin and specific protection/assistance needs of the Currently Active Iraqis

Avg. case size 2.5

Individuals			Age
Female	1,489	41.5%	Female
Male	2,096	58.5%	Male
Total	3,585		Total

Age	0-4	5-11	12-17	10-39	OUT
Female	23	278	185	894	109
Male	31	318	222	1,392	133
Total	54	596	407	2,286	242
	1.5%	16.6%	11.4%	63.8%	6.8%

Cases		
Cases	1,430	
Female-Headed	208	14.5%
Single male	615	43.0%

Avg. case size excluding single person cases 4.0

Governorate of Origin		
Anbar	-	0.0%
Babylon	-	0.0%
Baghdad	933	71.8%
Diyala	18	1.4%
Kerbala	-	0.0%
Najaf	140	10.8%
Salah al-Din	9	0.7%
Wassit	28	2.2%
Ninewa	11	0.8%
Tameem	-	0.0%
Dahuk	2	0.2%
Erbil	5	0.4%
Sulaymaniyah	2	0.2%
Basrah	70	5.4%
Missan	12	0.9%
Muthanna	4	0.3%
Qadissiya	48	3.7%
Thi-Qar	18	1.4%

Ethnic Origin		
Arab	2,211	61.7%
Armenian	-	0.0%
Assyrian	-	0.0%
Chaldean	-	0.0%
Kurd	291	8.1%
Turkmen	9	0.3%
Others, n/a	1,074	30.0%

Religious Background		
Christianity	4	0.1%
Islam (Shiah)	2,068	<i>57.7</i> %
Islam (Sunni)	137	3.8%
Islam (unspecified)	24	0.7%
Sabean/Mandean	2	0.1%
Yezidis	-	0.0%
Others, n/a	1,350	<i>37.7</i> %

Qadissiya	48	3.7%
hi-Qar	18	1.4%
ı/a	2,285	
6 of the total place	of origin with addr	ess specified

Year of Arrival		
Pre-2006	301	8.4%
2006	315	8.8%
2007	2,615	72.9%
2008	317	8.8%
2009	29	0.8%
2010	8	0.2%
2011	-	0.0%

Specific Needs	<u>% of the total a</u>	ictive Iraq
Critical medical condition	163	4.5%
Persons with disabilities	48	1.3%
Woman at risk	10	0.3%
Single parent	1	0.0%
Child or adolescent at risk	-	0.0%
Unaccompanied or separated child	-	0.0%
Family unity	1	0.0%
Older person at risk	1	0.0%
Special legal and protection needs	11	0.3%
Survivor of torture	1	0.0%
An individual can have more than one specific	c need	
Individuals with Specific Needs:	232	6.5%

Refugees	3,574
Asylum Seekers	10

Others	1	Non-Iraqi Dependents	18



Statistical Report on Total Registered with UNHCR

30-Sep-11 36,872

Total Active Refugees, Asylum Seekers and Others



Г			1	T-+-/ D-f 0	,
	All Registered	Refugees	Asylum Seekers	Total Refugees & Asylum Seekers	Others
Iraqis	33,753	32,638	1,109	33,747	6
Non-Iraqis	3,119	978	1,688	2,666	453
Totals	36,872	33,616	2,797	36,413	459

Summary in 2011

Country of Origin and Status of Active Caseload

					Total	
Country of	Total	% of Total	Refugees		Refugees &	Others
Origin				Seekers	Asylum Seekers	
Iraq	33,753	91.5%	32,638	1,109	33,747	6
Syria	1,210	3.3%	191	1,015	1,206	4
Sudan	675	1.8%	378	295	673	2
Jordan	332	0.9%	-	-	-	332
Somalia	291	0.8%	238	53	291	-
Egypt	179	0.5%	26	120	146	33
Stateless	70	0.2%	56	14	70	-
Yemen	69	0.2%	4	64	68	1
Palestine	63	0.2%	-	-	-	63
Libya	35	0.1%	-	35	35	-
Others	195	0.5%	85	92	177	18
Total	36,872	100.0%	33,616	2,797	36,413	459

Dependents of Iraqis from Other Countries

Total	455
Others	2
Indonesia	1
Republic of Moldova	1
Yemen	1
Ukraine	3
USA	3
Lebanon	5
Syria	6
Egypt	42
Palestine	63
Jordan	328

Note: Others are from countries apart from the top ten.

		Regis	tration i	n 2011
	New R	egistration	Rea	ctivation/ Reopened
	Month	Cumulative	Month	Cumulative
Iraqis	772	5,744	103	828
Non-Iraqis	382	1,286	14	91
Total	1,154	7,030	117	919

		Resettl	ement i	n 2011
	Sı	ubmissions	ı	Departures
	Month	Cumulative	Month	Cumulative
Iraqis	184	2,558	138	638
Non-Iraqis	8	131	12	73
Total	192	2,689	150	711

^{*}Some non-Iraqis are dependents of Iraqis so are resettled with Iraqi cases.

In	activation 8	Other De	creases	in 2011
	Inactivation (1	Othe	er Closures	
	Month	Cumulative	Month	Cumulative
Iraqis	231	2,758	33	552
Non-Iraqis	2	30	2	287
Total	233	2,788	35	839

Prepared by the UNHCR Regional Data Analys	is Groun

Repa	atriation &	Other Dep	artures	in 2011
	Voluntary Re	Own	Departure	
	Month	Cumulative	Month	Cumulative
Iraqis	20	76	25	196
Non-Iraqis	-	2	-	4
Total	20	78	25	200

UNHCR Jordan

Registered Tragi Population Trends



3.7

aqı i opalac	ion irenas								Relugee Agency
		Increases		Decreases					
Desinning						Own		Other	
5					Voluntary	Departure		Closures	Adjust-
, ,	, .	New	Reactivated/	Resettlement	Repatriation	(Return/3rd	Inactivated	(Death,	ments
			Reopened	Departure	Assisted	Country)	(No Contact)		(due to
21,999	50,635				-		37	1,316	retro-
50,635	52,443	9,790	427	6,639	103	530	18	1,119	active data
52,443	38,744	6,849	455	5,462	274	813	13,598	856	entry)
38,744	31,476	7,983	1,066	3,444	107	507	11,334	1,419	494
31,476	32,117	919	118	119	11	24	228	32	18
32,117	32,360	703	99	107	10	32	407	38	35
32,360	32,506	680	98	32	4	29	423	140	(4
32,506	32,421	367	63	42	8	15	341	117	8
32,421	32,551	443	97	66	9	13	283	48	9
32,551	32,683	477	58	47	6	11	234	93	(12
32,683	32,952	618	74	87	8	14	285	31	2
32,952	33,320	765	118	137	-	33	326	20	1
33,320	33,753	772	103	138	20	25	231	33	5
33,753									
		5,744	828	775	76	196	2,758	552	62
	52,443 38,744 31,476 32,117 32,360 32,506 32,421 32,551 32,683 32,952	Beginning of year/ month 21,999 50,635 50,635 52,443 38,744 38,744 31,476 31,476 32,117 32,117 32,117 32,360 32,506 32,506 32,506 32,421 32,421 32,421 32,551 32,683 32,683 32,683 32,952 32,952 33,320 33,753	of year/ month End of year/ month New Registration 21,999 50,635 31,088 50,635 52,443 9,790 52,443 38,744 6,849 38,744 31,476 7,983 31,476 32,117 919 32,117 32,360 703 32,360 32,506 680 32,506 32,421 367 32,421 32,551 443 32,551 32,683 477 32,683 32,952 618 32,952 33,320 765 33,753 772	Beginning of year/month End of year/month New Registration Reactivated/Reopened 21,999 50,635 31,088 392 50,635 52,443 9,790 427 52,443 38,744 6,849 455 38,744 31,476 7,983 1,066 31,476 32,117 919 118 32,117 32,360 703 99 32,360 32,506 680 98 32,506 32,421 367 63 32,421 32,551 443 97 32,683 32,952 618 74 32,952 33,320 765 118 33,753 772 103	Beginning of year/month End of year/month New Month Reactivated/Reopened Resettlement Departure 21,999 50,635 31,088 392 1,429 50,635 52,443 9,790 427 6,639 52,443 38,744 6,849 455 5,462 38,744 31,476 7,983 1,066 3,444 31,476 32,117 919 118 119 32,117 32,360 703 99 107 32,360 32,506 680 98 32 32,506 32,421 367 63 42 32,421 32,551 443 97 66 32,551 32,683 477 58 47 32,683 32,952 618 74 87 32,952 33,320 765 118 137 33,753 772 103 138	Beginning of year/month End of year/month New Registration Reactivated/Reopened Resettlement Departure Voluntary Repatriation Assisted 21,999 50,635 31,088 392 1,429 - 50,635 52,443 9,790 427 6,639 103 52,443 38,744 6,849 455 5,462 274 38,744 31,476 7,983 1,066 3,444 107 31,476 32,117 919 118 119 11 32,117 32,360 703 99 107 10 32,360 32,506 680 98 32 4 32,506 32,421 367 63 42 8 32,421 32,551 443 97 66 9 32,551 32,683 477 58 47 6 32,683 32,952 618 74 87 8 32,952 33,320 765 118 137 -	End of year/month	Beginning of year	Beginning of year/month

Individuals			Age	0-4	5-11	12-17	18-59	60+
Female	16,501	48.9%	Female	1,502	2,244	1,619	9,369	1,767
Male	17,252	51.1%	Male	1,617	2,326	1,786	10,070	1,453
Total	33,753		Total	3,119	4,570	3,405	19,439	3,220
				9.2%	13.5%	10.1%	57.6%	9.5%
Cases								

Avg. case size 2.4

Ethnic Ovicin

Cases 14,121 31.9% Female-Headed 4,500 26 004

Siffgie filale	3,001	20.9%
Governorate of Origin		
Anbar	945	2.9%
Babylon	398	1.2%
Baghdad	25,350	76.8%
Divala	725	2.2%

Andar	945	2.9%
Babylon	398	1.2%
Baghdad	25,350	76.8%
Diyala	725	2.2%
Kerbala	180	0.5%
Najaf	233	0.7%
Salah al-Din	417	1.3%
Wassit	209	0.6%
Ninewa	1,117	3.4%
Tameem	308	0.9%
Dahuk	46	0.1%
Erbil	79	0.2%
Sulaymaniyah	81	0.2%
Basrah	1,517	4.6%
Missan	77	0.2%
Muthanna	548	1.7%
Qadissiya	156	0.5%
Thi-Qar	627	1.9%
n/a	740	
0/2 of the total place of original	in with add	rocc chocifi

% of the total place of origin with address specified

Ethnic Origin		
Arab	29,839	88.4%
Armenian	268	0.8%
Assyrian	562	1.7%
Chaldean	1,608	4.8%
Kurd	888	2.6%
Turkmen	216	0.6%
Others, n/a	372	1.1%

Year of Arrival		
Pre-2006	7,211	21.4%
2006	5,865	17.4%
2007	3,877	11.5%
2008	2,197	6.5%
2009	3,617	10.7%
2010	6,486	19.2%
2011	4,500	13.3%

ssyrian	562	1.7%	Islam (Sunni)
Chaldean	1,608	4.8%	Islam (unspecified)
urd	888	2.6%	Sabean/Mandean
urkmen	216	0.6%	Yezidis
thers, n/a	372	1.1%	Others, n/a
ear of Arrival			Specific Needs
re-2006	7,211	21.4%	Critical medical condition
006	E OCE	17 40/	Davagna with disabilities

Specific Needs	% of the total a	ctive Iraqis
Critical medical condition	4,247	12.6%
Persons with disabilities	901	2.7%
Woman at risk	795	2.4%
Single parent	60	0.2%
Child or adolescent at risk	34	0.1%
Unaccompanied or separated child	76	0.2%
Family unity	57	0.2%
Older person at risk	450	1.3%
Special legal and protection needs	1,731	5.1%
Survivor of torture	665	2.0%

Avg. case size excluding single person cases

3,527

7,787

431

35

57

21,853 63 10.4%

23.1% 64.7%

0.2%

1.3%

0.1%

0.2%

Religious Background

Christianity

Islam (Shiah)

An individual can have more than one specific need

7,245 21.5% Individuals with Specific Needs:

Refugees	32,638	Others	6	Non-Iraqi Dependents	455
Asylum Seekers	1,109				



30-Sep-11

UNHCR Jordan Focal Point: Randa Muwahed, Niveen Majthoub

UNHCR Lebanon

Statistical Report on Total Registered with UNHCR

30-Sep-11 **11,295**

Total Active Refugees, Asylum Seekers and Others



	All Registered	Refugees	Asylum Seekers	Total Refugees & Asylum Seekers	Others
Iraqis	9,436	8,626	803	9,429	7
Non-Iraqis	1,859	321	876	1,197	662
Totals	11,295	8,947	1,679	10,626	669

Summary in 2011

Country of Origin and Status of Active Caseload

Total	11,233	100.070	ربحررت	1,073	10,020	003	-
Total	11,295	100.0%	8,947	1,679	10,626	669	-
Others	135	1.2%	38	53	91	44	-
Ethiopia	26	0.2%	-	6	6	20	_
Palestine	30	0.3%	3	-	3	27	*Fled Iraq
Iran	32	0.3%	28	3	31	1	_
Somalia	32	0.3%	18	10	28	4	-
Jordan	35	0.3%	16	17	33	2	-
Egypt	41	0.4%	10	29	39	2	-
Syria	358	3.2%	55	268	323	35	
Lebanon	526	4.7%	2	6	8	518	-
Sudan	644	<i>5.7</i> %	151	484	635	9	
Iraq	9,436	83.5%	8,626	803	9,429	7	
Country of Origin	Total	% of Total	Refugees	Asylum <i>I</i> Seekers	Total Refugees & Asylum Seekers	Others	;

Dependents of Iraqis from Other Countries

Lebanon	512
Syria	29
Palestine	25
Philippines	16
Ethiopia	5
Sri Lanka	5
Canada	4
Sudan	3
Jordan	2
Egypt	2
Others	10
Total	612

Note: Others are from countries apart from the top ten.

	Registration in 2011					
	New R	egistration	Rea	ctivation/ Reopened		
	Month	Cumulative	Month	Cumulative		
Iraqis	772	2,389	103	100		
Non-Iraqis	382	1,286	14	91		
Total	1,154	3,675	117	191		

Inactivation & Other Decreases in 2011						
Inactivation Other Closur						
	Month	Month	Cumulative			
Iraqis	231	483	33	228		
Non-Iraqis	n-Iraqis 2 30 2 287					
Total	233	513	35	515		

	Resettlement in 2011					
	S	ubmissions	ſ	Departures		
	Month	Cumulative	Month	Cumulative		
Iraqis	167	2,437	138	491		
Non-Iraqis	6	140	12	73		
Total	173	2,577	150	564		

*Some non-Iraqis are dependents of Iraqis so are resettled with Iraqi cases.

Repa	triation &	Other Dep	artures	in 2011
	Voluntary Re	patriation Assisted	Own	Departure
	Month	Cumulative	Month	Cumulative
Iraqis	20	88	25	92
Non-Iraqis	-	-	-	4
Total	20	88	25	96

UNHCR Lebanon

Statistical Report on UNHCR Registered Iraqis

UNHCR The UN

3.9

30-Sep-11 9,436

Registered I	raqı Populat	tion Trends								Refugee Agency
			Increases		Decreases					
	Doginning						Own		Other	
	Beginning	E				Voluntary	Departure		Closures	Adjust-
	of year/	End of year/	New	Reactivated/	Resettlement	Repatriation	(Return/3rd	Inactivated	(Death,	ments
	month	month	Registration	Reopened	Departure	Assisted	Country)	(No Contact)	Withdrawal)	(due to
2007	4,090	9,804	6,449	25	416	-	218	14	112	retro-
2008	9,804	10,268	2,012	37	1,298	-	141	44	166	active data
2009	10,268	8,748	2,875	49	2,481	-	89	1,761	113	entry)
2010	8,748	8,285	3,365	191	1,845	47	102	1,878	133	(14
2011										
January	8,285	8,626	439	14	17	22	10	45	19	1
February	8,626	8,818	451	16	110	3	4	120	45	7
March	8,818	9,070	431	10	25	7	18	74	65	_
April	9,070	9,272	248	14	8	1	10	35	10	4
May	9,272	9,393	215	11	29	4	5	54	18	5
June	9,393	9,473	184	5	58	10	13	34	5	11
July	9,473	9,384	98	13	73	14	13	60	36	(4
August	9,384	9,387	171	11	93	10	17	49	20	10
September	9,387	9,436	152	6	78	17	2	12	10	10
October	9,436									
November										
December										
Sub Total			2,389	100	491	88	92	483	228	44

1.3%

2.9%

0.7%

0.1%

12.9%

36.6%

122 270

3,458

1,215

69

14

Demography, place of origin and specific protection/assistance needs of the Currently Active Iraqis

Individuals			Age	0-4	5-11	12-17	18-59	60+
Female	3,734	39.6%	Female	480	587	374	2,113	180
Male	5,702	60.4%	Male	562	663	448	3,830	199
Total	9,436		Total	1,042	1,250	822	5,943	379
				11.0%	13.2%	8.7%	63.0%	4.0%

Cases		
Cases	3,786	
Female-Headed	414	10.9%
Single male	1,469	38.8%

Ethnic	Origin		
Arab		4.28	_ 8

Avg. case size 2.6

Armenian

Assyrian Chaldean

Turkmen

Others, n/a

Year of Arrival

Kurd

Religious Background		
Christianity	4,856	51.5%
Islam (Shiah)	3,054	32.4%
Islam (Sunni)	1,267	13.4%
Islam (unspecified)	188	2.0%
Sabean/Mandean	18	0.2%
Yezidis	9	0.1%
Others, n/a	44	0.5%

Avg. case size excluding single person cases

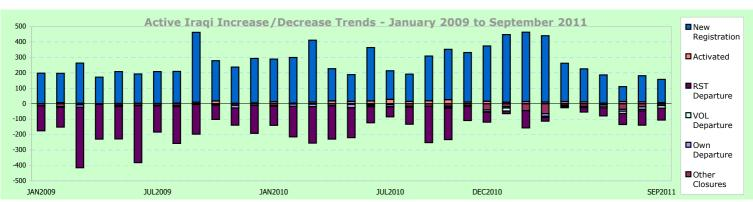
Governorate of Origin		
Anbar	66	0.8%
Babylon	119	1.4%
Baghdad	5,142	61.7%
Diyala	190	2.3%
Kerbala	172	2.1%
Najaf	171	2.1%
Salah al-Din	18	0.2%
Wassit	141	1.7%
Ninewa	1,567	18.8%
Tameem	103	1.2%
Dahuk	21	0.3%
Erbil	10	0.1%
Sulaymaniyah	7	0.1%
Basrah	282	3.4%
Missan	37	0.4%
Muthanna	55	0.7%
Qadissiya	85	1.0%
Thi-Qar	144	1.7%
no data	1,106	
% of the total place of origin	with addr	ess specified

Pre-2006	1,563	16.6%
2006	668	7.1%
2007	620	6.6%
2008	480	5.1%
2009	1,788	18.9%
2010	2,899	30.7%
2011	1,418	15.0%

Specific Needs	% of the total a	active Iraq
Critical medical condition	381	4.0%
Persons with disabilities	133	1.4%
Woman at risk	159	1.7%
Single parent	14	0.1%
Child or adolescent at risk	37	0.4%
Unaccompanied or separated child	14	0.1%
Family unity	-	0.0%
Older person at risk	81	0.9%
Special legal and protection needs	55	0.6%
Survivor of torture	23	0.2%
An individual can have more than one specific	need	
Individuals with Specific Needs:	825	8.7%

Refugees	8,626	Others
Asylum Seekers	803	

Non-Iraqi Dependents	612



30-Sep-11

UNHCR Lebanon Focal Point: Anne Evens Barnes, Jeanine Mourard

UNHCR Syria

30-Sep-11 **121,507**

Statistical Report on Total Registered with UNHCRTotal Active Refugees, Asylum Seekers and Others. Note: The Government of Syria estimates that there are over 1 million Iraqis in Syria.



	All Registered	Refugees	Asylum Seekers	Total Refugees & Asylum Seekers	Others
Iraqis	112,809	111,871	654	112,525	284
Non-Iraqis	8,698	5,841	1,459	7,300	1,398
Totals	121,507	117,712	2,113	119,825	1,682

Summary in 2011

Country of Origin and Status of Active Caseload

					Total		
Country of	Total	% of Total	Refugees	Asylum	Refugees &	Others	
Origin	Total	% of Total	Refugees	Seekers	Asylum	Others	
					Seekers		
Iraq	112,809	92.8%	111,871	654	112,525	284	_
Somalia	3,117	2.6%	2,783	328	3,111	6	_
Afghanistan	2,130	1.8%	1,796	329	2,125	5	-
Syria	1,255	1.0%	10	-	10	1,245	
Sudan	940	0.8%	599	332	931	9	_
Iran	292	0.2%	180	108	288	4	-
Yemen	168	0.1%	61	106	167	1	-
Jordan	106	0.1%	45	25	70	36	-
Palestine	95	0.1%	49	12	61	34	*Fled Iraq
Stateless	84	0.1%	62	16	<i>78</i>	6	-
Others	511	0.4%	256	203	459	52	-
Total	121,507	100.0%	117,712	2,113	119,825	1,682	

Dependents of Iraqis from Other Countries

Total	1,517
Others	39
Algeria	7
Morocco	12
Saudi Arabia	14
Sudan	18
Iran	21
Egypt	28
Palestine	43
Lebanon	43
Jordan	74
Syria	1,221

Note: Others are from countries apart from the top ten.

	Registration in 2011							
	New R	egistration	Rea	ctivation/ Reopened				
	Month	Cumulative	Month	Cumulative				
Iraqis	1,244	12,548	437	2,581				
Non-Iraqis	97	1,384	23	195				
Total	1,341	13,932	460	2,776				

_	Resettlement in 2011						
	Sı	ubmissions	ĺ	Departures			
	Month	Cumulative	Month	Cumulative			
Iraqis	80	8,468	191	3,324			
Non-Iraqis	4	239	14	175			
Total	84	8,707	205	3,499			

^{*}Some non-Iraqis are dependents of Iraqis so are resettled with Iraqi cases.

In	activation &	Other De	creases	in 2011
	Inactivation (r	Othe	er Closures	
	Month	Cumulative	Month	Cumulative
Iraqis	25	29,989	178	3,244
Non-Iraqis	1	821	311	472
Total	26	30,810	489	3,716

Repa	triation &	Other Dep	artures	in 2011
	Voluntary Re	Own	Departure	
	Month	Cumulative	Month	Cumulative
Iraqis	260	797	397	2,474
Non-Iraqis	1	8	3	49
Total	261	805	400	2,523

UNHCR Syria

Statistical Report on UNHCR Registered Iraqis



			Increases		Decreases					
	Daninnina						Own		Other	
	Beginning					Voluntary	Departure		Closures	Adjust-
	of year/	End of year/	New	Reactivated/	Resettlement	Repatriation	(Return/3rd	Inactivated	(Death,	ments
	month	month	Registration	Reopened	Departure	Assisted	Country)	(No Contact)	Withdrawal)	(due to
007	40,858	152,861	114,387	1,303	605	-	-	753	2,329	retro-
308	152,861	223,584	81,764	1,210	7,405	673	12	3,660	501 a	active data
009	223,584	161,001	35,436	2,052	10,167	607	6	87,135	2,156	entry)
010	161,001	136,354	23,108	3,902	6,858	175	1,350	40,634	2,824	184
011										
January	136,354	137,859	2,103	376	700	26	158	63	180	153
February	137,859	139,153	1,850	280	364	36	156	83	717	520
March	139,153	140,633	1,833	346	270	16	229	96	528	440
April	140,633	141,157	1,324	192	259	34	248	64	346	(41
May	141,157	127,097	1,609	260	297	57	320	14,821	273	(161
June	127,097	127,401	1,033	278	452	93	333	79	382	332
July	127,401	127,047	776	215	290	141	328	51	327	(208
August	127,047	112,331	776	197	501	134	305	14,707	313	271
September	112,331	112,809	1,244	437	191	260	397	25	178	(152
October	112,809		,							
November										
December										
Sub Total			12,548	2,581	3,324	797	2,474	29,989	3,244	1,154

Individuals			Age	0-4	5-11	12-17	18-59	60+
Female	58,305	51.7%	Female	4,893	9,021	7,734	32,077	4,580
Male	54,504	48.3%	Male	5,188	9,501	8,145	26,968	4,702
Total	112,809		Total	10,081	18,522	15,879	59,045	9,282
				8.9%	16.4%	14.1%	52.3%	8.2%

34,731	
12,744	36.7%
4,768	13.7%
	12,744

Avg. case size 3.3

Avg. case size excluding single person cases 4.2

Governorate of Origin		
	F 022	4 50/
Anbar	5,022	4.5%
Babylon	1,078	1.0%
Baghdad	74,559	66.8%
Diyala	2,911	2.6%
Kerbala	1,374	1.2%
Najaf	1,132	1.0%
Salah al-Din	1,992	1.8%
Wassit	518	0.5%
Ninewa	12,910	11.6%
Tameem	1,055	0.9%
Dahuk	168	0.2%
Erbil	97	0.1%
Sulaymaniyah	84	0.1%
Basrah	6,118	5.5%
Missan	379	0.3%
Muthanna	336	0.3%
Qadissiya	481	0.4%
Thi-Qar	1,390	1.2%
n/a	1,205	
0/ -6 -1	a contrata	

0	OT	tne	totai	piace	OT	origin	with	address	specified	

Ethnic Origin		
Arab	98,108	87.0%
Armenian	789	0.7%
Assyrian	3,435	3.0%
Chaldean	6,725	6.0%
Kurd	2,009	1.8%
Turkmen	439	0.4%
Others, n/a	1,304	1.2%

Year of Arrival		
Pre-2006	20,325	18.0%
2006	30,320	26.9%
2007	20,850	18.5%
2008	9,268	8.2%
2009	11,225	10.0%
2010	13,692	12.1%
2011	7,129	6.3%

Religious Backg	iround
-----------------	--------

Christianity	12,889	11.4%
Islam (Shiah)	20,074	17.8%
Islam (Sunni)	71,002	62.9%
Islam (unspecified)	4,121	3.7%
Sabean/Mandean	3,995	3.5%
Yezidis	509	0.5%
Others, n/a	219	0.2%

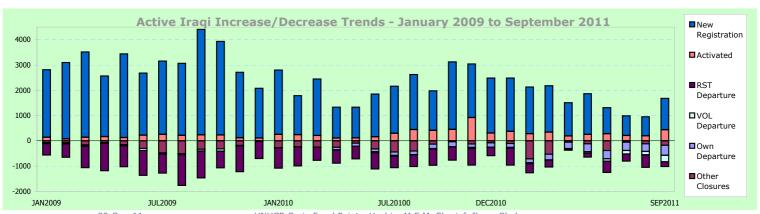
Specific Needs	% of the total a	ctive Iraqis
Critical medical condition	25,655	22.7%
Persons with disabilities	3,593	3.2%
Woman at risk	7,354	6.5%
Single parent	649	0.6%
Child or adolescent at risk	3,877	3.4%
Unaccompanied or separated child	351	0.3%
Family unity	1,954	1.7%
Older person at risk	3,354	3.0%
Special legal and protection needs	6,621	5.9%
Survivor of torture	11,600	10.3%
A series alteres and a series are a series and a series and a series and a series and a series a	-161	

An individual can have more than one specific need 43,596 Individuals with Specific Needs: 38.6%

Refugees	111,871
Asylum Seekers	654

Others	284

Non-Iraqi Dependents



30-Sep-11

UNHCR Syria Focal Point: Hashim M.E.M. Sharief, Ihsan Shaban

UNHCR Turkey

Statistical Report on Total Registered with UNHCR

30-Sep-11 **20,589**

Total Active Refugees, Asylum Seekers and Others



	All Registered	Refugees	Asylum Seekers	Total Refugees & Asylum Seekers	Others
Iraqis	7,625	6,383	1,240	7,623	2
Non-Iraqis	12,964	6,753	6,179	12,932	32
Totals	20,589	13,136	7,419	20,555	34

Summary in 2011

Country of Origin and Status of Active Caseload

Country of Origin	Total	% of Total	Refugees	Asylum Seekers	Total Refugees & Asylum Seekers	Others	;
Iraq	7,625	37.0%	6,383	1,240	7,623	2	-
Iran	4,720	22.9%	2,830	1,871	4,701	19	-
Afghanistan	4,548	22.1%	2,312	2,227	4,539	9	•
Somalia	1,575	7.6%	1,066	509	1,575	-	•
Kyrgyzstan	317	1.5%	-	317	317	-	•
Syria	284	1.4%	36	248	284	-	-
Uzbekistan	220	1.1%	47	173	220	-	•
Sudan	213	1.0%	151	62	213	-	•
Palestine	138	0.7%	86	52	138	-	*Fled Iraq
Unknown	114	0.6%	-	114	114	-	
Eritrea	82	0.4%	55	27	82	-	-
Others	754	3.7%	170	580	750	4	-
Total	20,589	100.0%	13,136	7,419	20,555	34	-

Dependents of Iraqis from Other Countries

Syria	6
Afghanistan	2
Iran	2
Lebanon	2
Palestine	2
Jordan	1
Morocco	1
Somalia	1
Total	17

Note: Others are from countries apart from the top ten.

Registration in 2011				
	New R	egistration	Rea	ctivation/ Reopened
	Month	Cumulative	Month	Cumulative
Iraqis	450	4,063	8	70
Non-Iraqis	905	5,246	22	644
Total	1,355	9,309	30	714

Resettlement in 2011					
	s	Submissions			
	Month	Cumulative	Month	Cumulative	
Iraqis	272	2,620	412	1,372	
Non-Iraqis	263	1,961	210	1,515	
Total	535	4,581	622	2,887	

^{*}Some non-Iraqis are dependents of Iraqis so are resettled with Iraqi cases.

Inactivation & Other Decreases in 2011							
	Inactivation (r	no contact)	Othe	er Closures			
	Month	Cumulative	Month	Cumulative			
Iraqis	-	4	35	185			
Non-Iraqis	5	111	112	1,870			
Total	5	115	147	2,055			

Repatriation & Other Departures in 2011							
	Voluntary Re	Own	Departure				
	Month	Cumulative	Month	Cumulative			
Iraqis	-	-	58	349			
Non-Iraqis	-	-	5	146			
Total	-	-	63	495			

UNHCR Turkey 30-Sep-11 **7,625**

Statistical Report on UNHCR Registered Iraqis

3.7

Registered Iragi Population Trends

Registered II	aqı ropulat	ion rrenus								lelugee Agency
			Increases		Decreases					
	Beginning of year/	End of year/	New	Departition and /	Desettlement	Voluntary	Own Departure	Tunakiyakad	Other Closures	Adjust-
	month	month	New Registration	Reactivated/ Reopened	Resettlement Departure	Repatriation Assisted	(Return/3rd Country)	Inactivated (No Contact)	(Death, Withdrawal)	ments
2007	2,625	4,660	3,486	138	980	Assisted -	445	8	156	(due to
2008	4,660	8,274	6,900	74	2,414	_	438	3	505	retro- active data
2009	8,274	6,805	3,763	73	4,183	7	526	23	566	entry)
2010	6,805	5,876	3,657	92	3,564	-	741	38	314	
2011			·							
January	5,876	6,223	526	12	116	=	44	1	19	(11)
February	6,223	6,374	416	12	224	-	33	-	11	(9)
March	6,374	6,591	436	8	123	-	73	-	22	(9)
April	6,591	6,838	364	4	54		49		16	(2)
May	6,838	6,842	360	12	291		38		33	(6)
June	6,842	7,080	412	7	123		30		17	(11)
July	7,080	7,418	516	1	183	-	13	-	19	36
August	7,418	7,696	583	6	258	-	11	3	13	(26)
September	7,696	7,625	450	8	412	-	58	-	35	(24)
October	7,625									
November										
December										
Sub Total			4,063	70	1,784	-	349	4	185	(62)

Demography, place of origin and specific protection/assistance needs of the Currently Active Iraqis

Individuals			Age	0-4	5-11	12-17	18-59	60+
Female	3,224	42.3%	Female	347	485	334	1,885	173
Male	4,401	<i>57.7</i> %	Male	380	577	423	2,826	195
Total	7,625		Total	727	1,062	757	4,711	368
				9.5%	13.9%	9.9%	61.8%	4.8%
Cases								
Cases	3,653		Avg. case size	2.1		Avg. case	e size excludir	ng single person
Female-Headed	790	21.6%						

Ethnic Origin

1,597 43.7% Single male **Governorate of Origin**

dovernorate or origin		
Anbar	19	0.3%
Babylon	22	0.3%
Baghdad	4,023	<i>58.3</i> %
Diyala	65	0.9%
Kerbala	42	0.6%
Najaf	15	0.2%
Salah al-Din	45	0.7%
Wassit	7	0.1%
Ninewa	1,466	21.2%
Tameem	924	13.4%
Dahuk	41	0.6%
Erbil	23	0.3%
Sulaymaniyah	64	0.9%
Basrah	101	1.5%
Missan	12	0.2%
Muthanna	10	0.1%
Qadissiya	7	0.1%
Thi-Qar	20	0.3%
n/a	719	
% of the total place of origin	with add	race enacif

Ethnic Origin		
Arab	2,924	38.3%
Armenian	182	2.4%
Assyrian	974	12.8%
Chaldean	2,135	28.0%
Kurd	454	6.0%
Turkmen	867	11.4%
Others, n/a	89	1.2%

Year of Arrival		
Pre-2006	392	5.1%
2006	239	3.1%
2007	426	5.6%
2008	337	4.4%
2009	388	5.1%
2010	2,316	30.4%
2011	3,527	46.3%

70 UI	the total	place of	origin	VVILII	auuress	specified	

Refugees	6,383	Others	2
Asylum Seekers	1,240		

Religious Background		
Christianity	3,388	44.4%
Islam (Shiah)	879	11.5%
Islam (Sunni)	2,367	31.0%
Islam (unspecified)	849	11.1%
Sabean/Mandean	31	0.4%
Yezidis	20	0.3%

Others, n/a

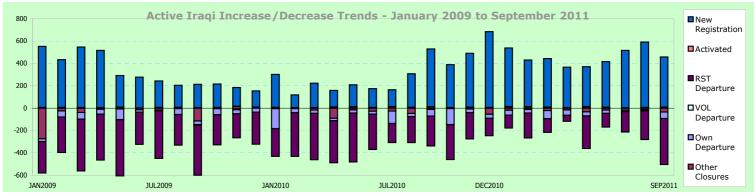
Specific Needs	% of the total	active Iraqi
Critical medical condition	265	3.5%
Persons with disabilities	126	1.7%
Woman at risk	87	1.1%
Single parent	16	0.2%
Child or adolescent at risk	1	0.0%
Unaccompanied or separated child	23	0.3%
Family unity	4	0.1%
Older person at risk	84	1.1%
Special legal and protection needs	56	0.7%
Survivor of torture	9	0.1%
An individual can have more than one specifi	ic need	_

91

1.2%

Individuals with Specific Needs: **632** 8.3%

Non-Iraqi Dependents



30-Sep-11

UNHCR Turkey Focal Point: Ziryan Kamal

UNHCR GCC

Statistical Report on Total Registered with UNHCR

30-Sep-11 3,413

Total Active Refugees, Asylum Seekers and Others



	All Registered	Refugees	Asylum Seekers	Total Refugees & Asylum Seekers	Others
Iraqis	2,043	961	1,081	2,042	1
Non-Iraqis	1,370	742	607	1,349	21
Totals	3,413	1,703	1,688	3,391	22

Summary in 2011

Country of Origin and Status of Active Caseload

Total	3,413	100.0%	1,703	1,688	3,391	22	-
							•
Others	146	4.3%	48	78	126	20	-
China	18	0.5%	14	4	18	-	_
Liberia	27	0.8%	27	-	27	-	-
Palestine	53	1.6%	34	19	53	-	*Fled Iraq
Sudan	90	2.6%	51	39	90	-	
Syria	109	3.2%	76	33	109	-	-
Afghanistan	126	3.7%	1	125	126	-	
Iran	176	5.2%	47	129	176	-	-
Somalia	244	7.1%	67	176	243	1	-
Eritrea	381	11.2%	377	4	381	-	_
Iraq	2,043	59.9%	961	1,081	2,042	1	
Country of Origin	Total	% of Total	Refugees	Asylum Seekers	Total Refugees & Asylum Seekers	Others	

Dependents of Iraqis from Other Countries

Kuwait 17 Jordan 10 Syria 8 Bahrain 5 Iran 5 Lebanon 3 Sri Lanka 2 Stateless 2 Philippines 2 Russia 1 Others 3 Total 57		
Syria 8 Bahrain 5 Iran 5 Lebanon 3 Sri Lanka 2 Stateless 2 Philippines 2 Russia 1 Others 3	Kuwait	17
Bahrain 5 Iran 5 Lebanon 3 Sri Lanka 2 Stateless 2 Philippines 2 Russia 1 Others 3	Jordan	10
Iran 5 Lebanon 3 Sri Lanka 2 Stateless 2 Philippines 2 Russia 1 Others 3	Syria	8
Lebanon 3 Sri Lanka 2 Stateless 2 Philippines 2 Russia 1 Others 3	Bahrain	5
Sri Lanka 2 Stateless 2 Philippines 2 Russia 1 Others 3	Iran	5
Stateless 2 Philippines 2 Russia 1 Others 3	Lebanon	3
Philippines 2 Russia 1 Others 3	Sri Lanka	2
Russia 1 Others 3	Stateless	2
Others 3	Philippines	2
	Russia	1
Total 57	Others	3
	Total	57

Note: Others are from countries apart from the top ten.

	Registration in 2011			
	New R	New Registration		ctivation/ Reopened
	Month	Cumulative	Month	Cumulative
Iraqis	13	402	-	12
Non-Iraqis	5	114	-	8
Total	18	516	-	20

Inactivation & Other Decreases in 2011				
Inactivation (no contact)			Othe	er Closures
	Month	Cumulative	Month	Cumulative
Iraqis	-	1	6	20
Non-Iraqis	-	7	-	21
Total	-	8	6	41

	Resettlement in 2011				
-	Sı	Submissions		Departures	
	Month	Cumulative	Month	Cumulative	
Iraqis	16	130	1	57	
Non-Iraqis	-	34	5	25	
Total	16	164	6	82	

*Some non-Iraqis are dependents of Iraqis so are resettled with Iraqi cases.

Repa	triation &	Other Depa	artures	in 2011
	Voluntary Re	patriation Assisted	Own	Departure
	Month	Cumulative	Month	Cumulative
Iraqis	-	-	-	15
Non-Iraqis	-	-	-	2
Total	-	-	-	17

UNHCR GCC

Statistical Report on UNHCR Registered Iraqis

30-Sep-11 2,043

Registered I	raqi Populati	ion Trends	Bahrain: 307	, Kuwait: 933	3, Oman: 112,	, Qatar: 96, U	AE: 513, Sau	di Arabia: 82		The UN Refugee Agency
			Increases		Decreases					
	Danimaina						Own		Other	
	Beginning	- 1 6 /				Voluntary	Departure		Closures	Adjust-
	of year/	End of year/	New	Reactivated/		Repatriation	(Return/3rd	Inactivated	(Death,	ments
	month	month	Registration	Reopened	Departure	Assisted	Country)	(No Contact)	Withdrawal)	(due to
2007	192	597	455	-	-	-	-	-	20	retro-
2008	597	899	382	1	25	-	1	2	43	0.00.00
2009	899	1,116	378	42	39	-	67	-	96	- //
2010	1,116	1,694	744	24	163	-	17	-	22	12
2011										
January	1,694	1,772	84	-	-	-	-	1	-	-
February	1,772	1,790	37	6	12	-	6	-	-	-
March	1,790	1,810	56	-	9	=	6	=	1	
April	1,810	1,864	91	-	2	-	-	-	-	
May	1,864	1,892	35	-	7	-	1	-	-	
June	1,892	2,001	55	6	5	-	-	-	10	-
July	2,001	2,016	29	-	20	-	2	-	2	_
August	2,016	2,024	2	-	1	=	-	=	1	1
September	2,024	2,043	13	-	1	=	-	=	6	1
October	2,043	,								
November	,									
December										
Sub Total			402	12	57	-	15	1	20	2

Demography, place of origin and specific protection/assistance needs of the Currently Active Iraqis

Individuals			Age	0-4
Female	984	48.2%	Female	98
Male	1,059	51.8%	Male	78
Total	2,043		Total	176
				0.607

Age	0-4	5-11	12-17	18-59	60+
Female	98	134	92	595	65
Male	78	149	99	666	67
Total	176	283	191	1,261	132
	8.6%	13.9%	9.3%	61.7%	6.5%

Cases		
Cases	718	
Female-Headed	126	17.5%
Single male	216	30.1%

Governorate of Origin		
Anbar	6	0.6%
Babylon	8	0.7%
Baghdad	669	62.0%
Diyala	4	0.4%
Kerbala	9	0.8%
Najaf	10	0.9%
Salah al-Din	6	0.6%
Wassit	8	0.7%
Ninewa	10	0.9%
Tameem	-	0.0%
Dahuk	-	0.0%
Erbil	-	0.0%
Sulaymaniyah	-	0.0%
Basrah	327	30.3%
Missan	1	0.1%
Muthanna	-	0.0%
Qadissiya	-	0.0%
Thi-Qar	21	1.9%
n/a	964	
% of the total place of origin	with addr	ess specified

Ethnic Origin		
Arab	1,820	89.1%
Armenian	9	0.4%
Assyrian	3	0.1%
Chaldean	4	0.2%
Kurd	42	2.1%
Turkmen	2	0.1%
Others, n/a	163	8.0%

Avg. case size 2.9

Year of Arrival		
Pre-2006	949	46.5%
2006	467	22.9%
2007	302	14.8%
2008	185	9.1%
2009	73	3.6%
2010	51	2.5%
2011	16	0.8%

68	3.3%
341	16.7%
825	40.4%
689	33.7%
2	0.1%
-	0.0%
118	5.8%
	341 825 689 2

Avg. case size excluding single person cases 4.1

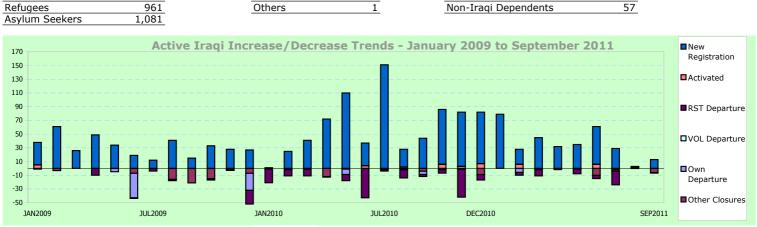
Specific Needs % of th	e total a	ctive Irac
Critical medical condition	32	1.6%
Persons with disabilities	12	0.6%
Woman at risk	2	0.1%
Single parent		0.0%
Child or adolescent at risk	2	0.1%
Unaccompanied or separated child		0.0%
Family unity		0.0%
Older person at risk		0.0%
Special legal and protection needs	46	2.3%
Survivor of torture	3	0.1%
An individual can have more than one specific need		

90 4.4%

Others	1

Non-Iraqi Dependents	57

Individuals with Specific Needs:



30-Sep-11

UNHCR GCC