The UN Refugee Agency

SOMALILAND

Summary

PRMN is a UNHCR-led trend analysis project that aims to monitor movements of displaced populations into and within Somalia. On behalf of UNHCR, NRC and 37 local partners in the field in Somalia (South Central regions, Puntland and Somaliland) are collecting data through interviews with refugee and IDP returnees, and with IDPs and host communities conducted at strategic locations along travel routes. Reports are verified and published by UNHCR to broaden insight into movement trends for analytical and programmatic purposes.

In Sool, 4,699 people were displaced into Laas Canood from Qoriiley settlement in Laas Caanood (3,310), Ceerigaabo (1,000), Xudun (350), Taleex (11), Bossaso (8), Gaalkacyo (8), Doolow (7) and Garoowe (5).

In Woqooyi Galbeed, population movement from within and outside Somalia was recorded with a total of 417 people arriving from Mudug (64), Banadir (44), Bari (37), Hiraan (32), Djibouti (27), Nugaal (27), Shabelle Hoose (25), Togdheer (24), Saudi Arabia (24), Galgaduud (20), Shabelle Dhexe (14), Ethiopia (13), Sool (5), Awdal (5) and the remaining moving from other parts of Woqooyi Galbeed.

In Awdal, 50 people arrived from Yemen, 11 from Galgaduud and 8 from Saudi Arabia.

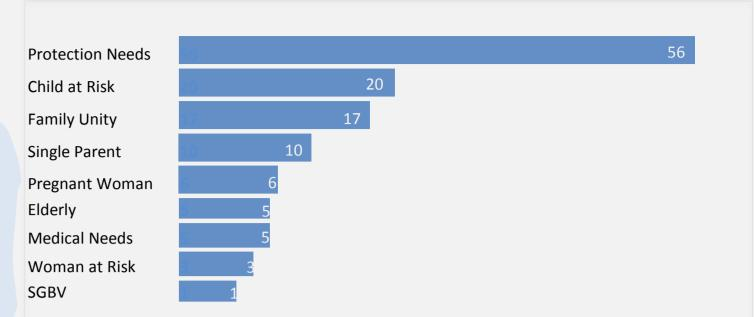
Insecurity experienced in Qoriiley caused displacement of the largest number of people in this region, causing moevent of 3,300 people into Karin Dabayl settlement. The main reasons for displacement in this region remains insecurity, which resulted in displacement of 3,300 people, other reasons included drought (1,395), lack of livelihood (305), military offensive (57), cross-border movement (46), forced return (21), those who could not afford to stay in the previous location (18), clan conflict (10), improved security/political situation in location of return (7) and improved access to employment in Somalia (5)

The main affected age group is between 18-59 years with 56 vulnurable individuals in need of protection.

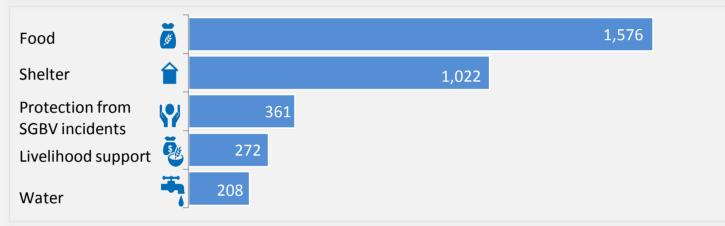
Number of people displaced during October upon: Arrival Departure 5,193 Gulf of Aden Awdal Sanaag Woqooyi 1 Togdheer Sool Ethiopia

Indian Ocean

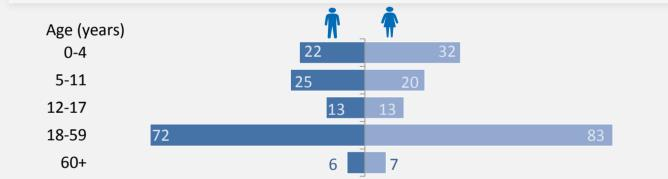
Family vulnurabilities [Households]



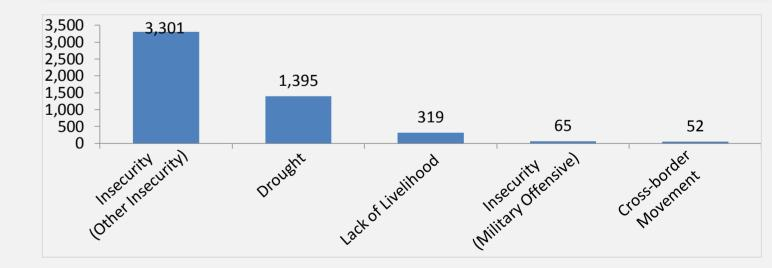
Urgent needs [Individuals]



Displacement demography [Individuals]



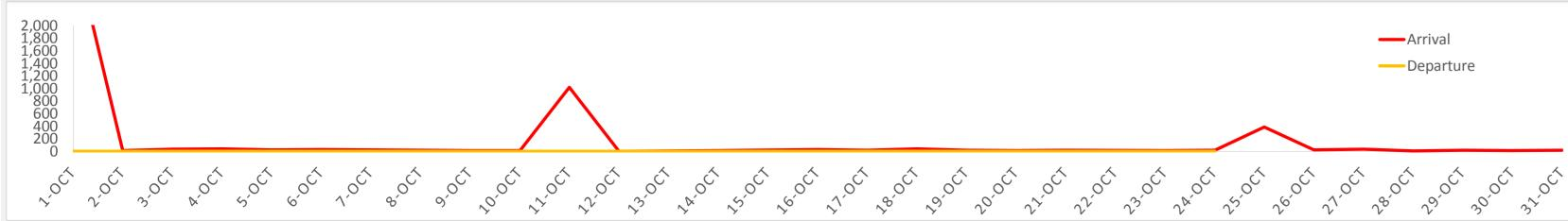
Main reasons for displacement [Individuals]



Displacements recorded by region

| Regions | District | Arrival | Departure | Compare with Sep |
|-----------------|--------------|---------|-----------|------------------|
| Awdal | Borama | 77 | 0 | |
| Sool | Laas Caanood | 4,699 | 0 | |
| Woqooyi Galbeed | Berbera | 55 | 0 | A |
| Woqooyi Galbeed | Hargeysa | 362 | 0 | <u> </u> |

Daily displacement trends | October 2015



Kenya

Monthly displacement trends | 2015

