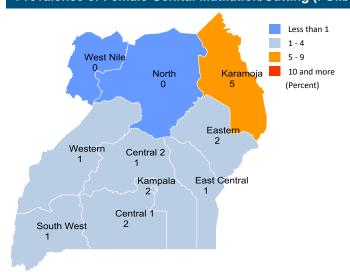
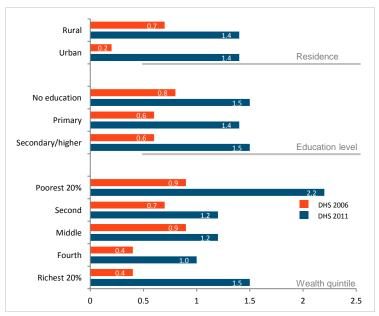
#### FEMALE GENITAL MUTILATION/CUTTING COUNTRY PROFILE

# Prevalence of Female Genital Mutilation/Cutting (FGM/C) among Women Aged 15-49

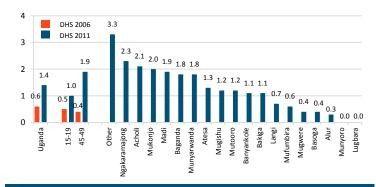


**Inequalities**: Human rights violations affect women and girls differently. Girls who are the poorest are at the greatest risk of FGM/C.



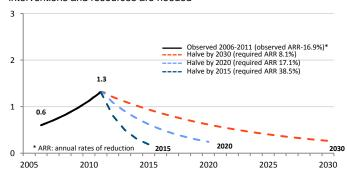
**Levels:** currently, **1%** of women aged 15-49 in Uganda have undergone some form of FGM/C

Trends: FGM/C is less common among girls 15-19 than women 45-49

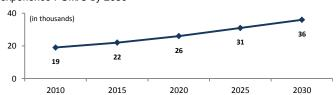


### **Projections**

To meet the target of reducing the FGM/C rate by half, more intensive interventions and resources are needed

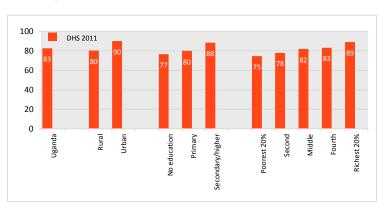


If present trends continue, 36,000 girls born between 2010-2015 will experience FGM/C by 2030



## **Opposition to FGM/C**

About 83 percent of women believe FGM/C should be discontinued



## **Key Indicators**

Population size, female age 15-49 (in thousands), 2010	7,392	World Population Prospects 2012
Prevalence of FGM/C among women 15-49 (%)	1	DHS 2011
Prevalence of FGM/C among girls 15-19 (%)	1	DHS 2011
Ethnic group with the highest prevalence in the country (%)	3	DHS 2011
Existence of national policies and laws banning FGM/C; Year passed	Yes; 2009	FGM/C programme data

Source: DHS 2011 unless indicated | Prepared by Population and Development Branch, Technical Division, UNFPA

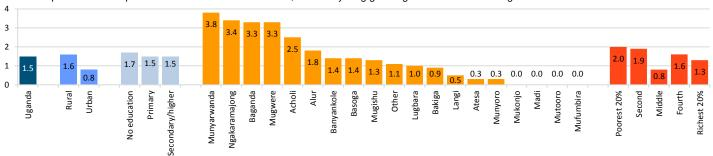


#### FEMALE GENITAL MUTILATION/CUTTING COUNTRY PROFILE

# FGM/C among Young Girls

2% of daughters aged 0-14 in Uganda have undergone some form of FGM/C, prevalence among girls of the Munyarwanda ethnic group is the highest - nearly 4%

Indicator captures a certain point in time and not an eternal truth, as these young girls might be cut at a later stage in their lives



Age at FGM/C

Type of FGM/C and Performers of FGM/C

Data not available

Data not available

Data not available

### Monitoring the UNFPA-UNICEF Joint Programme on FGM/C

Community leaders and stakeholders committed to FGM/C abandonment **Religious leaders** that make public declarations delinking FGM/C from religion

Cumulative number of villages declaring the abandonment of FGM/C

Health facilities integrating FGM/C prevention in their antenatal and postnatal care

Data not available

Data not available

Data not available

Data not available