

per sub-sector

(as of June 2020)

2 km





Key figures

Implementing Partner breakdown

14 International partners

National partners

Activity Status

16,541

Total Activity

39

6

14,304

Ongoing activities

Planned activities (with secured funding)

Completed activities

2,192

Cancelled

25

2

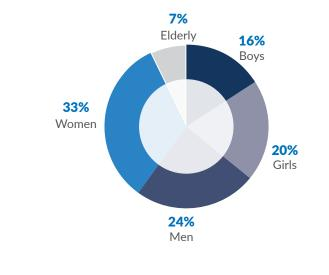
UN

of Distinct activities # of Implementing partners 31 24 22 19 16 9

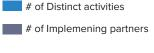
Protection

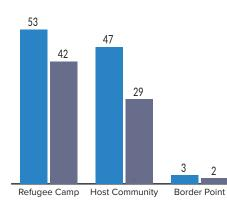
Child Protection GBV

Age of beneficiaries

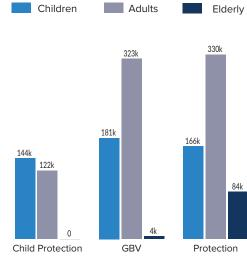


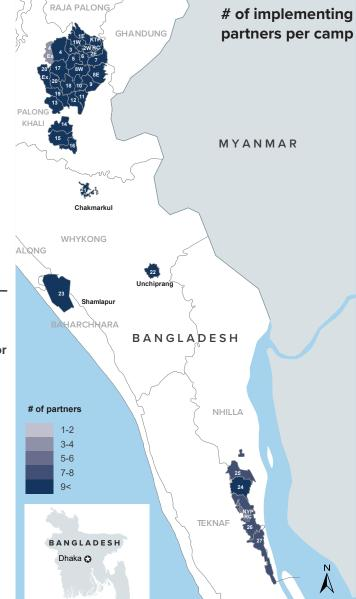
of distinct activities and # of distinct activities and partners partners per site





Breakdown of beneficiaries per sub-sector





The boundaries and names shown and the designations used on this map do not imply official endorsement or acceptance by the United Nations.

Information in this report is based on protection partner 5W reporting as of May 2020 Creation date: 13 July 2020

Sources: Protection Partners