

## **KEY POINTS**

- The final draft of the NFI Sector Strategy for 2018 was finalized in January in close collaboration with sector partners. In 2018, the sector continues to focus on the provision of life-saving and life-sustaining humanitarian assistance to the most vulnerable with emphasis to areas experiencing severe condition. Out of the total 4.7 million people in need of NFI support, the sector collectively targets 3.2 million people in 2018. By the end of 2017, the sector has 56 active partners who continue to distribute NFI assistance.
- In January, sector partners planned to provide support to hard-to-reach communities in Dar Kabira, Talbishe, Tlul Elhomor, and besieged community in Duma targeting around 196,000 persons. The list of available NFI supplies was forward to SARC for consolidation. The actual implementation of inter-agency convoy still depends on the overall security status of the mentioned communities.
  - The sector organized a two-day Reporting Orientation / IM Strategy Review Workshop on the 28th - 29th of January 2018 in Damascus City. The sector organized this workshop to orient NFI Sector partners on all reporting requirements in 2018. It also served as a venue to review and update the IM Strategy Plan for the hub. A total of 20 participants representing 9 partner organizations attended the workshop. At the end of the activity, they were familiarized with the new reporting indicators, which are based on the 2018 Humanitarian Response Plan Results Framework. They also understood the interrelatedness of the reporting system to the overall sector strategic objectives. Above all, they learned the use of the new 4W (Who-does What-When-Where) new template, which is the main reference tool for partners to report their activities.

### **NUMBERS IN BRIEF**

**TOTAL NFI DISTRIBUTED** 



374,488

TOTAL AS OF JANUARY 2018

92K

282K

CORE NF

SUPPLEMENTARY NEI

#### **BENEFICIARIES ADEQUATELY SERVED**

CORE NFI

HRP INDICATOR
1.1. NO. OF PEOPLE
WHOSE NEEDS IN
RELATION TO
CORE AND ESSENTIAL NFIS ARE MET

34,878

1.8M

SERVED

HRP TARGET

34,878 ACCOUNTS FOR BENEFICIARIES WHOSE NEEDS WERE ADEQUATELY MET FOR RECEIVING MORE THAN 4 CORE NFI (2% OF THE TOTAL TARGET OF 1.8 MILLION PEOPLE IN NEED OF NFI INSIDE SYRIA).



HRP INDICATOR
1.2. NO. OF PEOPLE
WHOSE NEEDS
ARE MET FOR
SEASONAL ASSISTANCE

245,865

1.9M

SERVED

HRP TARGET

ESTIMATE NUMBER OF PEOPLE WHO RECEIVED MORE THAN 1 SEASONAL OR SUPPLEMENTARY ITEM IN SEPTEMBER 2018 (13% OF THE TOTAL TARGET OF 1.9 MILLION PEOPLE IN 2018).

#### **OVERALL REACHED BENEFICIARIES**



419,822

TOTAL BENEFICIARIES AS OF JANUARY 2018 WHO RECEIVED AT LEAST ONE / PART OF NFI

# **NFI MONTHLY**

January 2018, Issue No. 1

## NFI Sector Syria Hub

## GAPS AND CHALLENGES

- The lengthy approval process is affecting the timely delivery of winterization items.
- High turnover in camps in north east Syria is posing a challenge to the ongoing winterization activities.
- Presence of unexploded ordnance in rural Aleppo limits access among sector partners;
- Based on NFI Post Distribution Monitoring, a limited number of NFIs, poor NFI quality including distribution of damaged items (i.e. broken solar lamps, or wet mattresses), and unorganized distribution are the top distribution issues that confronted beneficiaries. Other distribution challenges reported include unequal distribution, delayed distribution of seasonal items, far distribution point, and non-adherence to minimum standards of distribution point.
- Widespread insecurity, challenging physical access and rigorous bureaucratic procedures and approval limit provision of adequate and regular humanitarian assistance especially to those who live in besieged and hard-to-reach areas;
- Logistical constraints especially during inter-agency convoy such as road blockage, presence of checkpoints, presence of threats, and proximity to active front lines (i.e. Ar Raqqa) continue to hamper rapid distribution,;
- Lack of actual data on distribution recipients prevent the sector to better measure the actual reached and served beneficiaries;
- Lack of income-generating activities to provide the necessary financial means continues to hamper access to basic household items among the most vulnerable population in need;
- Diminishing active participation among sector members affects coordination and the overall sectorial reach;
- Inexact coordination structure impacts the level of efficiency in coordinating sectorial response for interagency convoys.
- Lack of reliable consolidated information for interagency convoy reach affects the sector's ability to determine the extent and impact of its convoy contribution;
- Insufficient number of detailed and comprehensive assessment makes it difficult for the sector to shift its response priorities from distribution of basic essential NFI items to provision of supplementary items.
- Opportunities for systematic field-based data collection remain very limited due to access or authorization restrictions, resulting in incomplete needs analysis in some areas.

CRISIS BACKGROUND: The crisis in Syrian Arab Republic that started in March 2011 has transformed into a complex emergency that has displaced around 6.1 million people in various parts of the country. As per the 2018 Humanitarian Needs Overview, around 13.1 million people are in need of humanitarian assistance of which around 4.2 million people are in need of shelter support and other multi-sectorial assistance as they continue to struggle in an unsafe and uncertain environment. Due to the protracted nature of the hostilities, many of both displaced and host communities become more vulnerable and their ability to cope and find safe and durable shelter solutions have been greatly affected. The humanitarian community has been challenged to both provide emergency and life-saving shelter solutions while building back community cohesion and resilience through provision of adequate shelter assistance.



**PARTNER IN FOCUS** 

People of Mercy (POM) is a local non-government organization that started its work in Syria in 2017 particularly in Damascus and Rural Damascus governorates.

To empower Syrians and protect their rights to live with dignity are the main mission objectives of POM. They accomplish this through awareness raising on social issues affecting Syrians and through distribution of targeted response especially to the most vulnerable members of the society. Among their support include the provision of food, psychological support, rental assistance, reproductive health and nutrition-related services, and vocational training. For nonfood items assistance, POM has been distributing vouchers and hygiene package. All of POM's interventions are in close coordination with Caritas Austria, Caritas Germany, and ICMC.

Apart from emergency assistance, POM has started to work on some development programs as long-term solutions to displaced population who comprised the majority of POM's beneficiaries.

To date, POM has around 100 employees who are working in the main office and the field including a group of volunteers who had been active in the field in Syria even before the crisis of 2011.

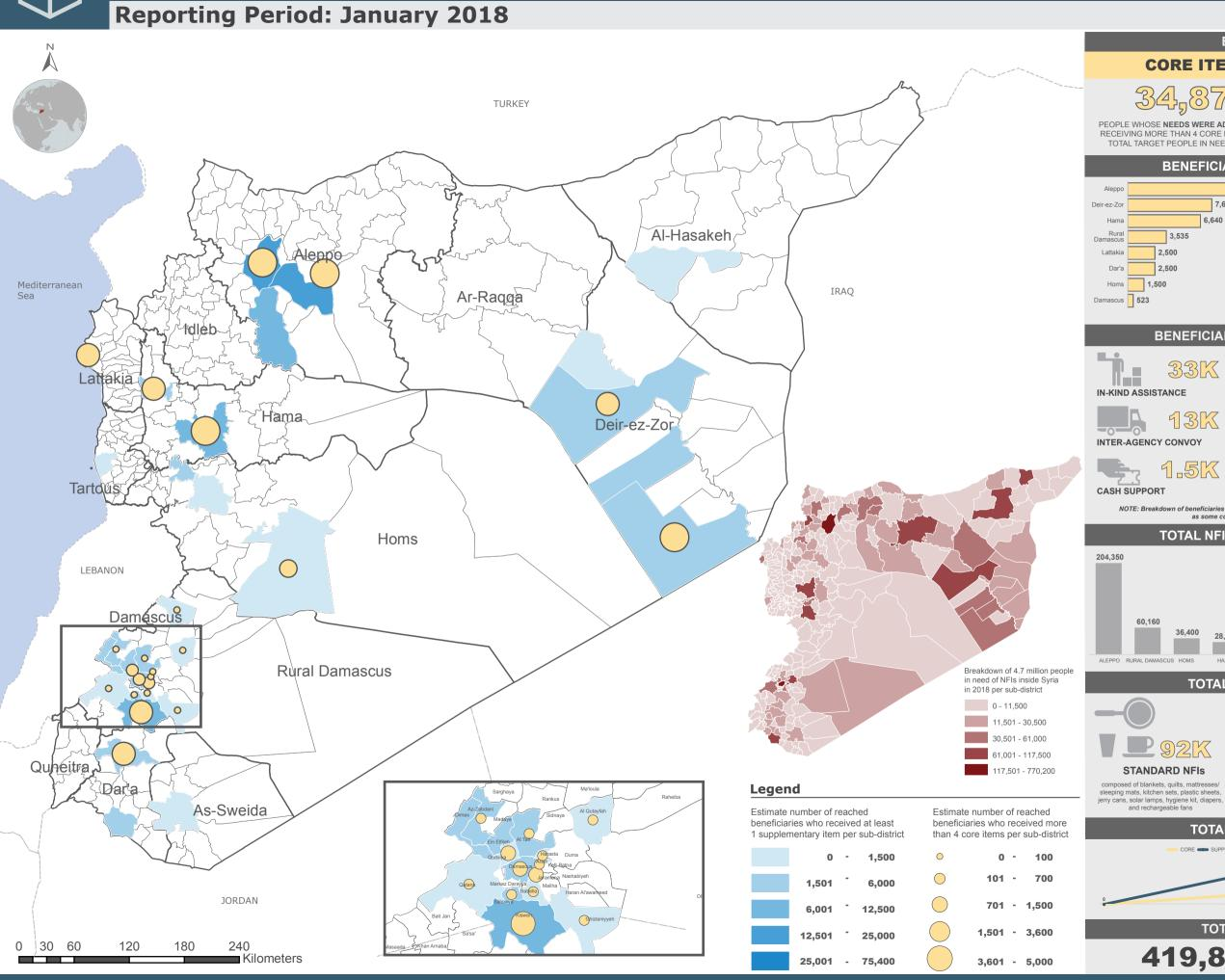
#### **NFI Sector Coordination Team**

Joel Andersson, Senior NFI Sector Coordinator (anderssj@unhcr.org) Zina Alkhiami, NFI Sector Field Associate (alkhiami@unhcr.org) Muhammad Shahzad, IM Officer (shahzadm@unhcr.org) Corazon C. Lagamayo, IM Officer (lagamayo@unhcr.org) Maha Shaban, IM Associate (shabanm@unhcr.org) Ashraf Zedane, IM Associate - Aleppo (zedane@unhcr.org)



# **SYRIA: NFI RESPONSE**





#### **BENEFICIARIES ASSISTED**

#### **CORE ITEMS**

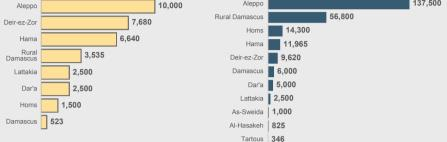
**SUPPLEMENTARY ITEMS** 

245,865

PEOPLE WHOSE **NEEDS WERE ADEQUATELY MET** FOR RECEIVING MORE THAN 4 CORE NFI (2% OF THE 1.8M TOTAL TARGET PEOPLE IN NEED OF NFI IN SYRIA)

RY ITEM (13% OF THE 1.9M TOTAL TARGET PEOPLE IN NEED OF SUPPLEMENTARY NFI IN SYRIA)

## **BENEFICIARIES ASSISTED PER GOVERNORATE**



#### BENEFICIARIES ASSISTED BY TYPE OF SUPPORT



INSIDE SYRIA WHO RECEIVED IN-KIND ASSISTANCE FROM REGULAR

INTER-AGENCY CONVOY

ESTIMATE NUMBER OF PERSONS FROM HARD-TO-REACH AND BESEIGED AREAS WHO RECEIVED INTER-AGENCY CONVOY

INTER-AGENCY CONVOY

CASH SUPPORT

ESTIMATE NUMBER OF PERSONS WHO RECEIVED CASH ASSISTANCE FROM UNRWA



NOTE: Breakdown of beneficiaries per type of support does not necessarily sum up to the reported num as some communities may have received more than one type of assistance.

#### TOTAL NFI DISTRIBUTED PER GOVERNORATE



#### TOTAL NFI DISTRIBUTED PER TYPE



STANDARD NFIs

223K **WINTERIZATION NFIs** 


**SUPPLEMENTARY NFIs** 

underwear, baby clothing set, children hats and socks

nets, new-born baby kits, sanitary napkin, studen hygiene kit, summer clothes, and sleeping bag

59K

#### **TOTAL NFI DISTRIBUTION PER MONTH**



#### **TOTAL BENEFICIARIES REACHED**

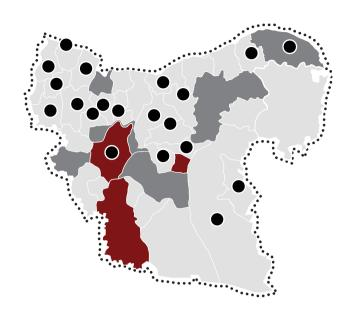
RECEIVED AT LEAST ONE / PART OF NON-FOOD ITEM AS OF JANUARY 2018



# **SYRIA: INTER-AGENCY CONVOY**



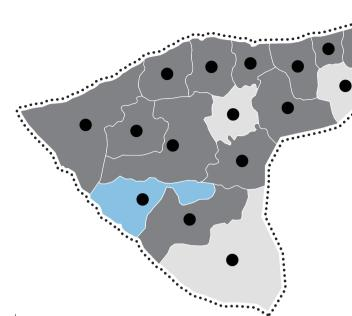
# **Reporting Period: January 2018**



- TOTAL NUMBER OF INTER-AGENCY
- TOTAL COMMUNITIES COVERED OF WHICH 3 (100%) ARE IN HTR AREAS

TOTAL PEOPLE REACHED OF WHICH 95,000 (100%) ARE FROM HTR AREAS

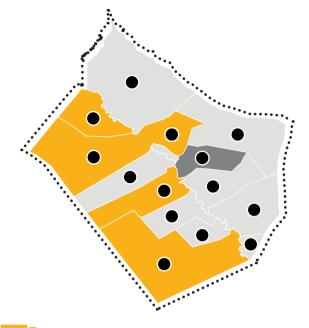
TOTAL NO. OF NFIs DISTRIBUTED IN INTER-AGENCY CONVOYS





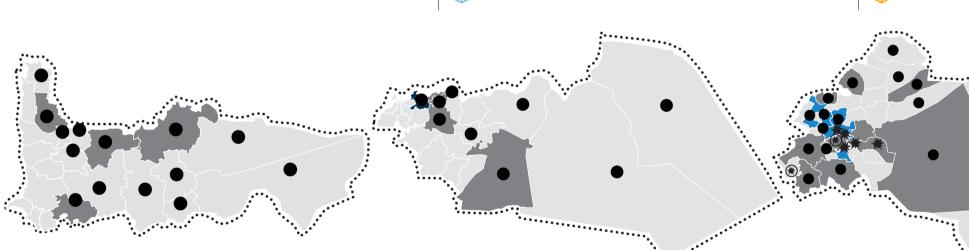
- TOTAL NUMBER OF INTER-AGENCY CONVOYS CONDUCTED
- TOTAL COMMUNITIES COVERED OF WHICH 1 (100%) ARE IN HTR AREAS
- TOTAL PEOPLE REACHED OF WHICH 825 (100%) ARE FROM HTR AREAS

TOTAL NO. OF NFIs DISTRIBUTED 365a70





- TOTAL NUMBER OF INTER-AGENCY CONVOYS CONDUCTED
- TOTAL COMMUNITIES COVERED OF WHICH 4 (100%) ARE IN HTR AREAS
- TOTAL PEOPLE REACHED OF WHICH 11,950 (100%) ARE FROM HTR AREAS
- TOTAL NO. OF NFIs DISTRIBUTED







TOTAL COMMUNITIES COVERED OF WHICH 0 (0%) ARE IN HTR AREAS

TOTAL PEOPLE REACHED OF WHICH 0 (0%) ARE FROM HTR AREAS

TOTAL NO. OF NFIs DISTRIBUTED



TOTAL NUMBER OF INTER-AGENCY CONVOYS CONDUCTED

TOTAL COMMUNITIES COVERED OF WHICH 1 (100%) ARE IN HTR AREAS

17,500 TOTAL PEOPLE REACHED OF WHICH 17,500 (100%) ARE FROM HTR AREAS

8,000 TOTAL NO. OF NFIS DISTRIBUTED IN INTER-AGENCY CONVOYS



TOTAL COMMUNITIES COVERED OF WHICH 9 (82%) ARE IN HTR AREAS AND 2 (18%) ARE FROM BESIEGED AREAS

TOTAL NUMBER OF INTER-AGENCY CONVOYS CONDUCTED

WHICH 41,926 (99.9%) ARE FROM HTR AREAS AND 27 (0.01%) ARE FROM BESIEGED AREAS

TOTAL NO. OF NFIs DISTRIBUTED

**LEGEND** 

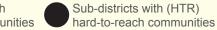


convoys (IACs)



No. of beneticiari reached by IACs No. of beneficiaries (persons)

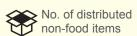






Sub-districts with besieged and HTR communities

**DAMASCUS** 



Areas covered by

#### **SUMMARY**



TOTAL NUMBER OF INTER-AGENCY **CONVOYS** 



TOTAL COMMUNITIES COVERED OF WHICH 2 (10%) ARE IN BESIEGED AREAS & 18 (90%) FROM HTR AREAS



167,228

TOTAL PEOPLE REACHED OF WHICH 27 (0.1%) FROM BESIEGED AREAS AND 167,201 (99.9%) FROM HTR AREAS



159,359

TOTAL NO. OF NFIs DISTRIBUTED / **VOUCHER IN INTER-AGENCY CONVOYS** 

NAME OF BESIEGED AND HTR COMMUNITIES COVERED BY INTER-AGENCY CONVOY (2018)

GOVERNORATE	TOTAL HTR AND BESIEGED COMMUNITIES	REACHED HTR AND BESIEGED COMMUNITIES
ALEPPO	<ul><li>588</li></ul>	• 1
AL-HASAKEH	• 30	• 1
DEIR EZZOR	• 136	• 1
HAMA	• 12	• 0
HOMS	• 42	• 1
RURAL DAMASCUS	● 61 <b>※</b> 26	● 9 <b>※</b> 2
DAMASCUS	● 1 <b>※</b> 2	● 0 <b>※</b> 0

#### FOOTNOTE/S:

A. The beneficiaries of convoy were calculated based on status of communities as per OCHA's list HTR and besieged communities since Jan. B. Not all of the highlighted communities on the map are HTR and besieged as of this report. The highlights only illustrate the status of the communities since January 2017.

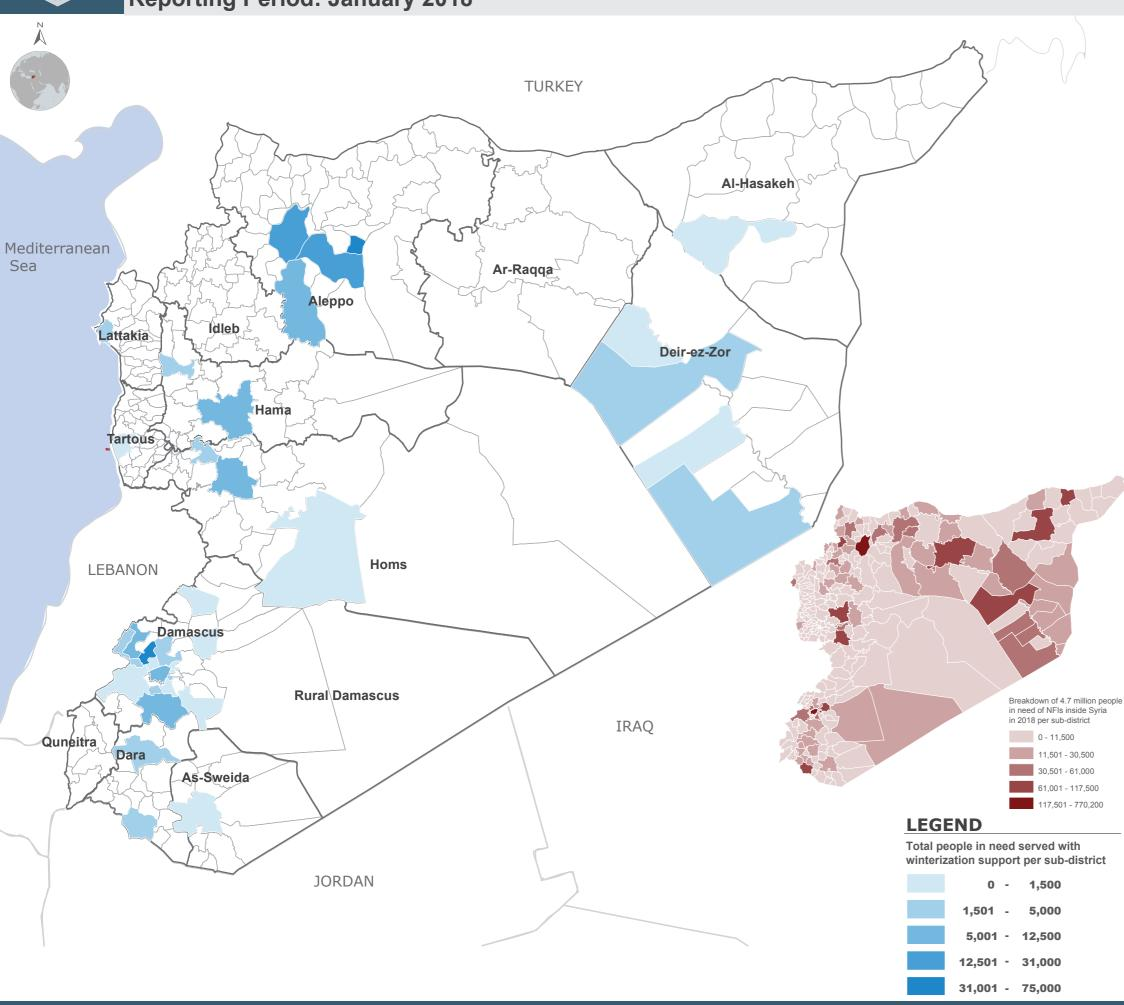
- C. The information presented here only shows DRC, GOPA, ICMC, IOM, MSJM, UNHCR and UNICEF reports.
- D. One convoy is counted as one completed trip in each day.



# SYRIA: NFI WINTERIZATION SUPPORT



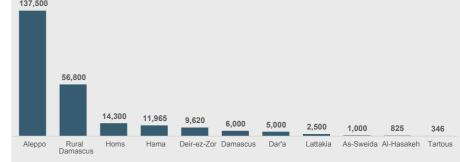
**Reporting Period: January 2018** 



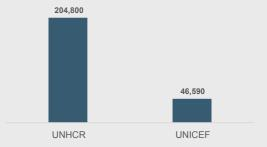
### **SUMMARY**



#### BREAKDOWN OF BENEFICIARIES PER GOVERNORATE



#### BREAKDOWN OF BENEFICIARIES PER AGENCY



NOTE: Breakdown of beneficiaries per agency does not necessarily sum up to the reported total number of winterization beneficiaries as there could be some duplication of served beneficiaries per agency.

#### QUANTITY OF WINTER ITEMS PER TYPE

223,732

ESTIMATE NUMBER OF WINTER ITEMS DISTRIBUTED



**ESTIMATE QUANTITY** OF WINTER CLOTHING KITS\*

35,225



ESTIMATE QUANTITY OF PLASTIC SHEET \ WATER PROOF FLOORING

19,878



ESTIMATE QUANTITY OF OTHER ITEMS

168,629

\*NOTE: Content of winterization kit per agency varies.

IOM (cotton underwear long sleeve with long pants, wool gloves, wool hats, wool scarves, wool socks) UNHCR (sweater, underwear, baby clothing set, high thermal blanket, plastic sheet, sleeping bag, jackets) UNICEF (children winter clothes)