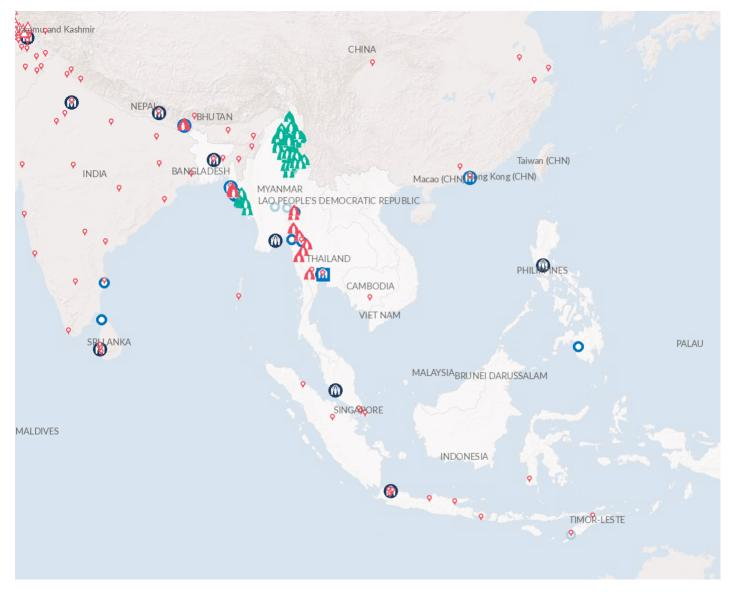


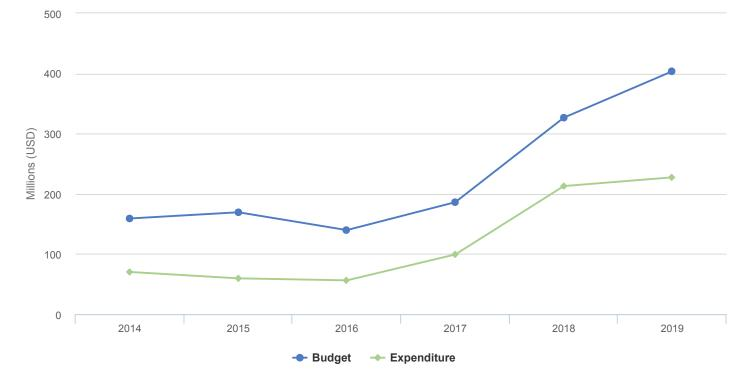
7/7/2020

## Subregion: South East Asia

| Bangladesh | Brunei Darussalam | Cambodia | Indonesia |Lao People's Democratic Republic | Malaysia | Mongolia | Myanmar | Philippines | Singapore | Thailand | Timor-Leste | Viet Nam |

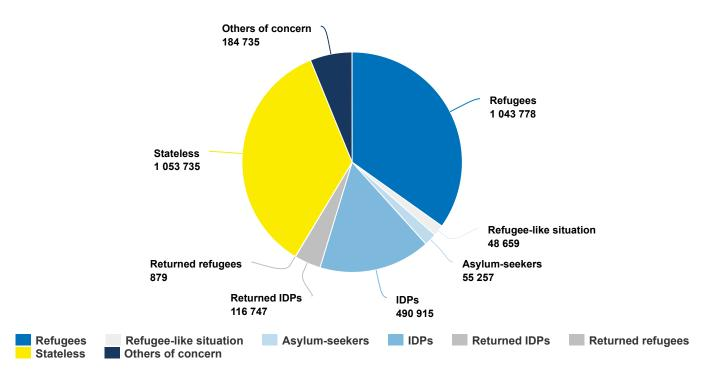


The boundaries and names shown and the designations used on this map do not imply official endorsement or acceptance by the United Nations.



# Budgets and Expenditure in Subregion South East Asia

People of Concern - 2019



### **Response in 2019**

Durable solutions remained an elusive goal in the region. Protracted conflicts prevented sustainable return, while the gap between resettlement spaces and identified needs continued to grow.

Refugees and asylum-seekers from Myanmar remained the largest population of concern at the end of 2019, with some 1.1 million people across the sub-region (855,000 in Bangladesh, 154,000 in Malaysia and 93,000 in Thailand). Moreover, some 600,000 stateless persons and 300,000 IDPs — many of whom were also stateless — were of concern to UNHCR in Myanmar. The vast majority of these refugees and stateless persons were Rohingya (with the exception of those in Thailand), whose right to freedom of movement, as well as access to livelihoods and education, remained limited in 2019. UNHCR and the Government of Bangladesh completed the registration of all Rohingya refugees in Bangladesh in 2019, issuing them individual documentation and establishing a tool to help exercise their right to return to Myanmar. In Myanmar, UNHCR continued to advocate for the rights and status of Rohingya who remained in Rakhine State, while working with UNDP to conduct needs assessments and implement quick impact projects to improve conditions in the northern townships of the state. UNHCR also facilitated the voluntary return of nearly 900 Karen and Karenni refugees from Thailand to Myanmar, while working with the respective governments to enable a dignified, sustainable and comprehensive end to the decades-long encampment of the remaining 93,200 refugees in Thailand.

In the absence of durable solutions, UNHCR focused its engagement with countries in South-East Asia on comprehensive protection and resilience, such as expanded legal pathways and enhanced access to education and livelihoods. Notable progress was made on alternatives to the detention of children in Thailand, with the release of children and their mothers from the main immigration detention centre by the end of 2019. The Malaysian Government was finalizing plans to grant refugees the right to work in certain sectors; and in Indonesia, refugee children began to enrol in public schools.

In addition to Malaysia's research into statelessness and the status of individual documentation in the eastern part of the country, the ASEAN Commission on the Promotion and Protection of the Rights of Women and Children (ACWC) developed a research report examining the legal and policy framework on identity and nationality for women and children in ASEAN Member States, with UNHCR's support. In collaboration with the Regional Support Office for the Bali Process and Thailand's Ministry of Interior, a Bali Process Civil Registration Assessment Toolkit was piloted in Thailand, prior to roll out in Bali Process Member States. Halfway into the #IBelong campaign, almost 60,000 formerly stateless individuals in Thailand had either acquired nationality or had their nationality confirmed through reformed nationality and civil registration laws and policies.

## **Operations in South East Asia in 2019**

#### The Philippines

Natural disasters and low intensity conflicts continued to cause recurrent or protracted internal displacement with nearly 702,000 people newly displaced in Mindanao during 2019. While some 49% had returned home by the end of the year, UNHCR remained concerned about their safety and ability to access basic services. The Philippines was host to a small refugee population of some 700 in 2019, along with some 330 asylum-seekers, while there were approximately 130,000 Sama Bajau people and nearly 400 people of Indonesian descent at risk of statelessness.

UNHCR co-led the protection cluster in support of the Government's response to internal displacement and supported capacity-building toward full government leadership. UNHCR also provided limited financial assistance and continued advocacy for education and employment opportunities. UNHCR supported the implementation of the 1954 Convention and the national action plan to end statelessness, helping nearly 8,400 people of Indonesian descent and around 400 Sama Bajaus to obtain crucial documentation.

As co-lead of the protection working group, UNHCR continued capacity-building activities in newly created Bangsamoro Autonomous Region in Muslim Mindanao (BARMM), including in emergency preparedness and response to internal displacement. Protection, humanitarian assistance and protection monitoring activities were sustained, and the resolution of housing, land, and property issues was also advanced. Quick impact projects allowed vulnerable communities to meet their urgent needs and, in coordination with the local government, a solutions-oriented IDP profiling exercise was conducted in BARMM.

#### Viet Nam

Viet Nam had made considerable progress since 2002 in addressing nationality and documentation issues, notably through naturalization, birth registration and determination of nationality for children, as well as issuing of permanent residence permits for eligible migrants. In 2019, Viet Nam developed a strategic plan to address statelessness and started preparations to accede to one or both statelessness conventions.

# 2019 Voluntary Contributions to South East Asia | USD

| Earmarking / Donor                        | Pillar 1<br>Refugee<br>programme | Pillar 2<br>Stateless<br>programme | Pillar 4<br>IDP<br>projects | All<br>pillars | Total      |
|---|----------------------------------|------------------------------------|-----------------------------|----------------|------------|
| South East Asia overall                   |                                  |                                    |                             |                |            |
| Private donors in Germany                 | 0                                | 0                                  | 0                           | 454,545        | 454,545    |
| United States of America                  | 0                                | 0                                  | 0                           | 7,300,000      | 7,300,000  |
| South East Asia overall subtotal          | 0                                | 0                                  | 0                           | 7,754,545      | 7,754,545  |
| Bangladesh                                |                                  |                                    |                             |                |            |
| Australia                                 | 0                                | 0                                  | 0                           | 10,989,011     | 10,989,011 |
| Austria                                   | 557,414                          | 0                                  | 0                           | 0              | 557,414    |
| Canada                                    | 2,813,750                        | 0                                  | 0                           | 0              | 2,813,750  |
| Central Emergency Response Fund<br>(CERF) | 890,875                          | 0                                  | 0                           | 0              | 890,875    |
| Denmark                                   | 0                                | 0                                  | 0                           | 5,155,398      | 5,155,398  |
| Education Cannot Wait                     | 1,639,226                        | 0                                  | 0                           | 0              | 1,639,226  |
| Estonia                                   | 55,006                           | 0                                  | 0                           | 0              | 55,006     |
| European Union                            | 4,654,783                        | 0                                  | 0                           | 0              | 4,654,783  |
| Finland                                   | 1,112,347                        | 0                                  | 0                           | 0              | 1,112,347  |
| France                                    | 568,182                          | 0                                  | 0                           | 0              | 568,182    |
| Germany                                   | 3,355,705                        | 0                                  | 0                           | 0              | 3,355,705  |
| Ireland                                   | 1,122,334                        | 0                                  | 0                           | 0              | 1,122,334  |
| Japan                                     | 5,667,211                        | 0                                  | 0                           | 0              | 5,667,211  |
| Lithuania                                 | 55,556                           | 0                                  | 0                           | 0              | 55,556     |
| Netherlands                               | 2,352,941                        | 0                                  | 0                           | 0              | 2,352,941  |
| Norway                                    | 804,968                          | 0                                  | 0                           | 0              | 804,968    |
| Private donors in Australia               | 87,105                           | 0                                  | 0                           | 271,179        | 358,284    |
| Private donors in China                   | 183,064                          | 0                                  | 0                           | 99,955         | 283,020    |
| Private donors in Denmark                 | 1,221                            | 0                                  | 0                           | 0              | 1,221      |
| Private donors in Egypt                   | 19,961                           | 0                                  | 0                           | 258            | 20,219     |
| Private donors in France                  | 16,392                           | 0                                  | 0                           | 0              | 16,392     |
| Private donors in Germany                 | 363,846                          | 0                                  | 0                           | 0              | 363,846    |
| Private donors in India                   | 2,048                            | 0                                  | 0                           | 0              | 2,048      |

| Earmarking / Donor   | Pillar 1<br>Refugee<br>programme | Pillar 2<br>Stateless<br>programme | Pillar 4<br>IDP<br>projects | All<br>pillars | Total       |
|--|----------------------------------|------------------------------------|-----------------------------|----------------|-------------|
| Private donors in Italy  | 6,400                            | 0                                  | 0                           | 0              | 6,400       |
| Private donors in Japan  | 90,381                           | 0                                  | 0                           | 0              | 90,381      |
| Private donors in Kenya  | 31                               | 0                                  | 0                           | 0              | 31          |
| Private donors in Kuwait   | 216,820                          | 0                                  | 0                           | 6,579          | 223,399     |
| Private donors in Lebanon  | 267,525                          | 0                                  | 0                           | 0              | 267,525     |
| Private donors in Oman   | 21,814                           | 0                                  | 0                           | 0              | 21,814      |
| Private donors in Philippines  | 18,908                           | 0                                  | 0                           | 0              | 18,908      |
| Private donors in Qatar  | 3,000,000                        | 0                                  | 0                           | 22,215,000     | 25,215,000  |
| Private donors in Saudi Arabia   | 502,298                          | 0                                  | 0                           | 0              | 502,298     |
| Private donors in Singapore  | 10,026                           | 0                                  | 0                           | 0              | 10,026      |
| Private donors in South Africa   | 234                              | 0                                  | 0                           | 0              | 234         |
| Private donors in Spain  | 32,823                           | 0                                  | 0                           | 0              | 32,823      |
| Private donors in Sweden   | 17,277                           | 0                                  | 0                           | 0              | 17,277      |
| Private donors in Switzerland  | 30,313                           | 0                                  | 0                           | 0              | 30,313      |
| Private donors in Thailand   | 108,347                          | 0                                  | 0                           | 0              | 108,347     |
| Private donors in the United Arab Emirates                                 | 297,707                          | 0                                  | 0                           | 4,484          | 302,191     |
| Private donors in the United Kingdom of Great Britain and Northern Ireland | 24,777                           | 0                                  | 0                           | 0              | 24,777      |
| Private donors in the United States of<br>America                          | 2,310,588                        | 0                                  | 0                           | 0              | 2,310,588   |
| Republic of Korea  | 1,700,000                        | 0                                  | 0                           | 0              | 1,700,000   |
| Saudi Arabia   | 1,155,671                        | 0                                  | 0                           | 0              | 1,155,671   |
| Spain  | 6,132                            | 0                                  | 0                           | 0              | 6,132       |
| Sweden   | 2,563,051                        | 0                                  | 0                           | 879,991        | 3,443,042   |
| Switzerland  | 3,020,816                        | 0                                  | 0                           | 0              | 3,020,816   |
| UNOPS  | 516,206                          | 0                                  | 0                           | 0              | 516,206     |
| United Kingdom of Great Britain and Northern Ireland                       | 18,292,683                       | 0                                  | 0                           | 0              | 18,292,683  |
| United States of America   | 81,916,050                       | 0                                  | 0                           | 0              | 81,916,050  |
| Bangladesh subtotal  | 142,450,811                      | 0                                  | 0                           | 39,621,856     | 182,072,667 |

Indonesia

| Earmarking / Donor   | Pillar 1<br>Refugee<br>programme | Pillar 2<br>Stateless<br>programme | Pillar 4<br>IDP<br>projects | All<br>pillars | Total     |
|--|----------------------------------|------------------------------------|-----------------------------|----------------|-----------|
| European Union   | 17,261                           | 0                                  | 0                           | 0              | 17,261    |
| Private donors in Australia  | 0                                | 0                                  | 0                           | 14,380         | 14,380    |
| Private donors in Canada   | 0                                | 0                                  | 0                           | 527            | 527       |
| Private donors in China  | 0                                | 0                                  | 0                           | 9,495          | 9,495     |
| Private donors in France   | 0                                | 0                                  | 0                           | 5,151          | 5,151     |
| Private donors in Italy  | 0                                | 0                                  | 0                           | 1,487          | 1,487     |
| Private donors in Japan  | 0                                | 0                                  | 0                           | 1,229          | 1,229     |
| Private donors in Kuwait   | 0                                | 0                                  | 0                           | 48             | 48        |
| Private donors in Lebanon  | 0                                | 0                                  | 0                           | 275            | 275       |
| Private donors in Saudi Arabia   | 0                                | 0                                  | 0                           | 460            | 460       |
| Private donors in Singapore  | 0                                | 0                                  | 0                           | 292            | 292       |
| Private donors in Spain  | 0                                | 0                                  | 0                           | 7,162          | 7,162     |
| Private donors in Sweden   | 0                                | 0                                  | 0                           | 1,080          | 1,080     |
| Private donors in Switzerland  | 0                                | 0                                  | 0                           | 587            | 587       |
| Private donors in Thailand   | 0                                | 0                                  | 0                           | 3,437          | 3,437     |
| Private donors in the Netherlands  | 0                                | 0                                  | 0                           | 283            | 283       |
| Private donors in the Republic of Korea                                    | 0                                | 0                                  | 0                           | 22,300         | 22,300    |
| Private donors in the United Arab Emirates                                 | 0                                | 0                                  | 0                           | 6,509          | 6,509     |
| Private donors in the United Kingdom of Great Britain and Northern Ireland | 0                                | 0                                  | 0                           | 3,925          | 3,925     |
| Spain  | 35,655                           | 0                                  | 0                           | 0              | 35,655    |
| United States of America   | 1,500,000                        | 0                                  | 0                           | 1,400,000      | 2,900,000 |
| Indonesia subtotal   | 1,552,916                        | 0                                  | 0                           | 1,478,627      | 3,031,543 |
| Malaysia   |                                  |                                    |                             |                |           |
| European Union   | 19,795                           | 0                                  | 0                           | 0              | 19,795    |
| Private donors in Malaysia   | 119,451                          | 0                                  | 0                           | 0              | 119,451   |
| UNAIDS   | 50,000                           | 0                                  | 0                           | 0              | 50,000    |
| United States of America   | 2,160,500                        | 0                                  | 0                           | 1,500,000      | 3,660,500 |
| Malaysia subtotal  | 2,349,746                        | 0                                  | 0                           | 1,500,000      | 3,849,746 |

| Earmarking / Donor                        | Pillar 1<br>Refugee<br>programme | Pillar 2<br>Stateless<br>programme | Pillar 4<br>IDP<br>projects | All<br>pillars | Total      |
|---|----------------------------------|------------------------------------|-----------------------------|----------------|------------|
| Australia                                 | 0                                | 0                                  | 0                           | 713,267        | 713,267    |
| Canada                                    | 0                                | 0                                  | 0                           | 379,939        | 379,939    |
| Central Emergency Response Fund<br>(CERF) | 0                                | 40,840                             | 816,624                     | 129,134        | 986,598    |
| Denmark                                   | 0                                | 0                                  | 0                           | 2,945,942      | 2,945,942  |
| European Union                            | 0                                | 935,270                            | 565,556                     | 0              | 1,500,826  |
| France                                    | 0                                | 568,182                            | 0                           | 0              | 568,182    |
| Germany                                   | 0                                | 0                                  | 0                           | 1,114,827      | 1,114,827  |
| Italy                                     | 0                                | 1,201,923                          | 0                           | 0              | 1,201,923  |
| Japan                                     | 0                                | 5,474,453                          | 0                           | 0              | 5,474,453  |
| Switzerland                               | 0                                | 0                                  | 0                           | 502,008        | 502,008    |
| United States of America                  | 0                                | 0                                  | 0                           | 10,900,000     | 10,900,000 |
| Myanmar subtotal                          | 0                                | 8,220,668                          | 1,382,180                   | 16,685,117     | 26,287,965 |
| Philippines                               |                                  |                                    |                             |                |            |
| Germany                                   | 0                                | 21,400                             | 0                           | 0              | 21,400     |
| Private donors in Philippines             | 0                                | 0                                  | 404,807                     | 0              | 404,807    |
| United States of America                  | 0                                | 0                                  | 0                           | 800,000        | 800,000    |
| Philippines subtotal                      | 0                                | 21,400                             | 404,807                     | 800,000        | 1,226,207  |
| Thailand                                  |                                  |                                    |                             |                |            |
| Private donors in Thailand                | 4,919,641                        | 0                                  | 0                           | 0              | 4,919,641  |
| United States of America                  | 1,522,149                        | 0                                  | 0                           | 2,500,000      | 4,022,149  |
| Thailand subtotal                         | 6,441,790                        | 0                                  | 0                           | 2,500,000      | 8,941,790  |
| Thailand Regional Office                  |                                  |                                    |                             |                |            |
| Australia                                 | 0                                | 0                                  | 0                           | 83,004         | 83,004     |
| Germany                                   | 0                                | 85,600                             | 0                           | 0              | 85,600     |
| Thailand Regional Office subtotal         | 0                                | 85,600                             | 0                           | 83,004         | 168,604    |

| Total | 152,795,262 | 8,327,668 | 1,786,987 | 70,423,149 | 233,333,067 |
|-------|-------------|-----------|-----------|------------|-------------|
| Note: |             |           |           |            |             |