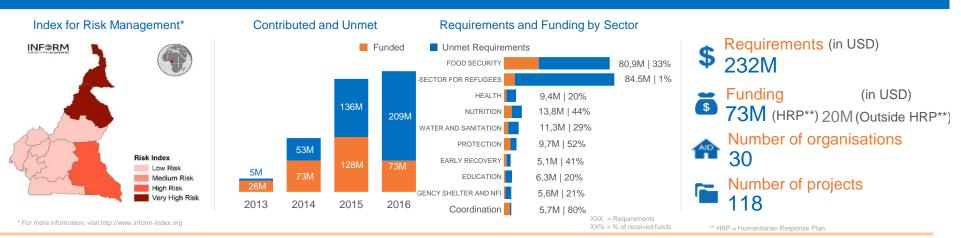
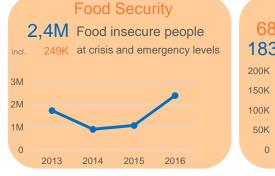
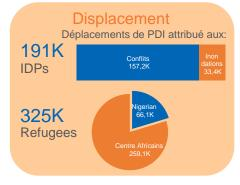
Cameroon: Humanitarian Overview as of 12-sept.-2016



T

KEY FIGURES





Nutrition 68K SAM children 183K MAM children 200K 150K 50K 0 2013 2014 2015 2016

Education

152K

Children in the country whose education has been disrupted or interrupted

40K

Children in the Extreme North out of school or forced to attend a school outside their community

KEY DRIVERS OF THE CRISIS

Recurring natural disasters such as droughts and floods combined with the volatility of markets, pushed many households and communities into chronic vulnerability.

Conflict in northern Nigeria and CAR has displaced refugees to Cameroon, and caused internal displacements. In addition, increasing insecurity in the far North of Cameroon and along the border of CAR hampers humanitarian access.

Poor coverage of sanitation and access to clean water remain the main causes of malnutrition and water-borne diseases.

HDI Ranking*	Life Expectancy*	GDP Growth Rate*
153/188	55	6,3%
U5 Child Mortality* 94,5/1,000	Fertility Rate* 4,9%	Literacy Rate* 71%
Maternal Mortality*	Pop. below the Poverty Line*	
590/100,000	39,9%	

* As of 2015 (U5 Child Mortality, Maternal Mortality, GDP Growth Rate), 2014 (HDI Ranking) 2013 (Life Expectancy), 2012 (Fertility Rate, Literacy Rate), 2007 (Pop. below the Poverty Line)