Kalobeyei Integrated **Socio-Economic Development Plan** (KISEDP)

Biannual Steering Committee Meeting 22<sup>nd</sup> October, 2019 Lodwar

# AGENDA

- Introductions and Welcome
- KISEDP Mid-Term Report
  - Progress Report
  - M&E
- Feedback from Quarterly TWG Meetings
- Resource Mobilization & financial tracking
- Concluding remarks

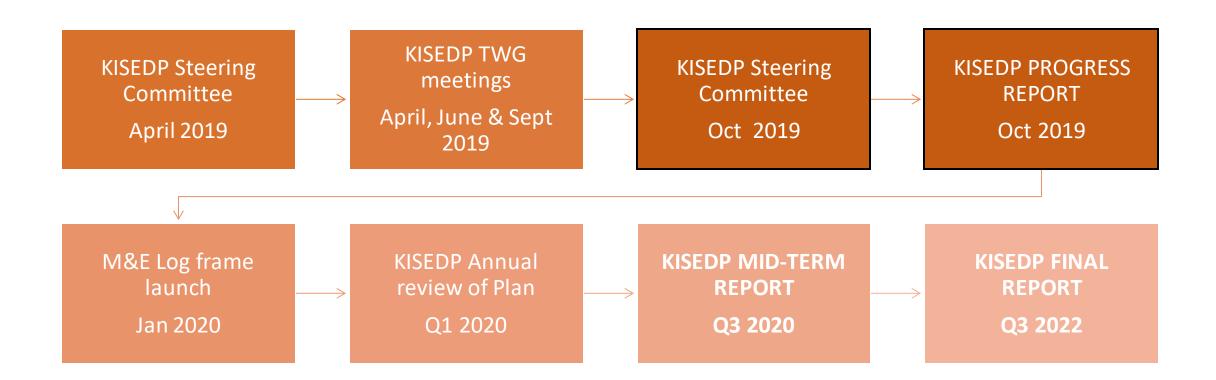




#### TOWARDS KISEDP MID-TERM REPORT PROGRESS REPORT M&E LOG FRAME

Eva Lescrauwaet Charles Ekai KISEDP secretariat

#### TIMELINE



## **ENHANCED EVIDENCE**

- Socio-economic study "Yes, in My Backyard"
- IFC Kakuma as a Marketplace study
- Socio-economic profiling
- Feasibility for water investments
- GIS database for water points
- Energy assessment
- Value chain analysis
- Livelihood database
- Evaluations



### **IMPROVED CONDUCIVE ENVIRONMENT**

- Increased public participation and inclusivity
- Strengthened private sector engagement
- Improved legislative framework
- Drafted Energy sector Plan
- Improved urbanization
- Increased access to financial services













6 CLEAN WATER AND SANITATION



SUSTAINABLE CITIES AND COMMUNITIES

#### CURRENT STATUS IN TURKANA WEST FOR INCLUSIVE SERVICE DELIVERY SYSTEMS & SOCIO-ECONOMIC DEVELOPMENT



- 49 Facilities
- 275 Qualified staff
- 416 CHS
- Universal Health Care and NHIF
- Specialized staff/equipment
- DHIS and RHIS



- 122 Facilities
- 675 Qualified staff
- 219 incentive workers
- Integrated
  - Education Policy
- Improved ratio's
- KEMIS



- 158 boreholes (26
  hybrid-solar systems)
- 5 water harvesting structures/smart irrigation systems
- 4136 additional latrines
- GIS database



- 2708 permanent shelters
- Plans for municipality
- Spatial Plan
- Two Mini-grids
- Road infrastructure

### HUMAN & FINANCIAL CAPITAL DEVELOPMENT

- Approx. 10,000 refugees and host trained in vocational skills, business and financial literacy
- Strengthened local capacities
- Cash transfers to strengthen local economy and self-reliance
- Access to higher and specialized education
- 100 percent of Kalobeyei refugees access financial services and host traders have access to Bashara loans



NO POVERTV



### **KEY PRIORITIES**

- Strengthen Government and community's capacities
- Invest in sustainable models for inclusive service delivery
- Increase investments in longer-term and innovative solutions for enabling sectors
- Strengthen land governance and management
- Strengthen regulatory and legislative frameworks
- Attract private sector investment
- Conduct a market system analysis
- Improve access to documentation and information
- Scale up of cash based interventions to further strengthen local economies and increase self-reliance
- Strengthen evidence, M&E and reporting

#### **MONITORING & EVALUATION**

2018

M&E policy revised

#### Indicator handbook

2019

County M&E unit in place

County Annual M&E report

Draft M&E Bill

KISEDP M&E log frame aligned w/ CIDP-SDGs Q1 2020

Expansion of KISEDP secretariat with a M&E Officer

KISEDP M&E financial tracking tool in place



#### FEEDBACK THEMATIC WORKING GROUP MEETINGS

**TWG** Chairs

Thematic Working Groups

- Health
- Education
- WASH
- Protection
- Agriculture, Livestock and NRM
- Spatial Planning, Infrastructure and Shelter
- Sustainable Energy Solutions
- Private sector & Entrepreneurship



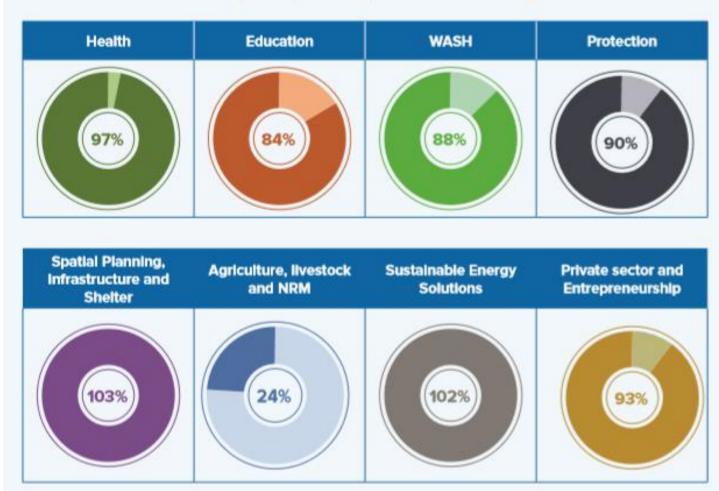
#### RESOURCE MOBILISATION & FINANCIAL TRACKING

Intro - Robert Lotelengo - CECM Finance and Economic Planning Session - Chair and co-chairs

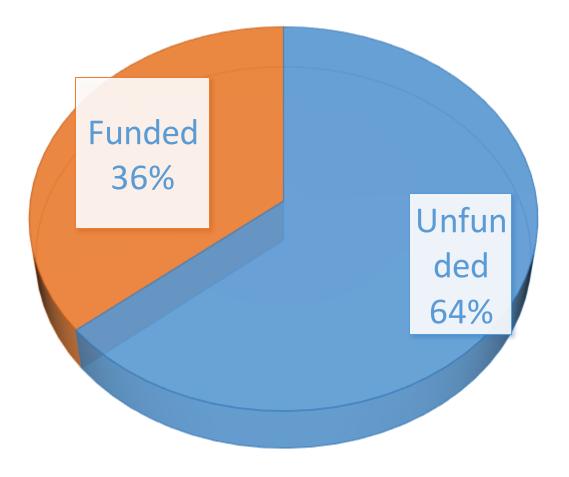
# **Financial Summary 2018**

- January December 2018
- Revised planned budget = 62.7\* million USD
- 83 percent of resources received
  - Government: 8mil USD
  - International community: 44.2 mil USD

Resources received by component (Jan – Dec 2018)



# 2019 Funding GAP



	Planned Budget (in mil USD)	Funded ( June 2019)
Health	12.4	53%
Education	16.4	46%
WASH	15.4	25%
Protection	7.7	64%
Spatial, Infra & Shelter	10.1	36%
Agriculture, Livestock, NRM	9.9	15%
Sustainable Energy Solutions	7.3	19%
Private sector & Entrepreneurship	28.3	35%