



## **WORKING FOR UNHCR**

November 2017

# TABLE OF CONTENTS

UNHCR AT A GLANCE	3
2011-2017 TRENDS	4-5
WORLDWIDE PRESENCE	6-7
GENDER AND GEOGRAPHIC DIVERSITY	8
CONTRACTUAL STATUS AND GRADE	9
RETIREMENT 2017-2027	10
STAFF DEMOGRAPHICS	11-12
LEADERSHIP	13
STAFF IN D&E DUTY STATIONS	14
AFFILIATE WORKFORCE	15



Cover photo: South Sudanese refugee carries her five-year-old son as she waits to board a truck heading for the recently established Imvepi settlement, at the Imvepi Reception Centre, Arua District, Northern Region, Uganda. © UNHCR/David Azia

All data at 30 June 2017, unless otherwise specified.

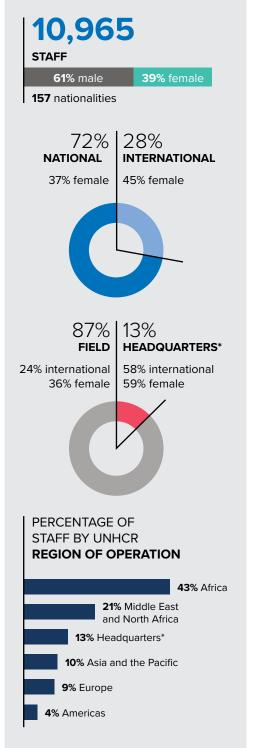
### UNHCR AT A GLANCE

130

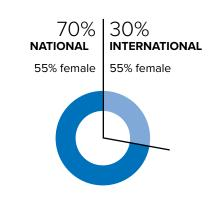
473

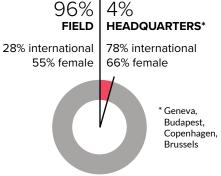
UNHCR has a total workforce of some 15,000 individuals, comprising UNHCR staff and affiliate personnel. Affiliate personnel include contractors under arrangements with the United Nations Office for Project Services (UNOPS), United Nations Volunteers (UNVs), individual consultants or contractors, deployees, interns and other persons with contracts under UNHCR's affiliate workforce arrangements. In this leaflet, pages 3 and 15 include statistics on affiliate personnel, which are presented at 31 December 2016 and are based on the information available, as data on affiliate personnel is not yet systematically managed through UNHCR's corporate Enterprise Resource Planning system. All other data refers to UNHCR staff only.

Of note, women representation among affiliate personnel is much higher than among staff, with 55% and 39% women respectively.











### 2011-2017\* TRENDS

+40%

### SINCE 2011, UNHCR STAFF HAS INCREASED BY 40%

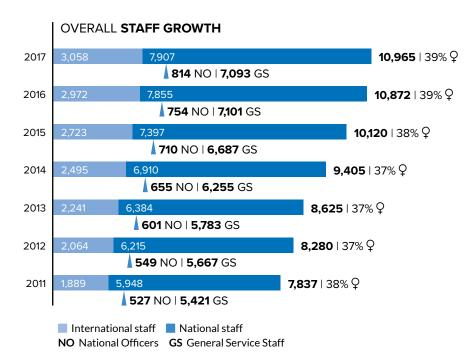
to respond to multiple emergencies across the globe. This corresponds to a 62% growth for international staff and 33% growth for national staff.

+62%

growth for international staff

+ 33%

growth for national staff



### 385

DURING THE SAME PERIOD, THERE WERE 385 CONVERSIONS OF NATIONAL STAFF TO THE INTERNATIONAL PROFESSIONAL CATEGORY

representing more than a third of staff appointed on fixed-term appointments (FTA) between 2011 and June 2017. 62% of those converted were men.

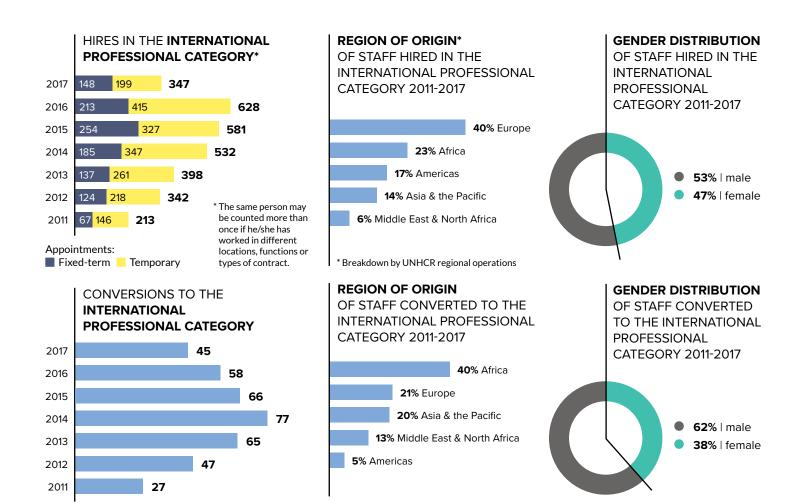
#### **FEMALE REPRESENTATION**

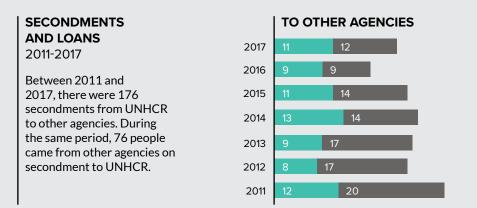
AMONG INTERNATIONAL STAFF BY GRADE

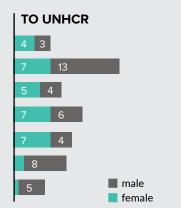
< 30%</p>
30-49%
50-74%
75-100%

grade	2011	2012	2013	2014	2015	2016	2017
D2	30%	<b>√</b> 26%	<b>→ 26%</b>	<b>↑ 48%</b>	<b>↑ 52%</b>	<b>48%</b>	<b>44%</b>
D1	44%	<b>49%</b>	<b>44%</b>	<b>4</b> 38%	<b>41</b> %	<b>47%</b>	<b>→ 47%</b>
P5	31%	<b>4</b> 36%	<b>4</b> 33%	<b>40%</b>	<b>45%</b>	<b>44%</b>	<b>46%</b>
P4	29%	<b>↑31%</b>	<b>⇒ 31%</b>	<b>↑</b> 36%	<b>40%</b>	<b>43%</b>	<b>↑</b> 44%
Р3	24%	<b>1</b> 25%	<b>1</b> 29%	<b>→ 29%</b>	<b>4</b> 33%	<b>1</b> 38%	<b>40%</b>
P2	17%	<b>1</b> 22%	↑ 30%	1 40%	<b>1</b> 44%	<b>53%</b>	<b>52%</b>
P1	80%	→ 80%	<b>460%</b>	<b>100%</b>	<b>40%</b>	÷40%	<b>↑ 60%</b>
JPO	92%	<b>4</b> 78%	<b>→</b> 77%	√ 69%	√ 64%	<b>1</b> 75%	<b>√</b> 72%
FS5	28%	<b>↑</b> 34%	<b>55%</b>	<b>4</b> 69%	<b>55%</b>	<b>41%</b>	÷41%
FS4	0%	<b>100%</b>	÷ 100%	→ 100%	→ 100%	<b>↓</b> 0%	→ 0%

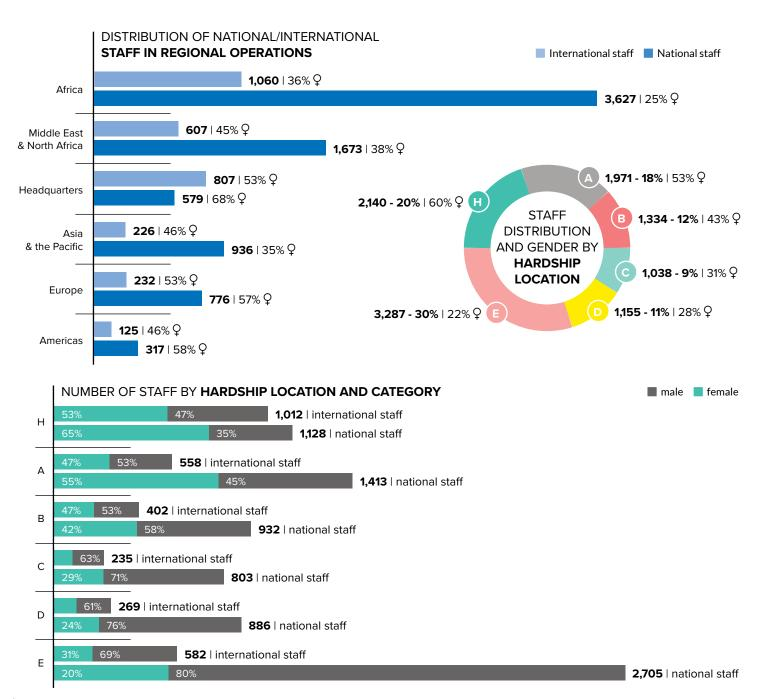
<sup>\* 2017</sup> data up to 30 June.

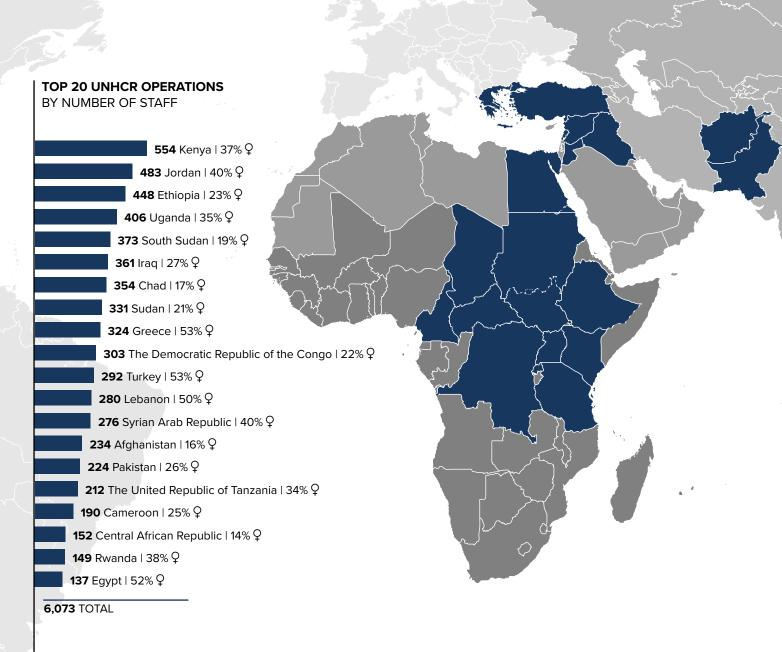






### **WORLDWIDE PRESENCE**

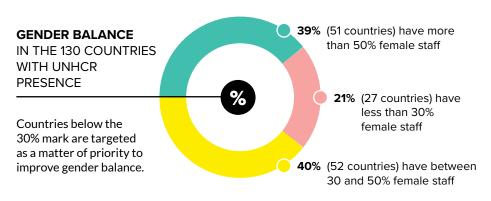




**55%** of all UNHCR staff are working in these 20 operations, which are also among the largest from a financial and supply perspective. 32% of staff among these 20 operations are assigned in locations considered as dangerous (i.e. in receipt of danger pay).

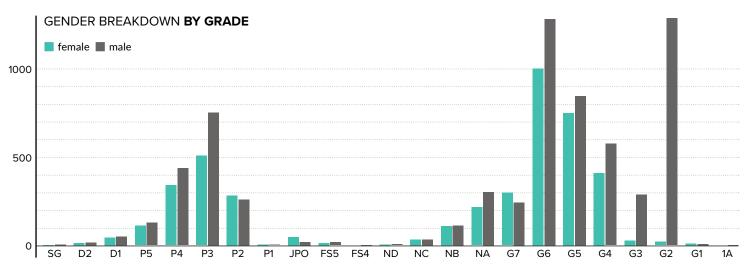
Note: The boundaries and names shown and the designations used on this map do not imply official endorsement or acceptance by the United Nations.

## GENDER AND GEOGRAPHIC DIVERSITY

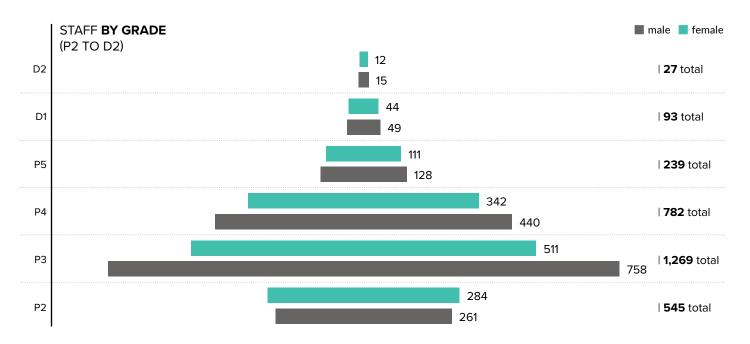


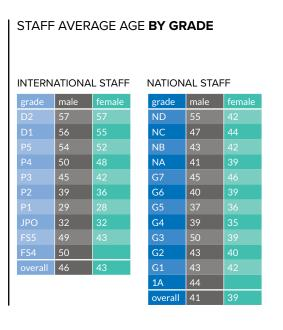
The majority of UNHCR's international staff come from Europe, followed by Africa, Asia and the Pacific, the Americas, then the Middle East and North Africa. There are more women than men coming from the Americas and Europe. Overall, UNHCR is close to gender parity for international staff but further away for national staff. This situation is partly due to the high number of male drivers, who represent 20% of all national staff in UNHCR.

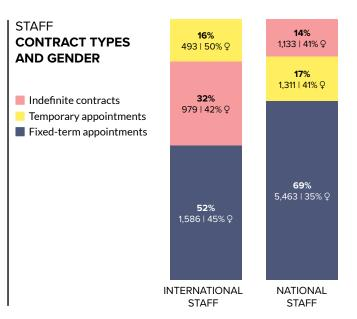




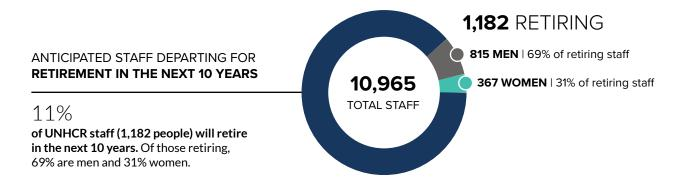
# CONTRACTUAL STATUS AND GRADES







## **RETIREMENT** 2017-2027\*



#### ANTICIPATED RETIREMENT OF UNHCR LEADERSHIP IN THE NEXT 10 YEARS (P5 TO D2)

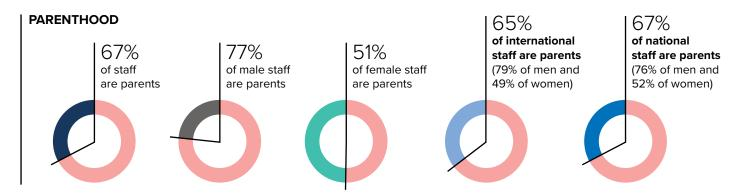


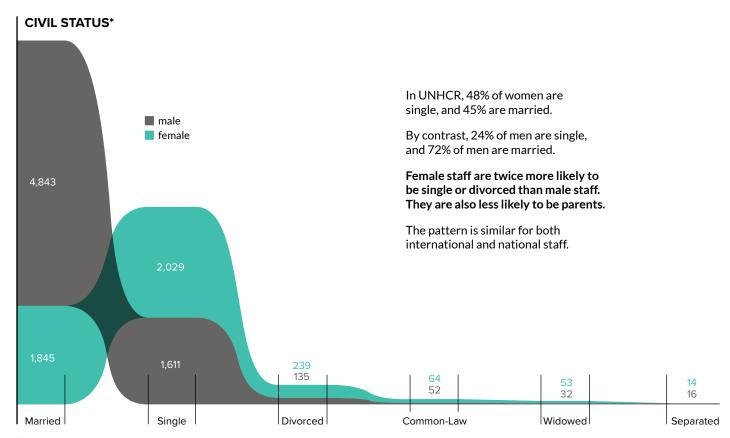
53 %

of our leaders (grades P5 to D2) are expected to retire in the next 10 years. UNHCR is undertaking succession planning, which includes the development of the functional and managerial competencies of future leaders. Retirement also creates opportunities to progress on gender parity and geographic diversity at the highest grades in the organization.

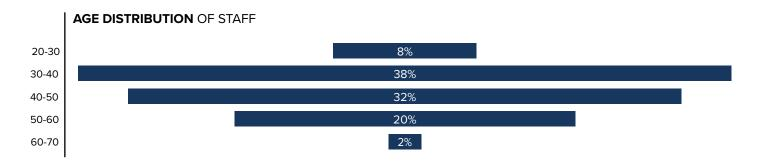
<sup>\*</sup> Estimated figures based on mandatory age of separation at 65 from 1 January 2018 onwards.

### STAFF DEMOGRAPHICS





<sup>\*</sup> Based on staff declarations to UNHCR personnel administration services.



### 42

#### **AVERAGE AGE**

#### **LGBTI**

#### 96

staff have a declared spouse or common law

#### PARTNER OF THE SAME SEX

It is possible that many more colleagues are in same-sex relationships. UNHCR is committed to **strengthening support for LGBTI colleagues**. As an organization that works to protect the rights of LGBTI displaced and stateless people, we strive to also foster an environment of respect in which equality for LGBTI colleagues in our workplace is assured.

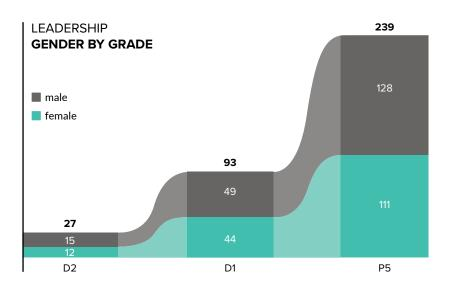
#### **ENHANCING GENDER PARITY, DIVERSITY AND INCLUSION**

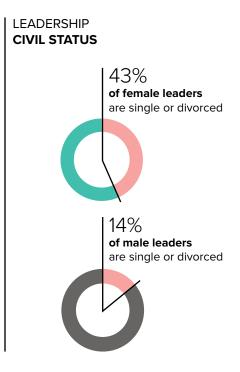
#### We are:

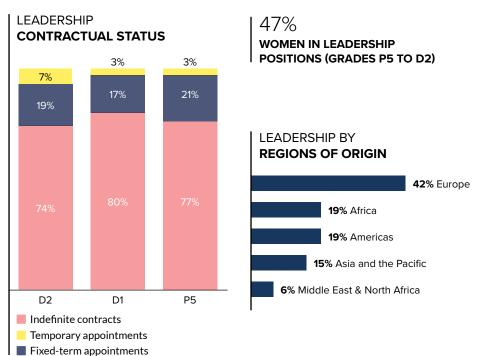
- Strengthening leadership programmes to enhance managers' ability to effectively lead diverse teams
- Establishing workshops on minimizing bias in decision-making for all colleagues engaged in assigning or recruiting staff
- Ensuring our new intranet will provide more information on UNHCR operations and the countries where we work, which will help colleagues with important considerations related to job location, including in relation to LGBTI rights.

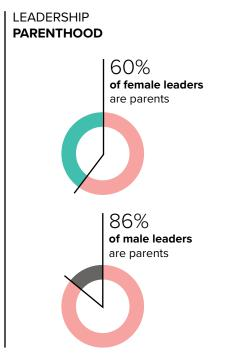
### **LEADERSHIP**

(P5 and above)







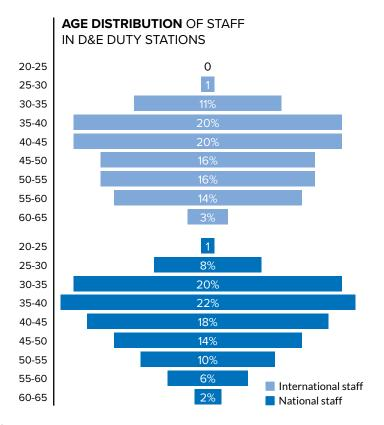


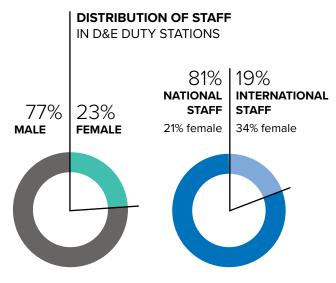
## STAFF IN D&E DUTY STATIONS



#### OF UNHCR STAFF IS POSTED IN THE MOST DIFFICULT AND ISOLATED DUTY STATIONS, CLASSIFIED AS CATEGORY D AND E

The majority of staff in D&E locations are men (77%) and national staff (81%). The age distribution in these locations varies between national and international staff, with respectively 51% and 32% below the age of 40. Globally, out of UNHCR international staff who are parents, 30% are serving in D&E duty stations.





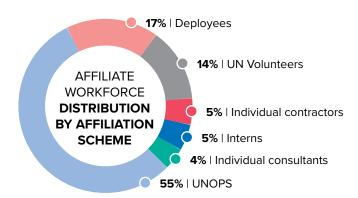


70%
of international staff
serving in D&E duty
stations are parents
(85% of men and
40% of women)

78%
of national staff
serving in D&E duty
stations are parents
(83% of men and
59% of women)

# AFFILIATE WORKFORCE

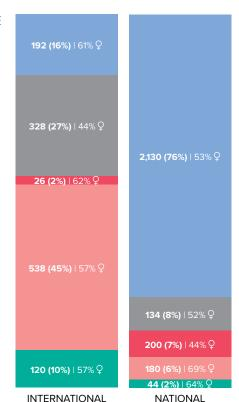






In the international category, deployees represent the majority of affiliate personnel (44%), whereas in the national category, affiliate colleagues are predominantly UNOPS (69%).

In addition, there are in total 218 interns in UNHCR, of which 75% are female.



### AFFILIATE WORKFORCE 51% ♀ BY REGION AND **AFFILIATION SCHEME** UNOPS UN Volunteers Individual contractors Deployees Individual consultants Interns 41% ♀ 60% ♀ 64% ♀ 68%♀ 48 66%♀ **MENA** Africa Asia & Pacific Europe Americas HQ



Published: November 2017