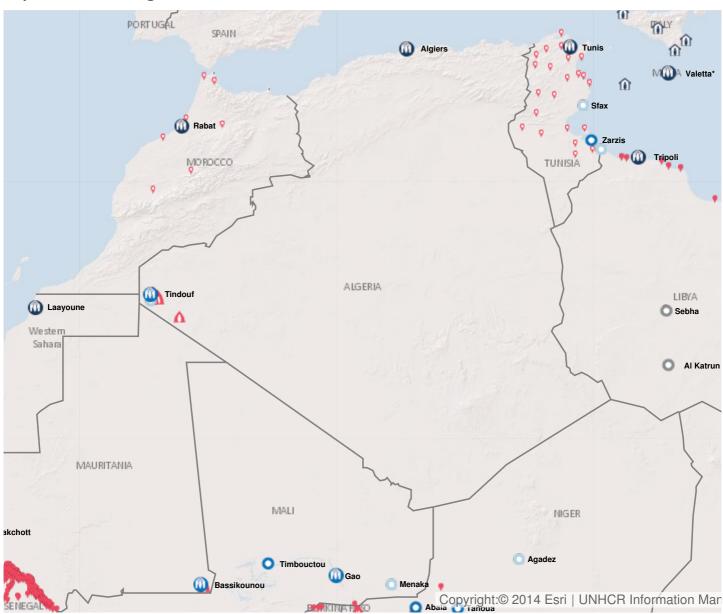


### 2018 Planning summary

Downloaded on 16/11/2017

## Operation: Algeria



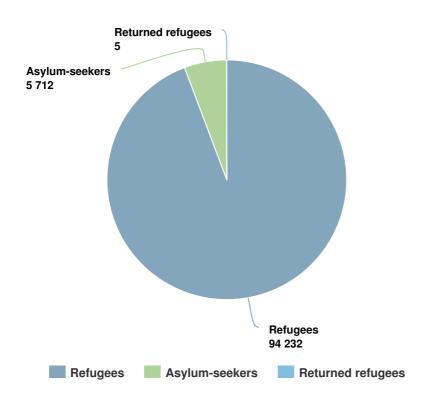
Latest update of camps and office locations 21 Nov 2016.

# People of Concern

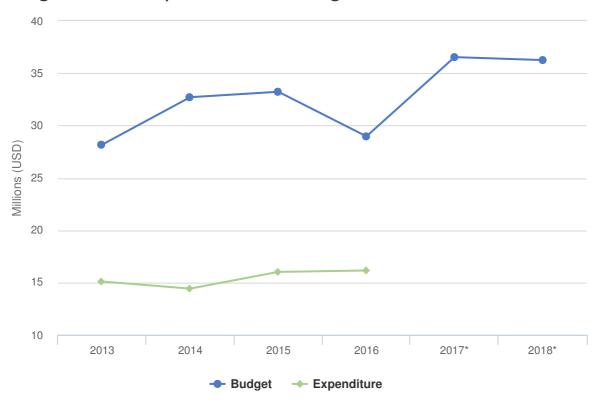
#### **DECREASE IN**

1 % 2016

2016	99,949
2015	100,775
2014	99,005



# Budgets and Expenditure for Algeria



#### Plan Overview

2018 information for this operation will be available shortly.

## 2018 Original Budget for Algeria | USD

The following table presents the original budget for this operation broken down at the objective level. Resource allocation at the objective level is subject to change during the course of the year as the operational situation evolves and priorities shift.

		Pillar 1 Refugee programme	Total
Favourable Protection Environment			
International and regional instruments		216,517	216,517
Law and policy		221,517	221,517
Administrative Institutions and Practice		308,407	308,407
Legal remedies and legal assistance		429,107	429,107
	Subtotal	1,175,548	1,175,548
Fair Protection Processes and Documentation			
Reception conditions		100,000	100,000
Registration and profiling		150,000	150,000
Status determination		380,315	380,315
Individual documentation		81,907	81,907
Civil status documentation		340,114	340,114
	Subtotal	1,052,336	1,052,336
Security from Violence and Exploitation			
SGBV prevention and response		539,941	539,941
Non-arbitrary detention		254,517	254,517
Child protection		219,517	219,517
	Subtotal	1,013,975	1,013,975
Basic Needs and Essential Services			
Health		2,450,103	2,450,103
Reproductive health and HIV/ Aids response		173,070	173,070
Nutrition		603,780	603,780
Food security		964,907	964,907
Water		7,142,707	7,142,707
Sanitation and hygiene		781,907	781,907
Shelter and infrastructure		3,520,717	3,520,717
Energy		758,314	758,314
Basic and domestic and hygiene Items		2,700,814	2,700,814
Services for persons with specific needs		927,814	927,814
Education		2,814,443	2,814,443

		Pillar 1 Refugee programme	Total
	Subtotal	22,838,578	22,838,578
Community Empowerment and Self Reliance			
Community mobilization		198,714	198,714
Self-reliance and livelihoods		5,644,053	5,644,053
	Subtotal	5,842,767	5,842,767
Durable Solutions			
Voluntary return		138,259	138,259
Resettlement		306,517	306,517
	Subtotal	444,776	444,776
Leadership, Coordination and Partnerships			
Coordination and partnerships		42,907	42,907
Donor relations		141,222	141,222
	Subtotal	184,129	184,129
Logistics and Operations Support			
Supply chain and logistics		2,308,314	2,308,314
Operations management, coordination and support		1,395,629	1,395,629
	Subtotal	3,703,943	3,703,943
2018 Original Budget		36,256,053	36,256,053