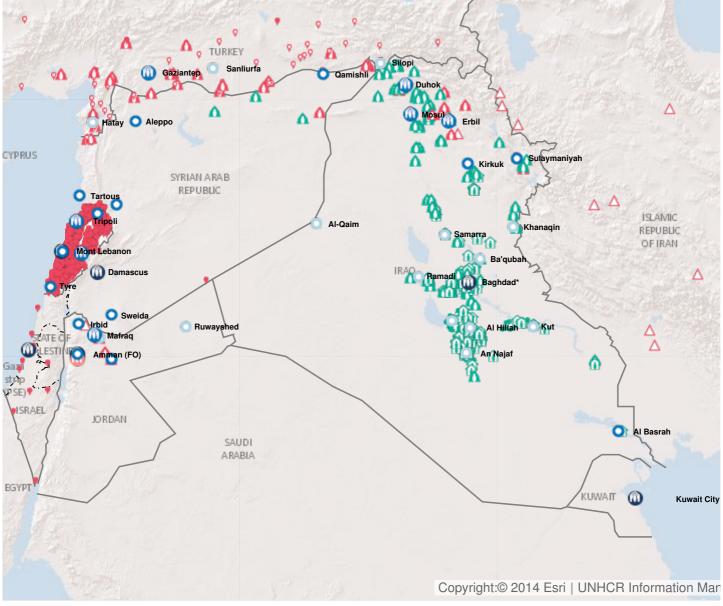


2018 Planning summary

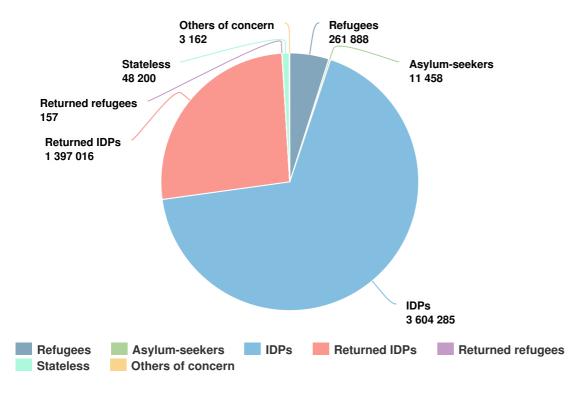
Downloaded on 14/11/2017



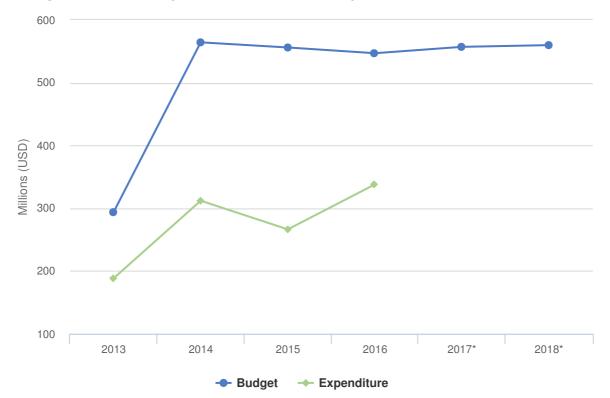
Operation: Iraq

Latest update of camps and office locations 21 Nov 2016.

| People of Concern INCREASE IN 12% 2016 | |
|--|-----------|
| 2016 | 5,326,166 |
| 2015 | 4,746,105 |
| 2014 | 4,026,863 |



Budgets and Expenditure for Iraq



Plan Overview

Working environment

Since January 2014, the escalating violence in Iraq has led to the internal displacement of more than 3.2 million people. In addition, there are approximately one million IDPs displaced between 2006 and 2007. The military operations against extremist groups are expected to be drawing to a close, which will improve security and accelerate IDP returns. Humanitarian access is expected to expand in most areas of the country. The effects of the economic crisis and the asymmetrical attacks in newly retaken areas will continue to impact the protection environment for displaced and host communities. In 2018, efforts will increasingly focus on the most vulnerable, while care and maintenance assistance will gradually be phased out. The refugee population in Iraq is expected to remain largely stable.

UNHCR's expects to continue key partnerships with government authorities and explore all viable options to transition out of humanitarian interventions and pursue the systematic inclusion of people of concern into national development plans and the programmes of development-oriented UN agencies. UNHCR will continue to lead the Protection, Camp Coordination and Camp Management (CCCM), and Shelter/Non-Food items clusters, as part of the cluster coordination mechanism for IDP response, and lead the humanitarian response for Syrian refugees in coordination with the authorities through the Regional Refugee and Resilience Plan (3RP).

Key priorities

In 2018, UNHCR will focus on:

- Providing in-kind and cash-based assistance to the most vulnerable people and providing shelter to IDPs.
 Further enhancing the protection space as well as advocating and promoting access to asylum procedures;
- Exploring all viable options to transition out of humanitarian interventions and pursue the systematic inclusion of people of concern into national development plans and the programmes of development-oriented UN agencies;
- Ensuring adequate shelter through prioritizing construction and repair of shelters for the most vulnerable IDP families;
- Providing together with protection partners free legal services for those in displacement and in areas of return across lraq;
- Mainstreaming sexual and gender-based violence (SGBV) response programmes into non-food item, shelter, and camp management activities, increasing monitoring and access to quality services across Iraq.
- Advocating with the Government to develop a national legal framework for refugee protection and provide technical support to the authorities to enhance the protection environment for Syrian and non-Syrian refugees and asylum-seekers.

2018 Original Budget for Iraq | USD

The following table presents the original budget for this operation broken down at the objective level. Resource allocation at the objective level is subject to change during the course of the year as the operational situation evolves and priorities shift.

| | Pillar 1 Refugee programme | Pillar 2 Stateless programme | Pillar 4 IDP projects | Total |
|---|----------------------------------|------------------------------------|--------------------------|-------------|
| Favourable Protection Environment | | | | |
| Law and policy | 0 | 0 | 1,657,161 | 1,657,161 |
| Legal remedies and legal assistance | 8,672,264 | 307,821 | 21,357,161 | 30,337,246 |
| Public attitudes towards persons of concern | 668,952 | 0 | 0 | 668,952 |
| Subtotal | 9,341,216 | 307,821 | 23,014,322 | 32,663,359 |
| Fair Protection Processes and Documenta | ation | | | |
| Reception conditions | 1,978,312 | 0 | 0 | 1,978,312 |
| Registration and profiling | 6,137,904 | 0 | 4,407,161 | 10,545,065 |
| Civil status documentation | 418,952 | 0 | 0 | 418,952 |
| Subtotal | 8,535,168 | 0 | 4,407,161 | 12,942,329 |
| Security from Violence and Exploitation | | | | |
| SGBV prevention and response | 3,557,264 | 0 | 2,807,161 | 6,364,425 |
| Child protection | 2,243,952 | 0 | 2,107,161 | 4,351,113 |
| Subtotal | 5,801,216 | 0 | 4,914,322 | 10,715,538 |
| Basic Needs and Essential Services | | | | |
| Health | 9,247,264 | 0 | 0 | 9,247,264 |
| Food security | 368,952 | 0 | 0 | 368,952 |
| Water | 5,653,952 | 0 | 0 | 5,653,952 |
| Sanitation and hygiene | 5,818,952 | 0 | 0 | 5,818,952 |
| Shelter and infrastructure | 16,406,856 | 0 | 160,635,806 | 177,042,662 |
| Basic and domestic and hygiene Items | 34,210,168 | 0 | 189,221,483 | 223,431,651 |
| Education | 4,567,904 | 0 | 0 | 4,567,904 |
| Subtotal | 76,274,048 | 0 | 349,857,289 | 426,131,337 |
| Community Empowerment and Self Reliar | ice | | | |
| Community mobilization | 11,116,216 | 0 | 3,307,161 | 14,423,377 |
| Co-existence with local communities | 11,118,952 | 0 | 11,407,161 | 22,526,113 |
| Self-reliance and livelihoods | 1,668,952 | 0 | 0 | 1,668,952 |
| Subtotal | 23,904,120 | 0 | 14,714,322 | 38,618,442 |

Durable Solutions

| | Pillar 1 Refugee programme | Pillar 2 Stateless programme | Pillar 4 IDP projects | Total |
|---|----------------------------------|------------------------------------|--------------------------|-------------|
| Voluntary return | 0 | C | 1,457,161 | 1,457,161 |
| Resettlement | 1,197,264 | C | 0 0 | 1,197,264 |
| Subtotal | 1,197,264 | C | 1,457,161 | 2,654,425 |
| Leadership, Coordination and Partnership | os | | | |
| Camp management and coordination | 5,318,952 | C | 14,477,161 | 19,796,113 |
| Subtotal | 5,318,952 | C | 14,477,161 | 19,796,113 |
| Logistics and Operations Support | | | | |
| Supply chain and logistics | 2,318,952 | C | 5,907,161 | 8,226,113 |
| Operations management, coordination and support | 3,200,795 | C | 4,877,664 | 8,078,459 |
| Subtotal | 5,519,747 | C | 10,784,825 | 16,304,572 |
| 2018 Original Budget | 135,891,731 | 307,821 | 423,626,565 | 559,826,117 |