YEAR-END REPORT

2016

Syria. Renewed hope as the UN scales up its response in Aleppo

These children from Tariq Al-Bab neighborhood of east Aleppo are among the thousands of Syrians needing enormous help since the battle for Aleppo escalates before the year end. Sector partners were quick to respond to alleviate their suffering.



Relief Distribution

For more than four years now, the sector has been responding to the needs of the displaced, hosting and other affected population inside Syria through provision of life-saving and life-sustaining non-food items support. In 2016, the has been able to serve more people in need especially to population in hard-to-reach and underserved areas as physical access has relatively improved and operational presence of sector partners has increased. As of December 2016, the sector was able to reach 3.5 million mostly displaced population (64%) from **14 governorates** out of the 4.5 million targeted population through provision of basic non-food items. Of this figure, an estimated 859,898 people comes from hard-to-reach and besieged locations. Constant advocacy of the sector to increase access to these areas is contributory to the noted successes in the use of airlifts and new land routes.

A total of 9.306.734 basic non-food items were distributed in 158 sub-districts (58% of the total sub-districts) mostly in Aleppo and Rural Damascus governorates. Several new items (i.e. plastic mat, sleeping bag, solar lamp) were introduced this year in addition to the standard items which has allowed sector members to have more flexibility in targeting vulnerable group with specific items.

The sector also takes into consideration provision of alternative solutions through provision of cashbased interventions to support the resilience and early recovery of affected communities. In 2016, around 393,000 displaced persons received cashbased assistance from UNRWA.

3.5 million

estimate no. of people reached

Estimate number of people who received at least one NFI item from Jan-Dec 2016 (76% of the total 4.5 million people in need of NFI covered by Syria hub).

1.6 million

estimate no. of people served

Estimate people considered adequately served for receiving more than 4 NFI items from Jan-Dec 2016 (37% of the total 4.5 million people in need of NFI covered by Syria hub).

Winterization Program

Along with the provision of regular NFI support, the norates. The needs assessment conducted in which are among the severely affected gover- plastic sheets used as alternative flooring.

sector strived to expand its assistance to address. August assisted the sector in planning its winterizathe seasonal needs of the people of concern tion support. The assessment reveals that winter across the country. Around 1.5 million people clothes, sweaters, underwear, boots for all family received winterization support this year, which is members and waterproof floor cover are the most 120% higher compared to 2015 (680,305 persons). needed winter items. In total, IOM, UNHCR and Majority of served beneficiaries are the vulnerable UNICEF were able to distribute around 618,000 families from Rural Damascus, Homs, and Aleppo winter clothing kits as well as 65,000 additional

1.5 million

people received winter kits

Estimate number of people in need from 340 communities in 13 governorates in Syria received winterization support in 2016

Coordination and Emergency Preparedness

The sector also further emphasized coordination. The sector has also ensured an adequate and establishment and continued capacity building of composed of local and international nongovernment organizations as well as UN agencies have contributed to the overall response of the sector.

efforts, through creation and maintenance of an effective contingency planning to respond to the efficient coordination mechanism at all levels, sudden onset cyclical displacements. Stock and within the sector, inter-sectors and inter-agency, in pipeline monitoring has been strengthened to addition to continued interaction with other relevant address acute and chronic needs and enable a parties such as governmental counterparts. The tailored flexible response. By the end of 2016, the sector members prepositioned stocks of 3.3 million sub-national working groups have been helpful to NFIs to respond to any eventualities such as ensure complementarity of response especially the case of Aleppo when the conflict escalated from the partners in the field. A total of 61 partners before the year end and resulted in displacement particularly in the eastern side.

9.3 million

total no. of NFI items distributed

Total number of NFI items distributed from January to December 2016 (6M standard NFIs, 1.2M winter kits, 2M supplementary NFIs)

IM and Capacity Building

With an increase in information management capacity, a generally better structure to data and information management has been observed as manifested by the development of hub-level information management strategy, harmonization of data and reporting tools, and wider publication of more sectorial related products. In August, the sector completed a sub-district level needs assessment¹ that became the basis for the development of Humanitarian Needs Overview which in turned serves as framework for finalizing the Humanitarian Response Plan for 2017. The assessment revealed that after five years of conflict, the overall access to

With an increase in information management basic household items among population in need capacity, a generally better structure to data and inside Syria remains challenging despite consistent information management has been observed as humanitarian support.

Lastly, the sector continues to invest in building the capacity of actors both local and international non-government organizations responding to the humanitarian crisis in Syria to ensure sustainability of its humanitarian efforts.

1 SYRIA: Shelter and NFI Needs Assessment Final Report. August 2016. United Nations High Commissioner for Refugees (http://bit.ly/2ilcdd6)

5.8 million

people needing NFI support in 2017

Total number of people in need of basic nonfood items in 2017 as per HNO findings (9% increase from 2016 estimated population in need)

Gaps and Challenges

As of December 2016, the major concerns confronting the affected and displaced Syrian people remain to be the irregular access to and availability of NFI support as they continue to be vulnerable for being repeatedly displaced because of persistent nature of conflict across Syria. While there has been some level of cessation of hostilities this year, this did not transform into full opportunity to access the entire population in need and alleviate their suffering instead sporadic fighting across the country continues and the resulting protracted displacement reinforces the demand for repeated provision of NFIs. Economic and financial measures imposed on Syria also contributed to limited availability of basic services.

Responding agencies including members continue to operate in limited humanitarian space due to widespread insecurity and challenging physical access brought about by proliferation of checkpoints, active frontlines, and tactics of besiegement. This has restricted movements of humanitarian actors and prevented the delivery and monitoring of assistance in areas experiencing frequent and high intensity conflict. This has also affected the gathering of comprehensive and accurate needs assessment and disaggregated information of population in need which supposed to provide evidence and help inform a targeted humanitarian response. Better accountability to affected population of concern and

sector other relevant humanitarian stakeholders is thereby limited compromised.

Compounding these challenges are the bureaucratic procedures, unpredictable cross line access and restrictive operating environment that often delay humanitarian support. Limitation of partnerships as well and issues on technical capacity (i.e. protection mainstreaming) make it even more challenging to advance sector responses not to mention the uncertainties in funding situation and declining priority given to the sector because of the current phase of the response.

CRISIS BACKGROUND: The crisis in Syrian Arab Republic that started in March 2011 has transformed into a multi-sided armed conflict that displaced around 6.2 million people and forced around 5 million people out of the country to seek asylum. As per the Humanitarian Needs Overview in 2017, around 13.5 million people are in need of humanitarian support of which around 5.8 million people are desperate to receive essential household items and other multi-sectorial assistance as they continue to struggle in insecure areas. The degree of resilience and positive coping mechanism of the affected population have reduced due to the protracted nature of the conflict. Purchasing power and the ability to provide for their basic household needs have decreased due to economic recession that left thousands of Syrian people unemployed and the prospect of accessing essential household items has also declined due to closure of essential service providers.

Sector Partners

































NFI Sector Coordination Team

Joel Andersson, Senior NFI Sector Coordinator (anderssj@unhcr.org) Zina Alkhiami, NFI Sector Field Associate (alkhiami@unhcr.org)

NFI Sector Information Management Team

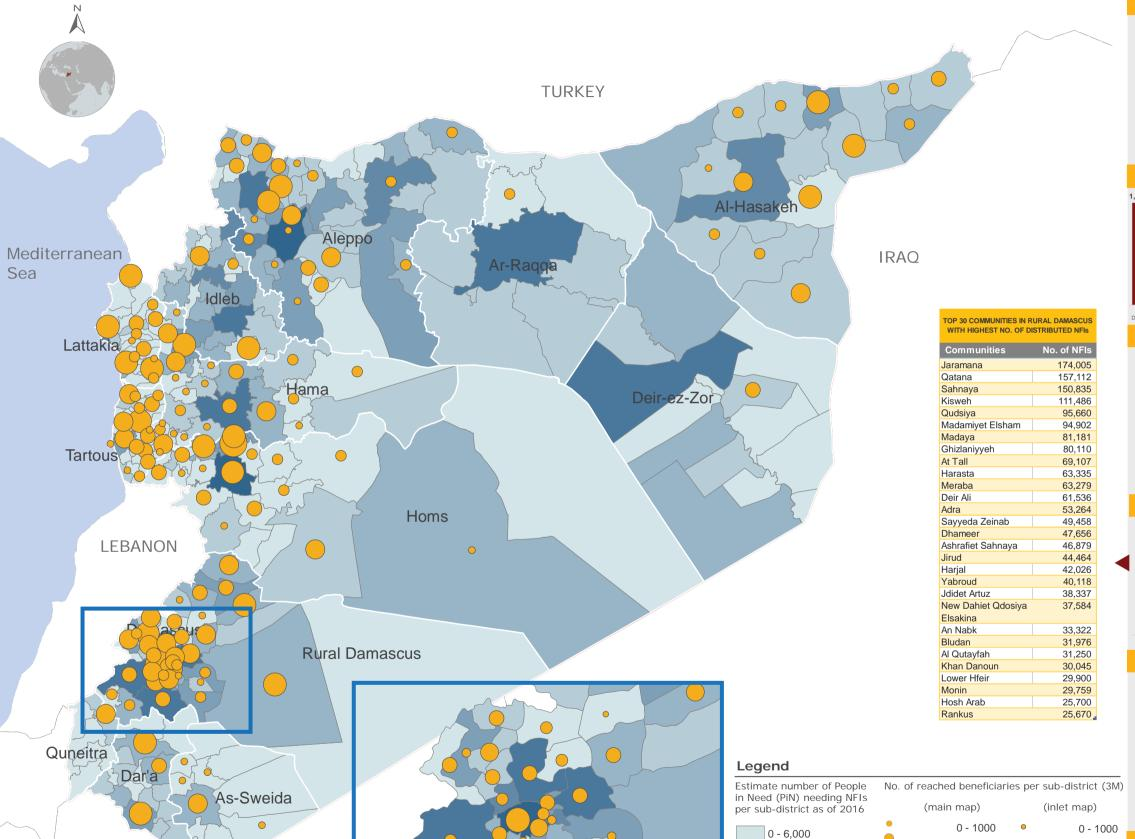
Muhammad Shahzad, IM Officer (shahzadm@unhcr.org)
Corazon C. Lagamayo, IM Officer (lagamayo@unhcr.org)
Maha Shaban, IM Associate (shabanm@unhcr.org)



SYRIA: NFI RESPONSE



Reporting Period: January - December 2016



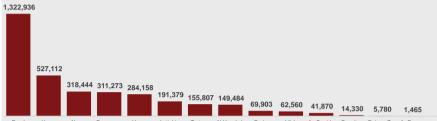
TOTAL BENEFICIARIES REACHED / SERVED

3,456,552

OVERALL REACHED VS OVERALL PEOPLE IN NEED (NFI

OVERALL SERVED VS OVERALL PEOPLE IN NEED (NFI)

TOTAL BENEFICIARIES PER GOVERNORATE



BENEFICIARIES REACHED BY TYPE OF SUPPORT

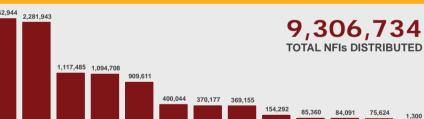


INTER-AGENCY CONVOY 860K

CASH SUPPORT 393K

NOTE: Breakdown of beneficiaries per type of support does not necessarily sum up to the reported number of beneficiaries as some communities may have received more than one type of assistance.

TOTAL NFI DISTRIBUTED PER GOVERNORATE



TOTAL NFI DISTRIBUTED PER TYPE





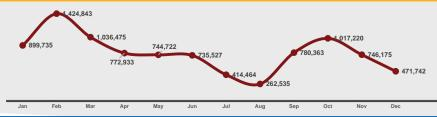
STANDARD NFIs

sleeping mats, kitchen sets, plastic sheets, jerry cans, solar lamps, hygiene kit, diapers, and rechargeable fans

WINTERIZATION NIFS SUPPLEMENTARY NFIS

for waterproof flooring, sweater underwear, baby clothing set, children hats and socks hygiene kit, summer clothes, and sleeping bag

TOTAL NFI DISTRIBUTION PER MONTH



120

30

JORDAN

Kilometers

240

6,001 - 15,000

15,001 - 30,000

30,000 - 55,000

55,001 - 90,000

90,001 - 175,000

175,001 - 280,00

1001 - 5000

5001 - 10000

10001 - 20000

20001 - 50000

50001 - 100000

100001 - 300000

1001 - 5000

5001 - 10000

10001 - 20000

20001 - 50000

50001 - 100000

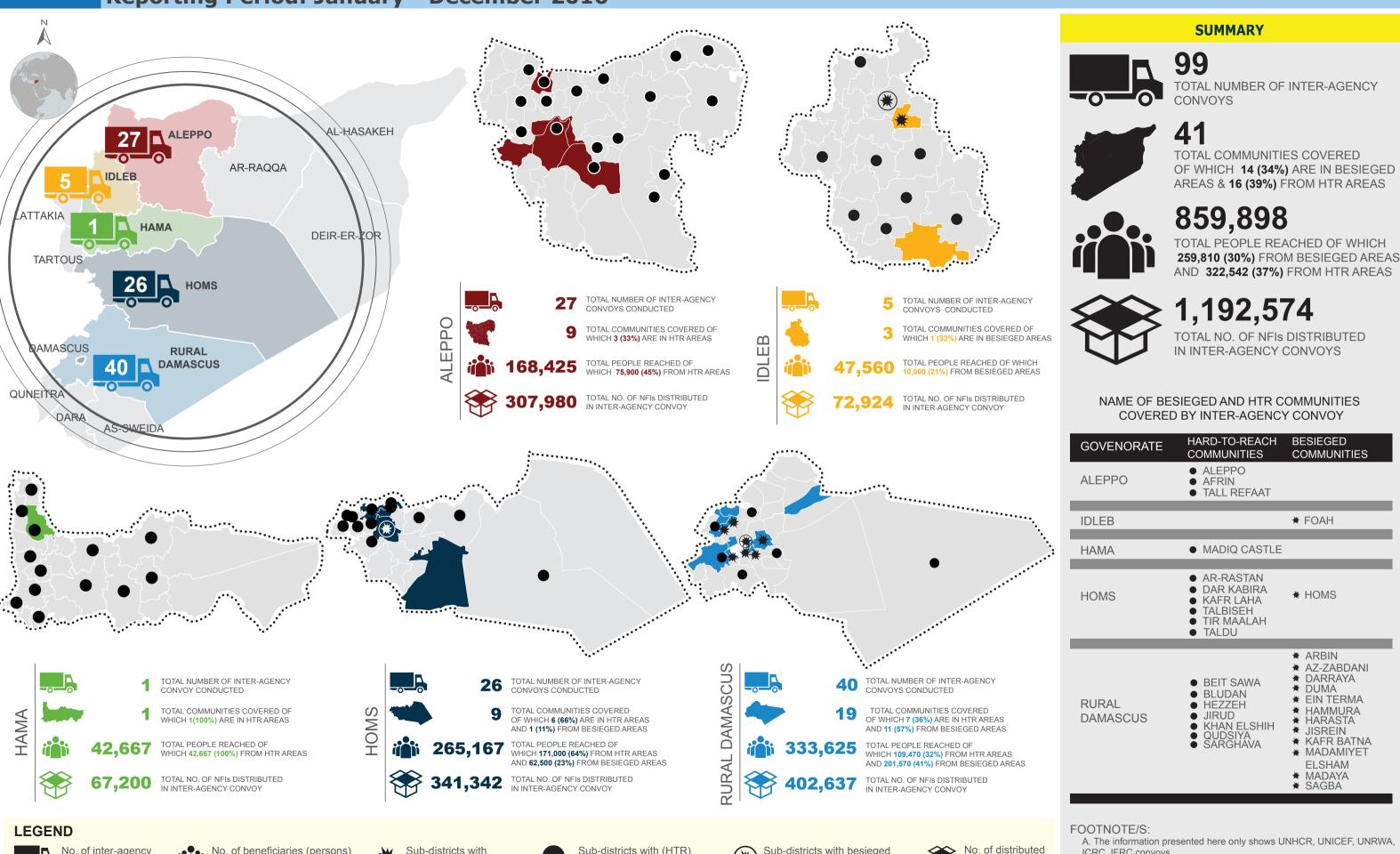
100001 - 300000

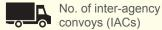


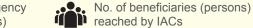
SYRIA: INTER-AGENCY CONVOY



Reporting Period: January - December 2016









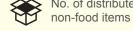
Sub-districts with besieged communities



Sub-districts with (HTR) hard-to-reach communities



Sub-districts with besieged and HTR communities



ICRC, IFRC convoys.

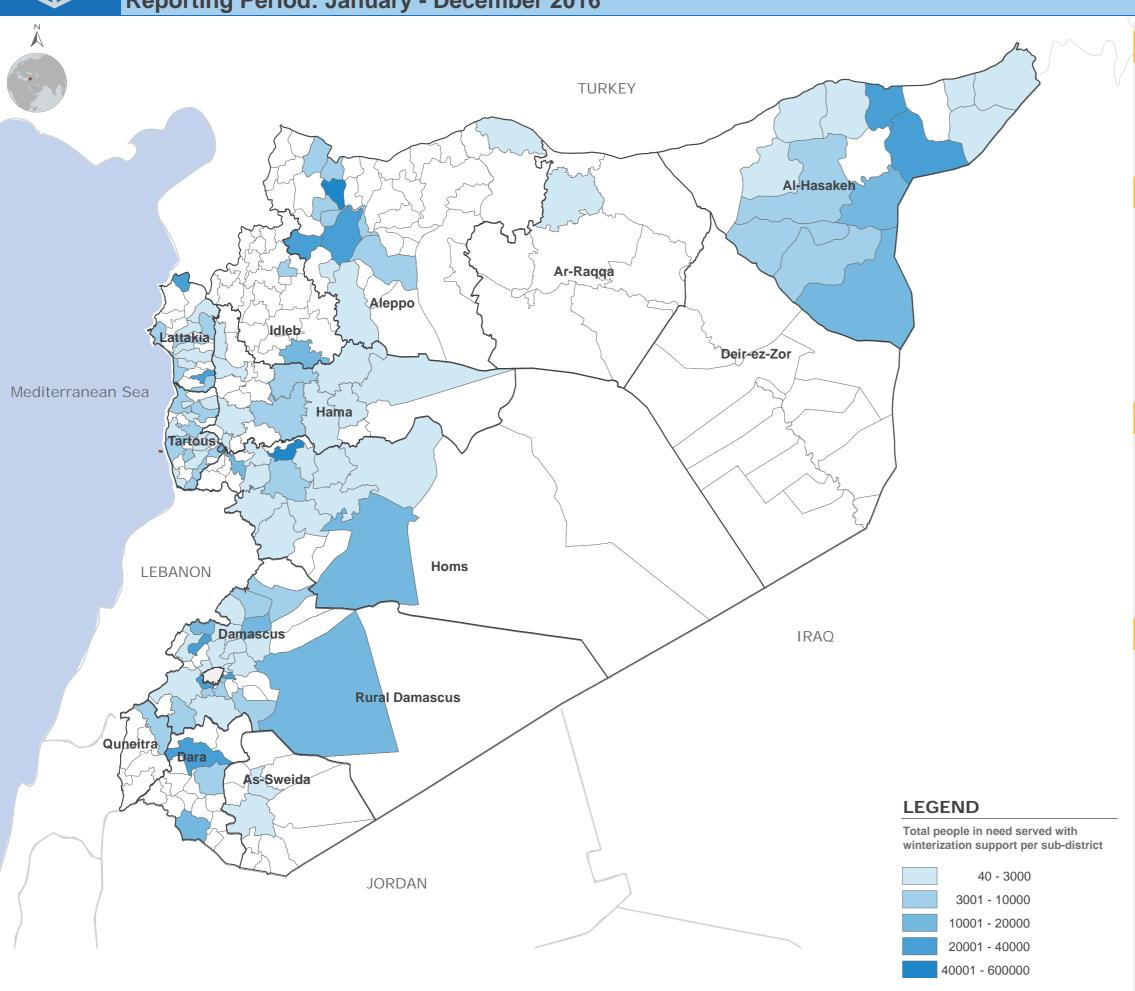
B. One convoy is counted as one completed trip.



SYRIA: NFI WINTERIZATION SUPPORT



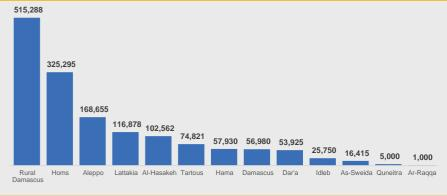
Reporting Period: January - December 2016



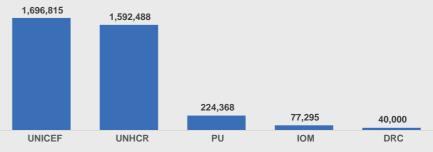
SUMMARY



BREAKDOWN OF WINTERIZATION BENEFICIARIES PER GOVERNORATE



BREAKDOWN OF WINTERIZATION BENEFICIARIES PER AGENCY



NOTE: Breakdown of beneficiaries per agency does not necessarily sum up to the reported total numbe

BREAKDOWN OF QUANTITY OF WINTER ITEMS PER TYPE

1,228,223

ESTIMATE NUMBER OF WINTER ITEMS DISTRIBUTED





ESTIMATE QUANTITY OF WINTER CLOTHING KITS*

618,369

ESTIMATE QUANTITY OF PLASTIC SHEET \ WATER PROOF FLOORING

65,391

4,689

ESTIMATE QUANTITY

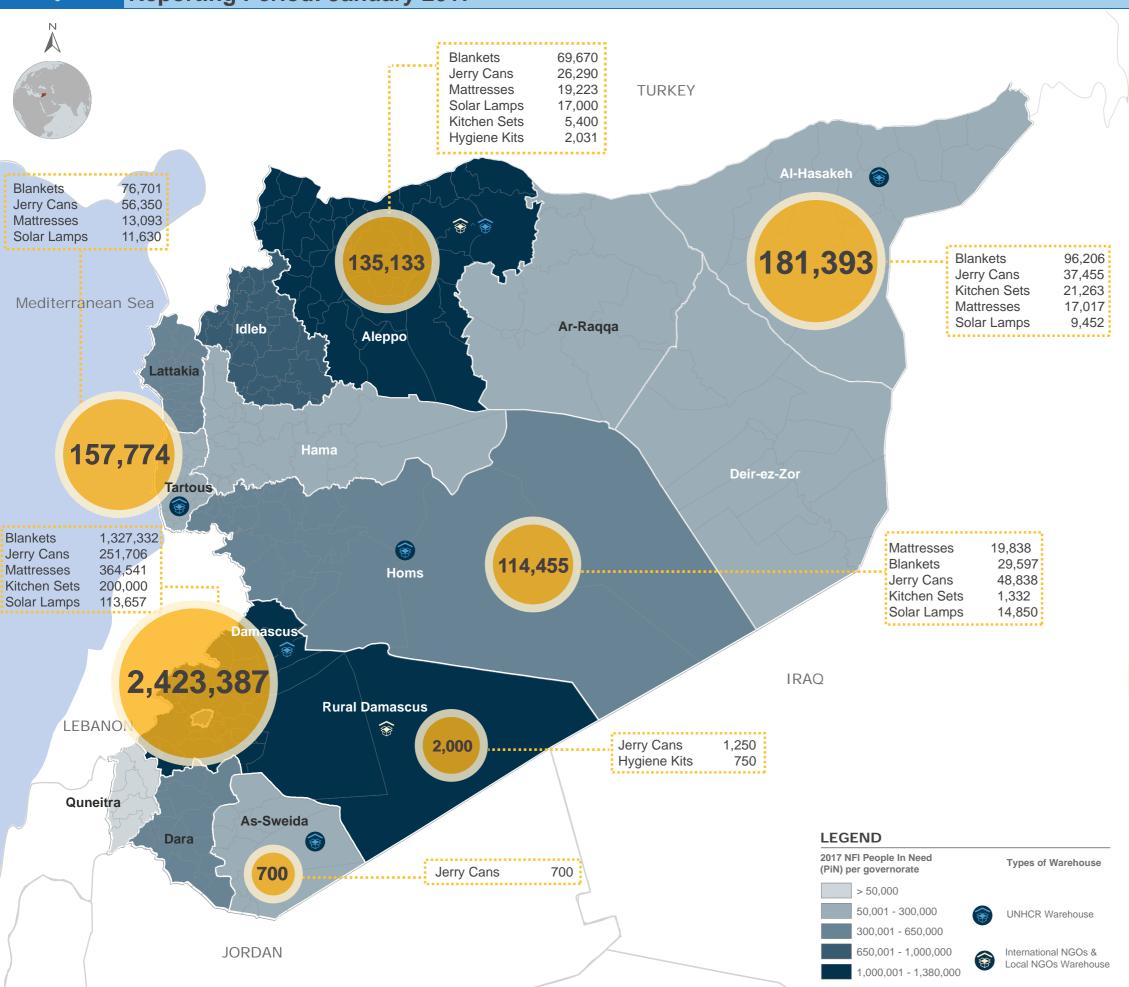
IOM (cotton underwear long sleeve with long pants, wool gloves, wool hats, wool scarves, wool socks) UNHCR (sweater, underwear, baby clothing set, high thermal blanket, plastic sheet, sleeping bag, jackets) UNICEF (children winter clothes)



SYRIA: NFI STOCKPILE



Reporting Period: January 2017

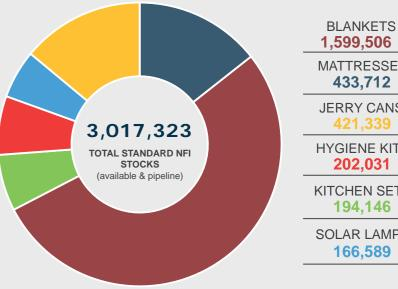


5,133,224

TOTAL STANDARD AND SUPPLEMENTARY NFI STOCKS FOR JANUARY

STANDARD NON-FOOD ITEMS

BREAKDOWN OF STANDARD NFI STOCKS PER TYPE



MATTRESSES 433,712

JERRY CANS 421,339

HYGIENE KITS 202,031

KITCHEN SETS 194,146

SOLAR LAMPS 166.589

BREAKDOWN OF STANDARD NFI STOCKS PER STATUS



2,168,281

Available

Pipeline

BREAKDOWN OF STANDARD NFI STOCKS PER AGENCY



7,161

3,010,162

IOM

UNHCR

SUPPLEMENTARY NON-FOOD ITEMS



2,115,901 TOTAL SUPPLEMENTARY NFI (available and pipeline)

BREAKDOWN OF SUPPLEMENTARY NFI STOCKS PER STATUS



963,419

1,152,482

Available

BREAKDOWN OF SUPPLEMENTARY NFI STOCKS PER AGENCY



9,070

2,106,831

IOM UNHCR



SYRIA: NFI 2-MONTH DISTRIBUTION PLAN



Reporting Period: January - February 2017

