

PU-AMI JORDAN

Première Urgence – Aide Médicale Internationale WASH Info extracted from PU-AMI database

CONTENT

- A. PU-AMI Activities in Jordan
- B. PU-AMI Beneficiary identification methodology
- C. Database extracts

A- BRIEF DESCRIPTION PU-AMI ACTIVITIES



- → Multisectoral needs assessment Zarqa (Oct, 2013)
- → Home adaptation / Sealing-off Kits (SoK) for mitigating harsh weather
 - → 1 800 SoK distributed in Amman, Zarqa, Jerash and Balqa
 - → Mitigate damp, mould
 - → Temporarely seal-off
 - → Fill small holes/gaps
 - → Closing gaps in doors and windows frames
 - → Fix any broken windows
 - → Enhance thermal insulation





A- BRIEF DESCRIPTION PU-AMI ACTIVITIES



- → Emergency Cash Assistance in Amman, Zarqa, Jerash and Balqa
 → 2 150 households
- → Health Needs Assessment with MoH in Zarqa Governorate
- → Field needs screening and referrals

A- PU-AMI ACTIVITIES

- → Upgrading of substandard Housing Units in Amman, Zarqa, Jerash and Balqa
- → Cash for Rent

B- PU-AMI OUTREACH TEAMS



B-PU-AMI OUTREACH TEAMS

Reach-out team: 14 Field Officers

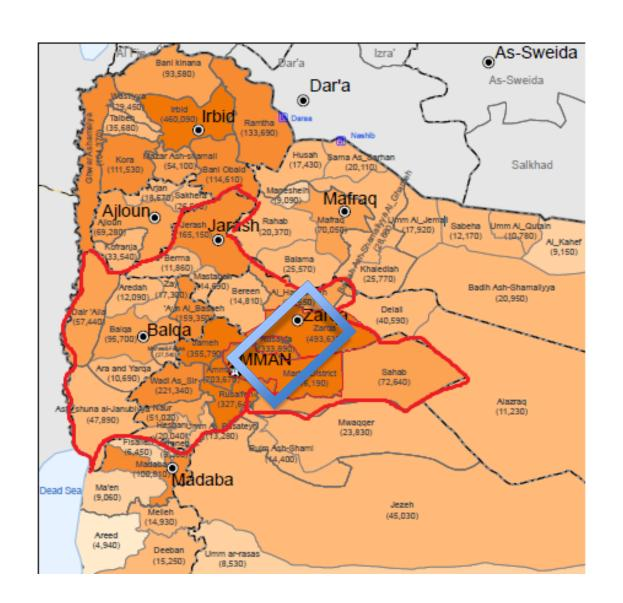
- -> CBOs
- -> Syrian Focal Points
- -> Referrals
- -> Door-to-door
- -> Beneficiaries themselves
- -> Registration during distribution
- -> Hotline

B- PU-AMI BENEFICIARY IDENTIFICATION METHODOLOGY

Rapid Household Assessment (RHA)

- Demo, socio-economic data
- Shelter
- Access to Water
- Access to Health
- Access to Education
- -> Needs screening and referrals

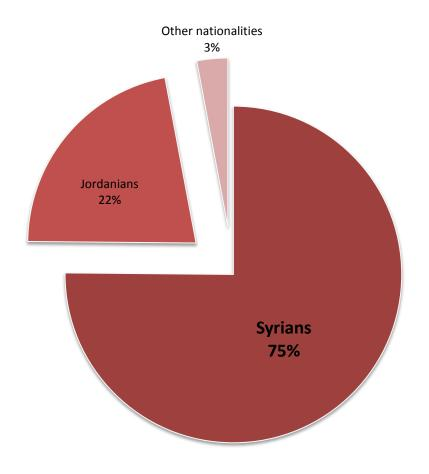
PU-AMI AREAS OF INTERVENTION



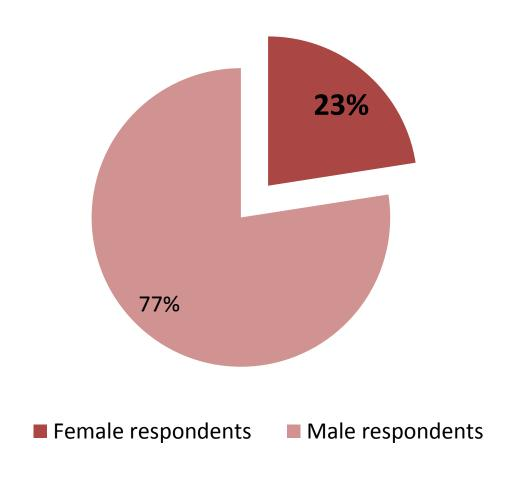
DATABASE AS OF MARCH 20TH 2014

- Total of 3 106 respondents
- RHA through home-visits in Marka, Rusayfah and Zarqa districts.
- 2 334 Syrians
- 680 Jordanians
- 92 other nationalities (e.g. Egyptians, Iraqis, Gazans)

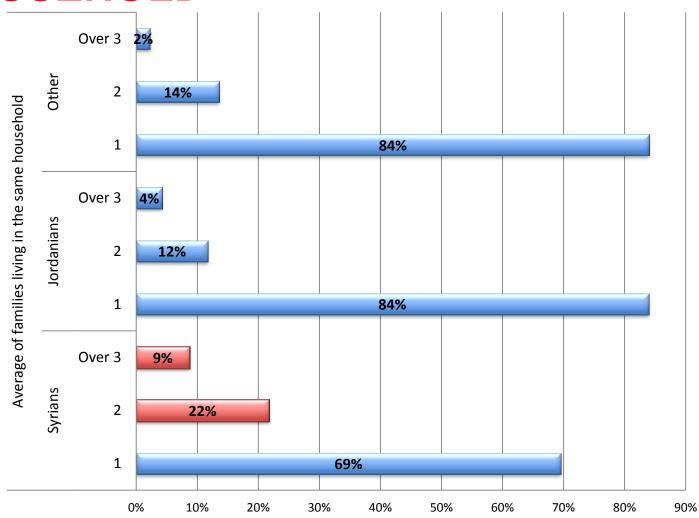
NUMBER OF INDIVIDUALS ASSESSED PER NATIONALITIES



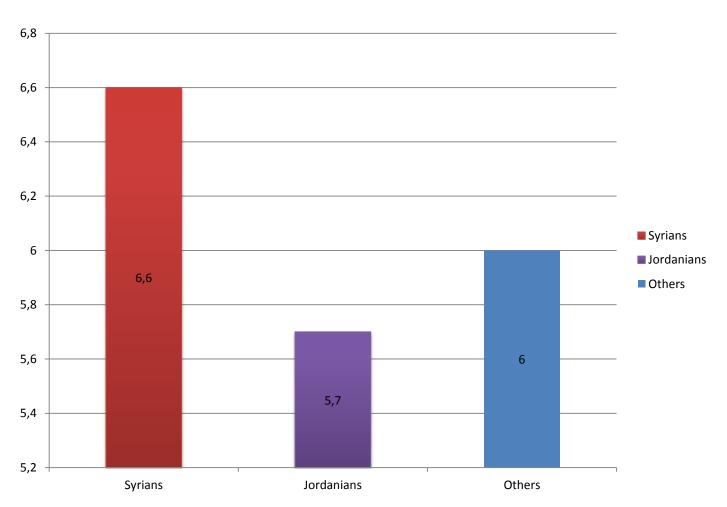
GENDER OF RESPONDENTS



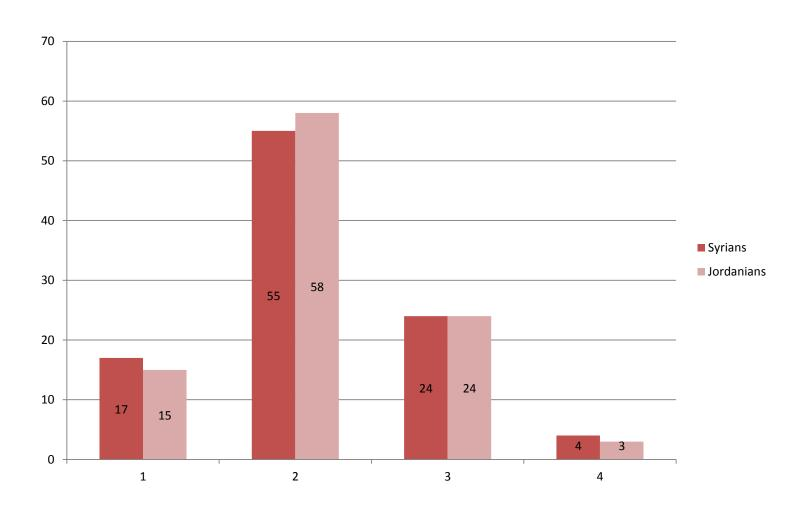
NUMBER OF FAMILIES PER HOUSEHOLD



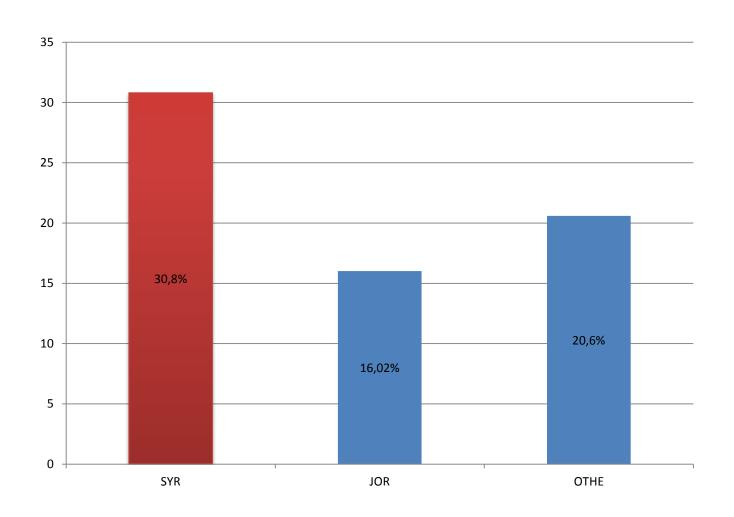
AVERAGE NUMBER OF INDIVIDUALS PER HOUSEHOLD



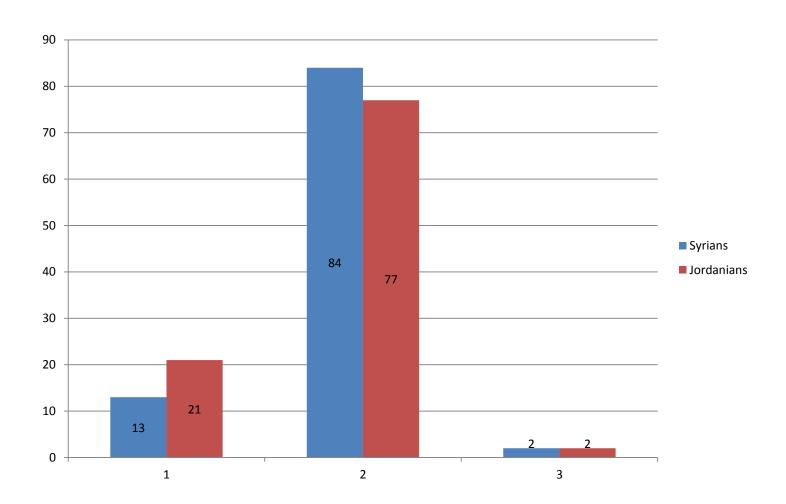
% OF SYRIANS AND JORDANIANS LIVING IN 1 UP TO 4 ROOMS



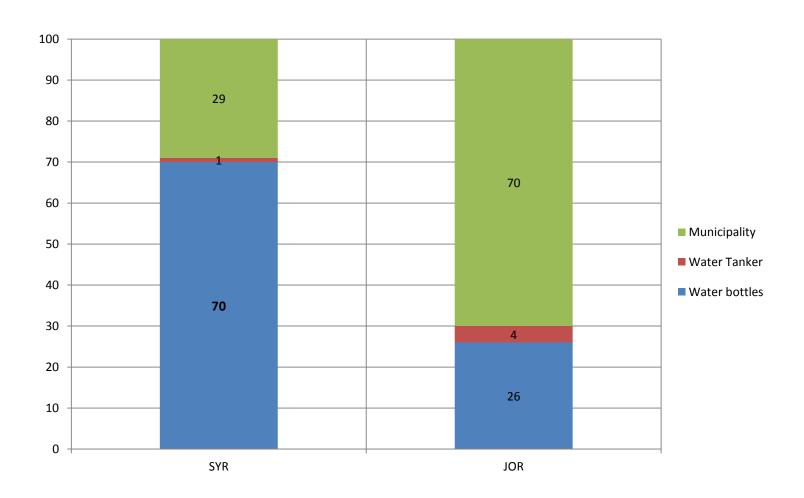
% OF SUITABLE WASH FACILITIES PER NATIONALITY



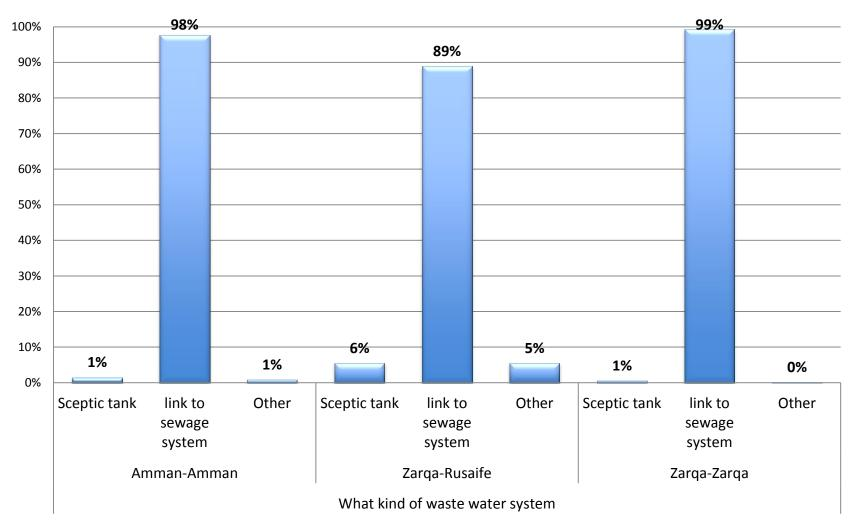
NB OF SANITARY ROOMS IN THE DWELLING (KITCHEN/ BATHROOM)



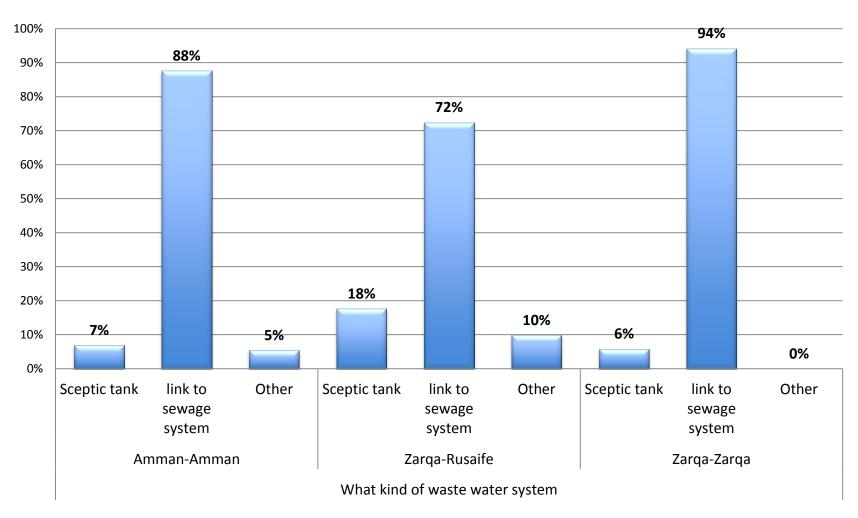
DRINKING WATER SOURCE PER NATIONALITY



WASTE WATER SYSTEM - SYRIAN HOUSEHOLDS



WASTE WATER SYSTEM - JORDANIAN HOUSEHOLDS



NB OF DAYS NON DRINKING WATER LAST / WEEK

