October Statistical Dashboard



The monthly dashboard summarizes the progress made by partners involved in the Lebanon Crisis Response and highlights trends affecting people in need. Partners in Lebanon are working to: 1) ensure humanitarian assistance and protection for the most vulnerable among the displaced from Syria and poorest Lebanese; 2) strengthen the capacity of national and local delivery systems to expand access to and quality of basic services; and 3) reinforce Lebanon's economic, social, institutional and environmental stability.

2016 Planning Figures



5.9 million Estimated population living in Lebanon



3.3 million
People in need

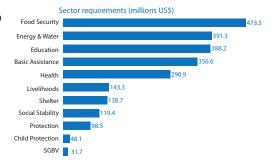


1.5 millionDisplaced Syrians

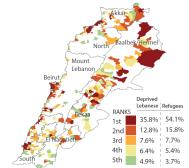


300,000 Palestinians (PRS and PRL)

2016 Funding Requirements US\$ 2.48 billion



251 Most Vulnerable Cadastrals



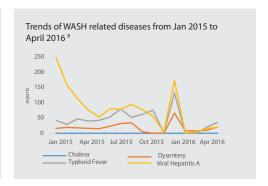
Basic Assistance	reached / target
# of households profiled	73,190 / 136,000
# of Syrian households receiving multi-purpose cash transfers (every month)	52,181 / 124,800
# of Palestinian refugee households receiving multi-purpose cash transfers (every month)	10,509 / 11,200
Total USD amount distributed in multi-purpose cash (Syr & Pal)	\$84.5 m / \$183 million
# of households assisted with core relief items	70,707 / 65,000
0%	100%

Minimum Expenditure Basket (MEB) ¹	114 \$/capita/month
Survival Minimum Expenditure Basket (SMEB) ¹	87 \$/capita/month
Syrian refugee households living on less than MEB [,]	71%
Syrian refugee households living on less than SMEB ^o	53%

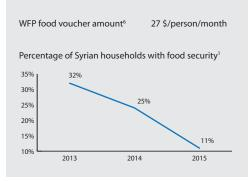
Education	reached / target
# of children (3 - 5 years) enrolled in formal or non-formal Early Childhood Education	3,658 / 51,400
# of targeted children (5 – 17 years) enrolled in formal education (primary or secondary)	154,021* / 202,808
# of targeted children (5 – 17 years) enrolled in non-formal education and life-skills	55,065 / 132,600
0% *This data includes children in kindergarten	100%

School aged Syrian refugee children (age 3-17) ²	477,034
School aged Palestinian refugees from Syria (age 3-17) ³	10,950
# of public schools operating second shifts for the 2016-17 school year ⁴	330

Energy & Water	reached / target
# of people with sufficient safe water supply at an adequate level of service	920,955 / 1,343,137
# of people with access to appropriate sanitation facilities and services	376,391 / 467,172
# of people benefiting from improvements to municipal solid waste management systems at the local/municipal level	448,203 / 2,084,494
	448,203 / 2,084,494 351,875 / 863,296



Food Security	reached / target
# of vulnerable people reached with food assistance (September, various modalities	s) 829,430 / 934,320
Total USD transferred as cash for food	\$184.5 m / \$ 344.8 million
# of farmers with enhanced farming production	2,101 / 22,700
# of people supported for employment in the agriculture sector	1,941 / 30,000
# of people supported for improved nutritional practices	3,780 / 10,000
0%	100%



# Health		reached / target
# of primary health care consultations provi	ded	1,402,061/3,204,000
# of persons assisted with their hospital bills	3	63,381 / 128,500
# of staff receiving salary support at central,	peripheral and public health centre level	108 / 283
0%	I	100%

Number of PHCs in MoPH network supported by partners by UNHCR Area of Operation North Bekaa 9 Beirut & Mount Lebanon 12 South 8 Total 40

Livelihoods	reached / total
# micro, small and medium enterprises (MSME) & cooperatives supported	1,053 / 1,800
# of targeted vulnerable people working on public infrastructure/ environmental assets upgrading	5,122 / 65,000
# people trained and/or provided with marketable skills and services	19,916 / 54,159

Adult Syrian refugees working at least one day in the month preceding the visit in which they were profiled	27%
Host community members report an increase of unemployment since the beginning of the crisis	90%
Youth unemployment rate before the crisis	34%

Protection, SGBV and Child Protection	
NT/	reached / total
# of individuals enrolled for the first time in life skills activities in community centers	18,776 / 17,000
# of individuals who received individual legal counseling on obtaining legal stay documentation	13,327 / 30,000
# of individuals who received individual legal counseling on birth registration	22,561 / 50,000
# of interventions to mitigate protection concerns and ensure access to services (includes referrals)	12,987 / 20,000
# community leaders and gatekeepers trained and/or engaged on GBV	574 / 4,500
# individuals accessing psycho-social support in safe spaces	60,845/120,000
# of girls and boys who are survivors or at risk receiving specialist child protection support	7,875 / 8,304
# of girls and boys participating in structured, sustained child protection or psychosocial support programmes	182,195/ 152,682
# of individuals (girls, boys and caregivers) reached with community mobilization, awareness or information	445,584 / 402,470
# of people trained on child protection	4,663 / 2,550
0%	100%

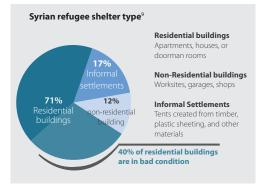
Total registered Syrian refugees ²	1,029,039
Percentage of Syrian refugee who are women and children ²	79%
Percentage of Syrian households with residency permits for all members ⁹	28%
Residency permit fee per person (age 15+)	USD 200
Documents required to obtain legal residency (for UNHCR-registered refugees) include:	

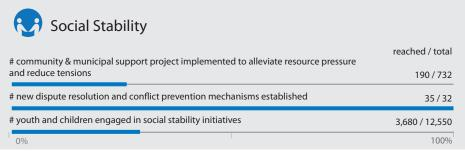
- · certified copies of a lease agreement or real-estate deed;
- certified attestation from a mukhtar (village leader) that the landlord owns the property;
- notarized pledge not to work; and
- proof of financial means or support received.

National SOP for Case Management is launched and in effect.

Shelter

J. Silvertee	reached / total
# of people benefiting from weatherproofing in informal settlements	107,043/ 224,464
# of people benefiting from rehabilitation of substandard buildings	48,749 / 147,353
# of people benefiting from weatherproofing or weatherproofing and WASH upgrades of substandard buildings	19,998 / 60,566
# people who received conditional cash for rent	5,692 / 57,468 100%





Number of vulnerable cadastres where population has increased by 50% or more	114
Percentage of municipalities too small to provide any local services	70%
Percentage of host and displaced communities members reporting multiple causes of tensions	55%

Sources:

Vulnerability Assessment of Syrian Refugees (VASyR) 2015, http://data.unhcr.org/syrianrefugees/download.php?id=10006

2 UNHCR refugee data, as of 30 August 2016

3 UNRWA, 2015

⁴UNHCR 2016
⁵ Interagency Shelter Survey 2015
⁶ Norder God Programme January 2016 Update, http://data.unhcr.org/syrianrefugees/download.php?id=10220
⁷ Interagency Social Stability December 2016 Update, http://data.unhcr.org/syrianrefugees/download.php?id=10171
⁸ Ministry of Public Health
⁹ Preliminary 2016 VASyR results