

### Child Protection LCRP

**LCRP** Data Analysis

### Child Protection LCRP 2016 Sector Targets per Governorate



#### Output-1.1: Communities are engaged in addressing vulnerabilities of boys, girls and caregivers - Children & Caregivers

Activity: Increasing capacity of children to negotiate risks and know where to go for help.

Indicator: # of girls and boys sensitized on CP/PSS

Activity: Increasing capacity and awareness of caregivers and community members to address child protection concerns

Indicator: # caregivers/community members sensitized on CP/PSS

#### Output-1.2: Child protection violations are addressed through increased response capacity of government and civil society actors - Children

Activity: Quality response services for children at high risk and who have experienced violence, exploitation, neglect and abuse

Indicator: # of girls and boys at high risk who receive focused PSS and life-skills programming

### Child Protection LCRP 2016 **Targets**



5,536 Vulnerable Children Age 0-17 (2%) 7			
DisSyr	Leb	PRL	PRS
3,180	1,869	424	63

**Specialized** 

Services

Level 3

27,002 Vui	nerable Cilli	aren Age 0-1	) (IO%)
DisSyr	Leb	PRL	PRS
15,900	9,345 <sup>1</sup>	2,119	318

Focused non-specialised supports

Case management + focused PSS for children at high risk

#### Level 2

Strengthening community and family supports

Awareness; Community-based structured PSS for children; parenting skills

#### **References:**

- Lebanese below poverty line, 37.5%
- All >18 are assumed caregivers
- Lebanese below extreme poverty line 8.3%
- 66% of PRL below poverty line
- 100% of PRS below poverty line
- 10% of 20% of vulnerable children Age 0-17
- 2% of 20% of vulnerable children Age 0-17

215,4/U V	ulnerable (	Caregivers (	20%) 2	
DicSyr	Leh	DRI	DRS	

DisSyr	Leb	PRL	PRS
141,000	46,267 <sup>3</sup>	22,7064	5,496 <sup>5</sup>

#### Level 1

Social considerations in basic services and security

#### 187,000 Vulnerable Children Age 6-17 (20%)

DisSyr	Leb	PRL	PRS
99,000	70,980 <sup>1</sup>	14,929	2,091

### Child Protection LCRP 2016 Budget



Output-1.1: Communities are engaged	29,421,510
Curput-1 1. Communities are engaged	79 47 1 5 10
output 1:1: communities are engaged	

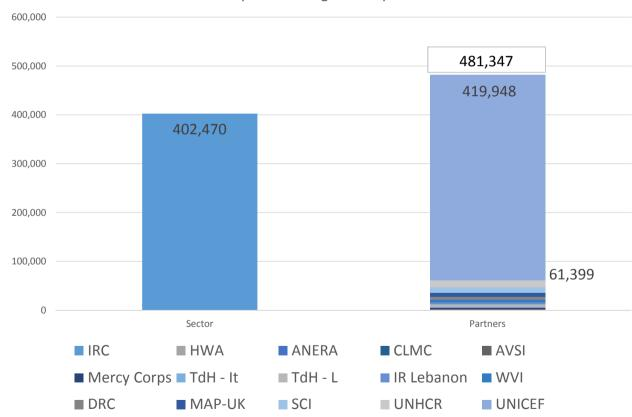
Output-1.2: CP violations are addressed 14,659,100

Output-1.3: National systems are strengthened 4,042,500

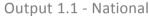
48,123,110

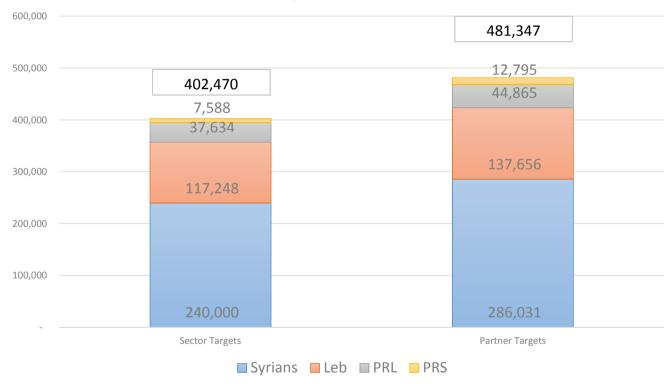




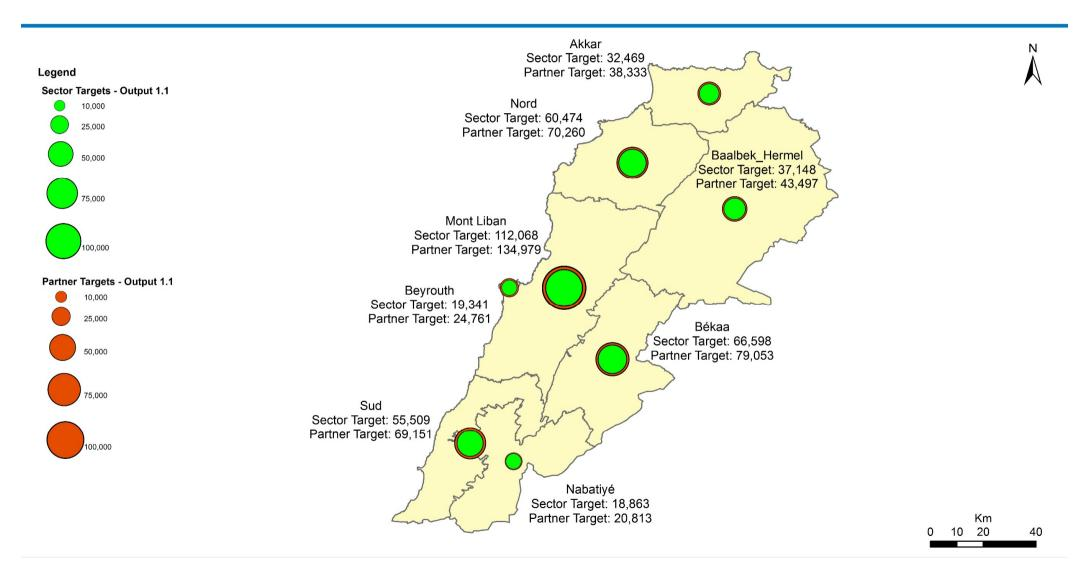






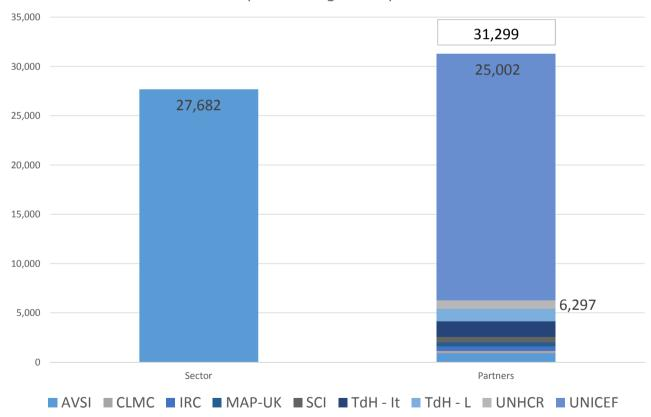




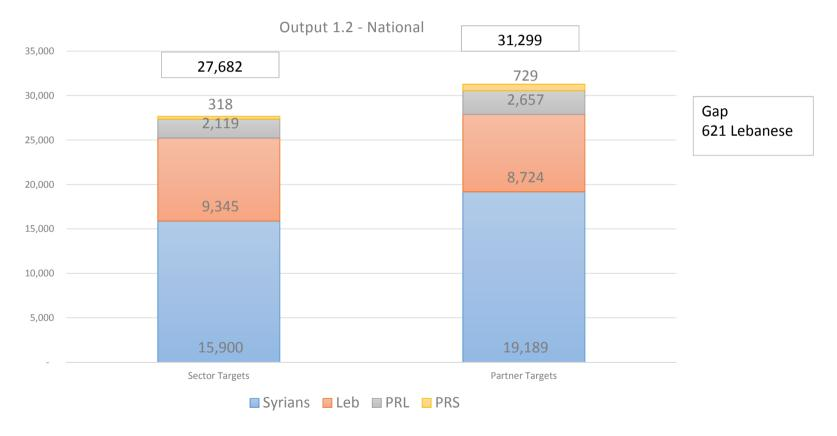







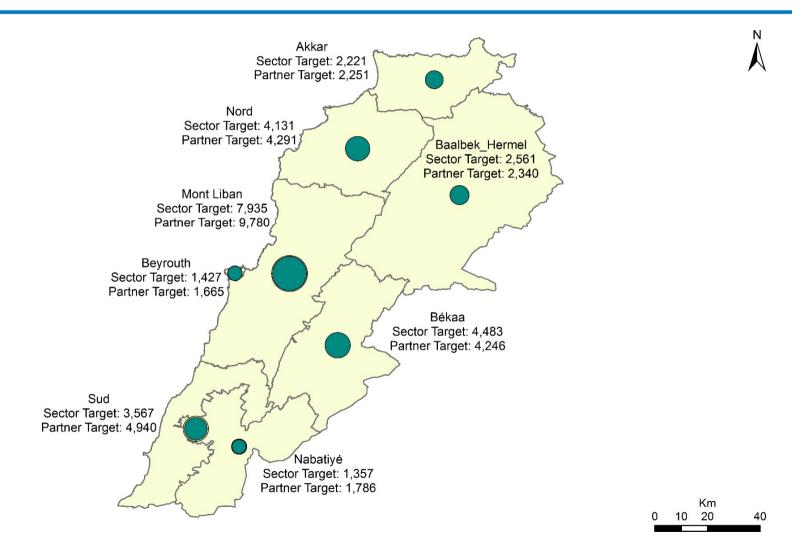






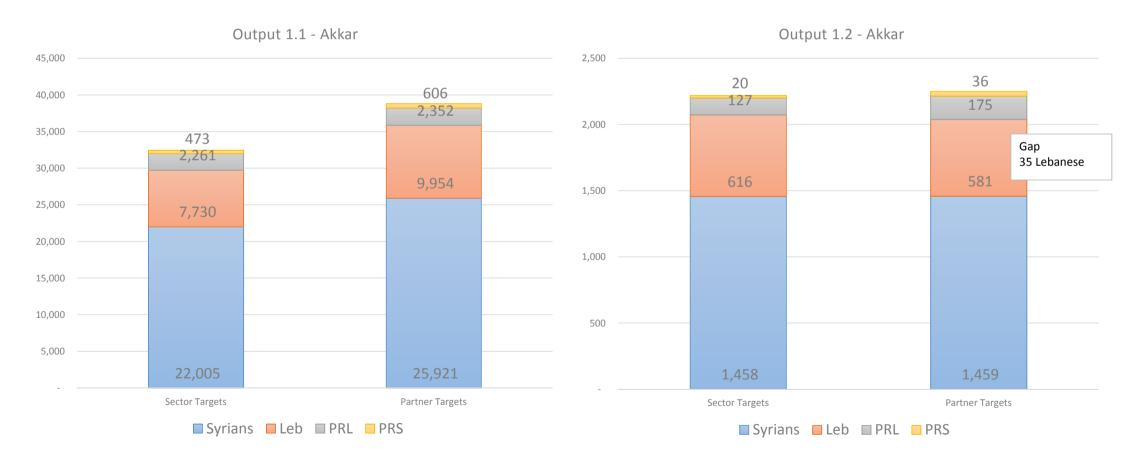






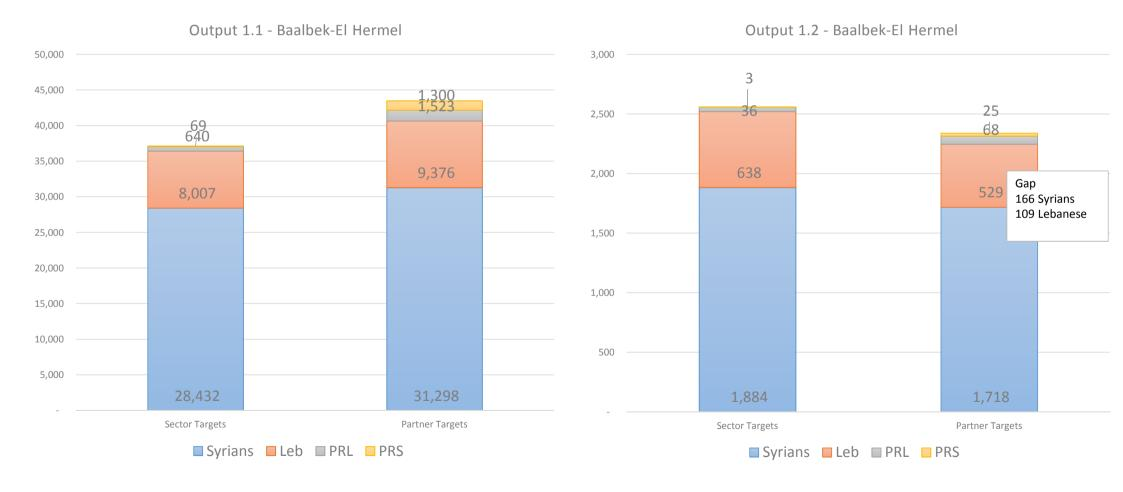
#### Child Protection LCRP 2016 Comparison of Sector and Partner Targets in Field Working Group – Akkar Group





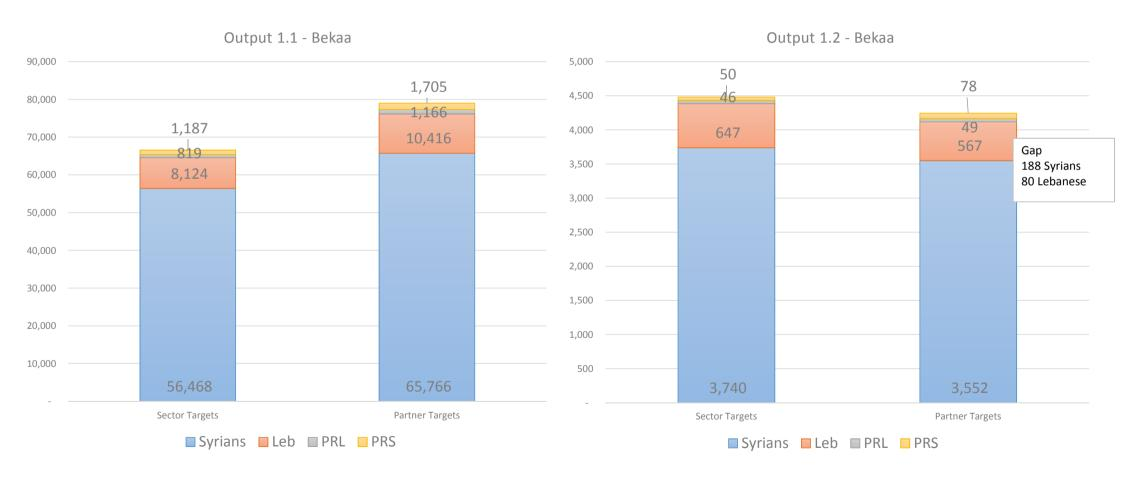
#### Child Protection LCRP 2016 Comparison of Sector and Partner Targets in Field Working Group – Bekaa Group





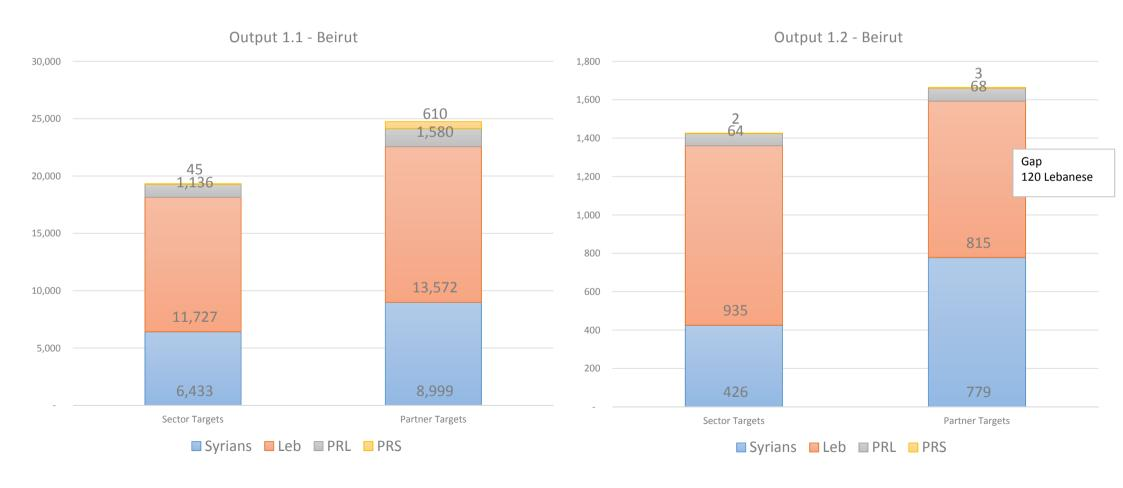
## Child Protection LCRP 2016 Comparison of Sector and Partner Targets in Field Working Group – Bekaa Group





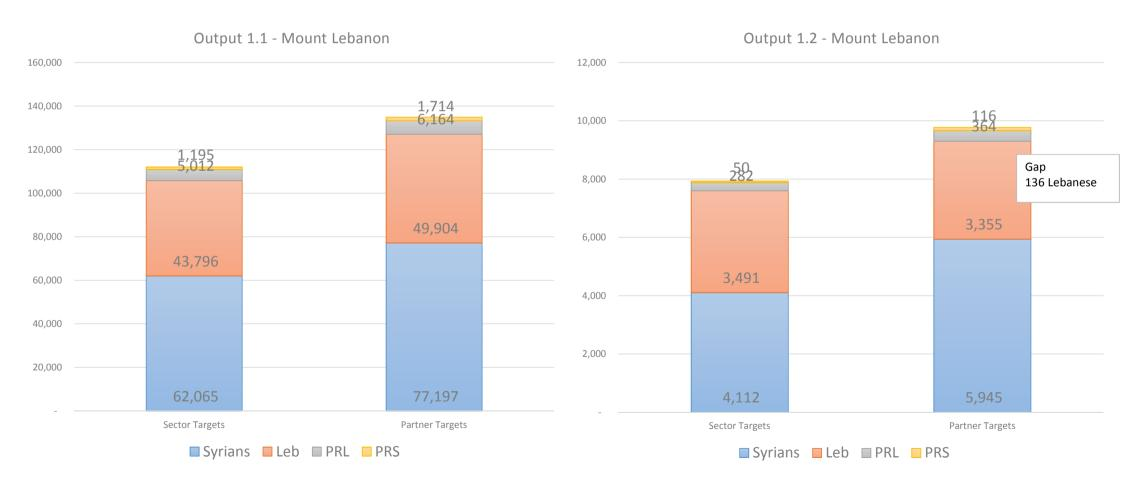
## Child Protection LCRP 2016 Comparison of Sector and Partner Targets in Field Working Group – Beirut Mt. Lebanon Group





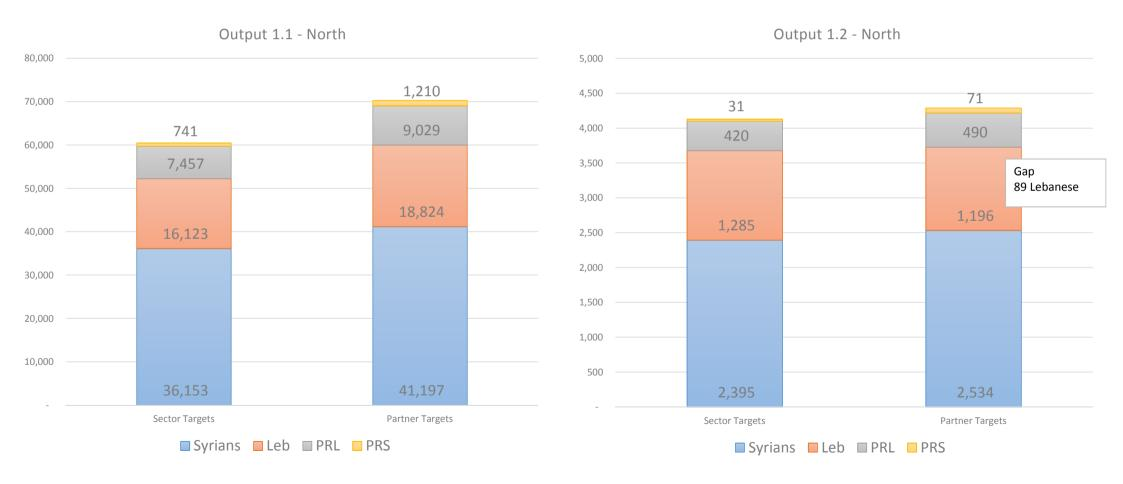
## Child Protection LCRP 2016 Comparison of Sector and Partner Targets in Field Working Group – Beirut Mt. Lebanon Group





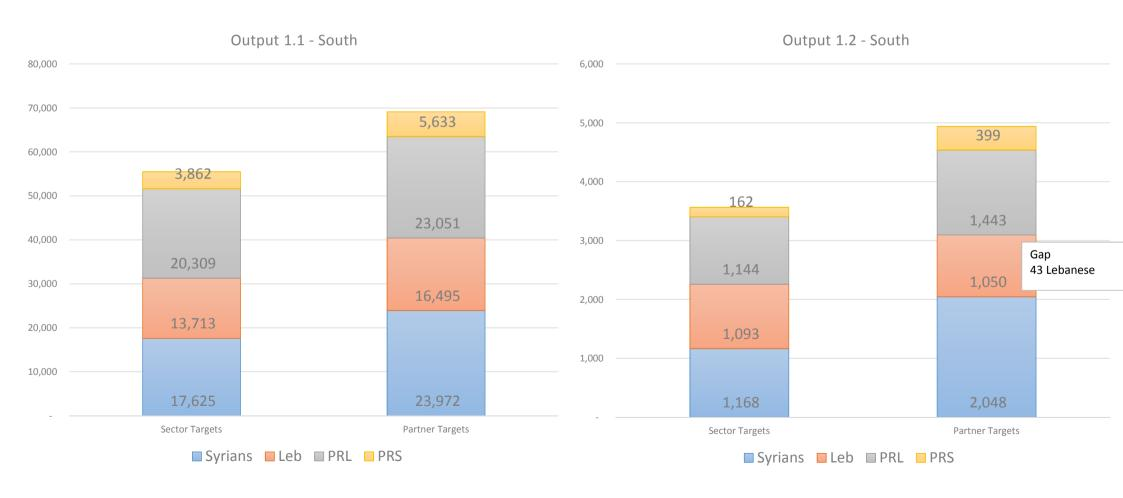
## Child Protection LCRP 2016 Comparison of Sector and Partner Targets in Field Working Group – North Group





#### Child Protection LCRP 2016 Comparison of Sector and Partner Targets in Field Working Group – South Group





## Child Protection LCRP 2016 Comparison of Sector and Partner Targets in Field Working Group – South Group



