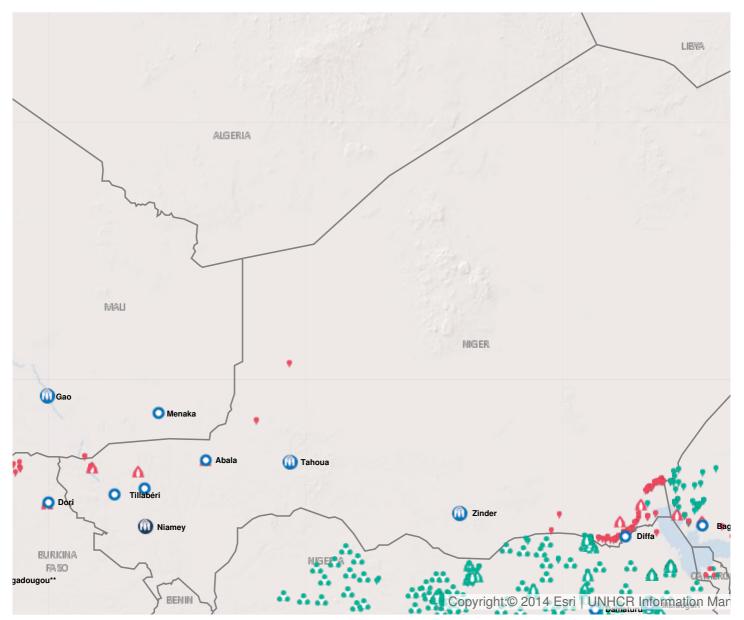


# 2017 Planning summary

Downloaded on 2/12/2016

## Operation: Niger

### Location



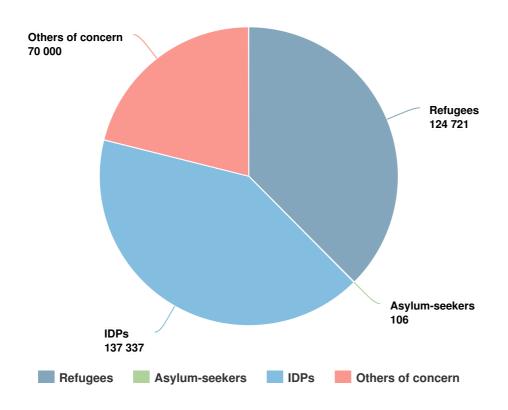
Latest update of camps and office locations 21 Nov 2016. By clicking on the icons on the map, additional information is displayed.

# People of Concern

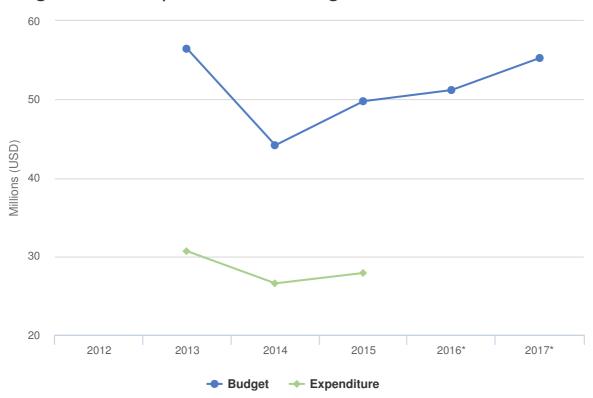
### **INCREASE IN**

125% 2015

| 2015 | 332,164 |
|------|---------|
| 2014 | 147,936 |
| 2013 | 92,911  |



#### Budgets and Expenditure for Niger



#### Working environment

The protection environment in Niger is favorable, with UNHCR and authorities of Niger having developed a constructive working relationship in the search for solutions to displacement.

Malian refugees are gradually being included in national structures for the provision of basic services. A pilot urbanization project that enables refugees to settle outside of camps is ongoing.

In the Diffa region, the government authorities are playing a central coordination role. They are also supporting an urbanization programme to allow refugees to gain access to land.

Regarding mixed migration, the authorities of Niger are also engaged in improving the legal framework for asylum.

#### **Key priorities**

In 2017, UNHCR's operation in Niger will focus on:

- working towards "responsible disengagement" in response to the Mali situation, and transforming camps into sustainable settlements. This approach will be coupled with an effort to replace in-kind assistance with cash-based interventions and targeted assistance;
- in the Diffa situation, ensuring efficient protection monitoring, strengthening the capacity of the authorities, and reinforcing long-term interventions, through the provision of gas as well as through urbanization;
- with respect to mixed migration, ensuring that persons in need of international protection are identified and given adequate access to asylum mechanisms in Niger.

A shortfall in funding would hinder self-reliance among refugees and would preclude the inclusion of Malian refugees in local structures. Also, due to the increasing number of people in the camps, access to water will be limited, and construction undertaken as part of the urbanization project will be hampered.

## 2017 Revised Budget for Niger | USD

The following table presents the revised budget for this operation broken down at the objective level. Resource allocation at the objective level is subject to change during the course of the year as the operational situation evolves and priorities shift.

|   | Pillar 1<br>Refugee<br>programme | Pillar 2<br>Stateless<br>programme | Pillar 4<br>IDP<br>projects | Total      |
|---|----------------------------------|------------------------------------|-----------------------------|------------|
| Favourable Protection Environment         |                                  |                                    |                             |            |
| Law and policy                            | 1,071,809                        | 0                                  | 0                           | 1,071,809  |
| Administrative Institutions and Practice  | 306,820                          | 0                                  | 0                           | 306,820    |
| Legal remedies and legal assistance       | 410,697                          | 0                                  | 0                           | 410,697    |
| Sub                                       | ototal 1,789,326                 | 0                                  | 0                           | 1,789,326  |
| Fair Protection Processes and Docume      | entation                         |                                    |                             |            |
| Reception conditions                      | 1,930,653                        | 0                                  | 0                           | 1,930,653  |
| Identification of statelessness           | 0                                | 329,862                            | 0                           | 329,862    |
| Registration and profiling                | 1,182,087                        | 0                                  | 0                           | 1,182,087  |
| Status determination                      | 580,968                          | 0                                  | 0                           | 580,968    |
| Individual documentation                  | 112,635                          | 355,549                            | 0                           | 468,184    |
| Civil status documentation                | 889,795                          | 0                                  | 0                           | 889,795    |
| Sub                                       | ototal 4,696,139                 | 685,411                            | 0                           | 5,381,550  |
| Security from Violence and Exploitation   | n                                |                                    |                             |            |
| Protection from effects armed conflict    | 1,660,697                        | 0                                  | 0                           | 1,660,697  |
| SGBV prevention and response              | 2,161,066                        | 0                                  | 0                           | 2,161,066  |
| Child protection                          | 1,068,650                        | 0                                  | 0                           | 1,068,650  |
| Sub                                       | ototal 4,890,413                 | 0                                  | 0                           | 4,890,413  |
| <b>Basic Needs and Essential Services</b> |                                  |                                    |                             |            |
| Health                                    | 4,109,038                        | 0                                  | 0                           | 4,109,038  |
| Nutrition                                 | 767,805                          | 0                                  | 0                           | 767,805    |
| Water                                     | 3,361,115                        | 0                                  | 0                           | 3,361,115  |
| Sanitation and hygiene                    | 2,421,395                        | 0                                  | 0                           | 2,421,395  |
| Shelter and infrastructure                | 3,777,999                        | 0                                  | 823,429                     | 4,601,427  |
| Energy                                    | 3,089,798                        | 0                                  | 0                           | 3,089,798  |
| Basic and domestic and hygiene Items      | 2,342,532                        | 0                                  | 996,857                     | 3,339,390  |
| Services for persons with specific needs  | 588,417                          | 0                                  | 0                           | 588,417    |
| Education                                 | 3,002,164                        | 0                                  | 0                           | 3,002,164  |
| Sub                                       | ototal 23,460,263                | 0                                  | 1,820,286                   | 25,280,549 |

|   | Pillar 1<br>Refugee<br>programme | Pillar 2<br>Stateless<br>programme | Pillar 4<br>IDP<br>projects | Total      |
|---|----------------------------------|------------------------------------|-----------------------------|------------|
| Community Empowerment and Self Reliance         |                                  |                                    |                             |            |
| Community mobilization                          | 782,635                          | 0                                  | 0                           | 782,635    |
| Co-existence with local communities             | 176,368                          | 0                                  | 707,247                     | 883,615    |
| Self-reliance and livelihoods                   | 6,449,023                        | 0                                  | 0                           | 6,449,023  |
| Subtotal  | 7,408,026                        | 0                                  | 707,247                     | 8,115,273  |
| Durable Solutions                               |                                  |                                    |                             |            |
| Voluntary return                                | 2,066,827                        | 0                                  | 0                           | 2,066,827  |
| Integration                                     | 122,635                          | 0                                  | 0                           | 122,635    |
| Resettlement                                    | 122,635                          | 0                                  | 0                           | 122,635    |
| Subtotal  | 2,312,098                        | 0                                  | 0                           | 2,312,098  |
| Leadership, Coordination and Partnerships       |                                  |                                    |                             |            |
| Coordination and partnerships                   | 188,390                          | 0                                  | 0                           | 188,390    |
| Camp management and coordination                | 2,769,795                        | 0                                  | 663,006                     | 3,432,801  |
| Donor relations                                 | 233,483                          | 0                                  | 0                           | 233,483    |
| Subtotal  | 3,191,668                        | 0                                  | 663,006                     | 3,854,673  |
| Logistics and Operations Support                |                                  |                                    |                             |            |
| Supply chain and logistics                      | 1,880,498                        | 0                                  | 0                           | 1,880,498  |
| Operations management, coordination and support | 1,663,110                        | 0                                  | 106,292                     | 1,769,403  |
| Subtotal  | 3,543,609                        | 0                                  | 106,292                     | 3,649,901  |
| 2017 Revised Budget                             | 51,291,542                       | 685,411                            | 3,296,830                   | 55,273,783 |