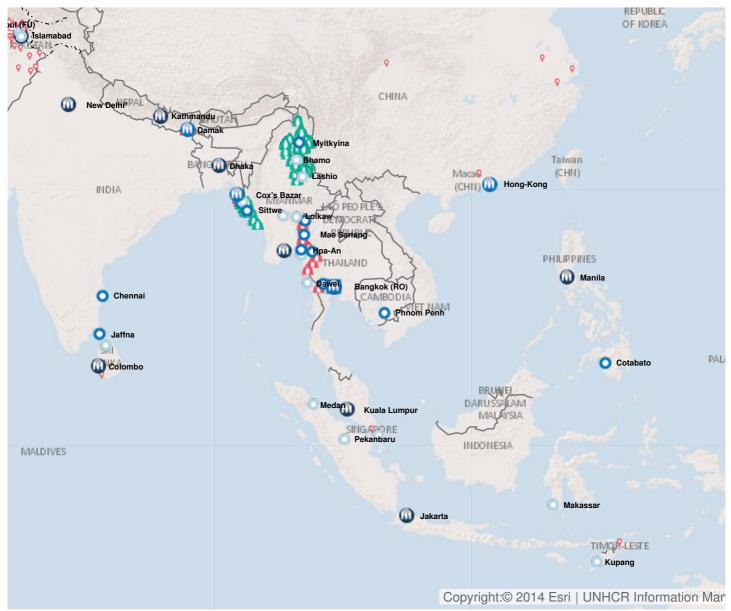


2016 End-year report

Downloaded on 16/6/2017

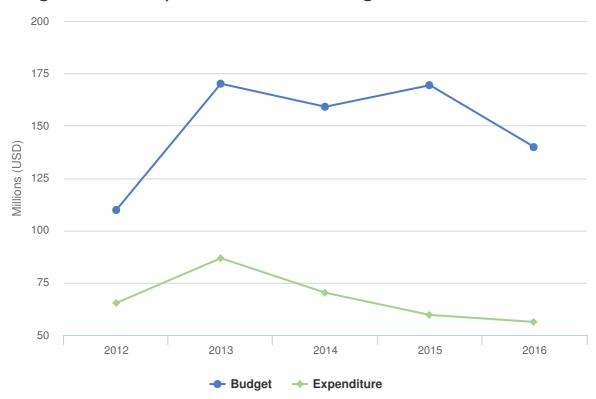
Subregion: South East Asia

| Bangladesh | Brunei Darussalam | Cambodia | Indonesia |Lao People's Democratic Republic | Malaysia | Mongolia | Myanmar | Philippines | Singapore | Thailand | Timor-Leste | Viet Nam |

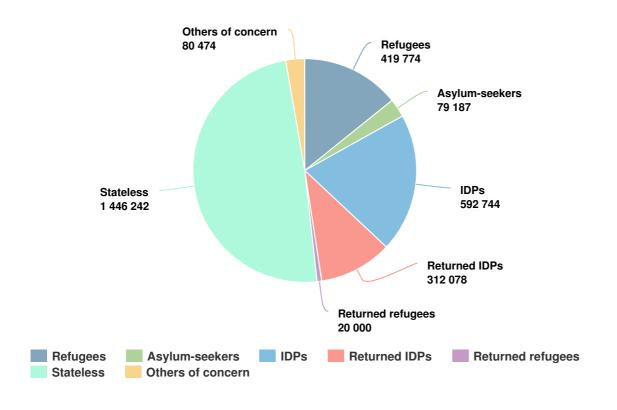


Latest update of camps and office locations 21 Nov 2016.

Budgets and Expenditure in Subregion South East Asia



People of Concern - 2016 [projected]



The overview of the 2016 report for this subregion will be uploaded and available shortly.						

2016 Voluntary Contributions to South East Asia | USD

Earmarking / Donor	Pillar 1 Refugee programme	Pillar 2 Stateless programme	Pillar 4 IDP projects	All pillars	Total
South East Asia overall					
Private donors in Singapore	14,612	0	0	0	14,612
United States of America	0	0	0	23,594,400	23,594,400
South East Asia overall subtotal	14,612	0	0	23,594,400	23,609,012
Bangladesh					
Canada	0	0	0	187,266	187,266
European Union	2,301,913	0	0	0	2,301,913
Private donors in Japan	83,625	0	0	0	83,625
Private donors in the Netherlands	843,198	0	0	0	843,198
Private donors in the United Kingdom of Great Britain and Northern Ireland	50,000	0	0	0	50,000
United States of America	464,133	0	0	0	464,133
Bangladesh subtotal	3,742,869	0	0	187,266	3,930,135
Indonesia					
PRIV DONORS INDONESIA	95,300	0	0	0	95,300
Indonesia subtotal	95,300	0	0	0	95,300
Malaysia					
Australia	867,407	0	0	0	867,407
Japan	916,506	0	0	0	916,506
Private donors in Japan	578,572	0	0	0	578,572
Private donors in Qatar	692,896	0	0	0	692,896
Private donors in Singapore	1,720	0	0	0	1,720
Private donors in the United Arab Emirates	88,000	0	0	0	88,000
Turkey	700,000	0	0	0	700,000
UNAIDS	0	0	0	85,600	85,600
United States of America	535,811	0	0	0	535,811
Malaysia subtotal	4,380,912	0	0	85,600	4,466,512
Myanmar					
Canada	0	0	0	374,532	374,532

Earmarking / Donor	Pillar 1 Refugee programme	Pillar 2 Stateless programme	Pillar 4 IDP projects	All pillars	Total
Common Humanitarian Fund Sudan	0	0	999,465	0	999,465
European Union	0	121,178	466,025	545,300	1,132,503
France	0	0	200,000	0	200,000
Germany	0	0	1,132,503	0	1,132,503
Italy	0	61,764	221,683	0	283,447
Japan	0	474,809	1,454,104	1,416,335	3,345,248
Luxembourg	0	0	0	274,725	274,725
Private donors in Germany	0	0	0	326,945	326,945
Private donors in Italy	0	0	0	11	11
Private donors in Japan	0	0	74,623	0	74,623
Private donors in Myanmar	0	0	2,308	0	2,308
Private donors in the United States of America	0	0	25	0	25
Switzerland	0	0	609,756	0	609,756
Myanmar subtotal	0	657,751	5,160,492	2,937,848	8,756,091
Philippines					
Private donors in Canada	0	0	7,161	0	7,161
Philippines subtotal	0	0	7,161	0	7,161
Thailand					
European Union	335,196	0	0	0	335,196
		U	U		,
Luxembourg	0	0	0	274,725	274,725
Luxembourg Private donors in Thailand	•			274,725 0	
	0	0	0	·	274,725
Private donors in Thailand	3,599,007	0	0	0	274,725 3,599,007
Private donors in Thailand Switzerland	0 3,599,007 302,725	0 0	0 0	0	274,725 3,599,007 302,725
Private donors in Thailand Switzerland Thailand subtotal	0 3,599,007 302,725	0 0	0 0	0	274,725 3,599,007 302,725
Private donors in Thailand Switzerland Thailand subtotal Thailand Regional Office	0 3,599,007 302,725 4,236,927	0 0 0	0 0 0	0 0 274,725	274,725 3,599,007 302,725 4,511,652

Note: