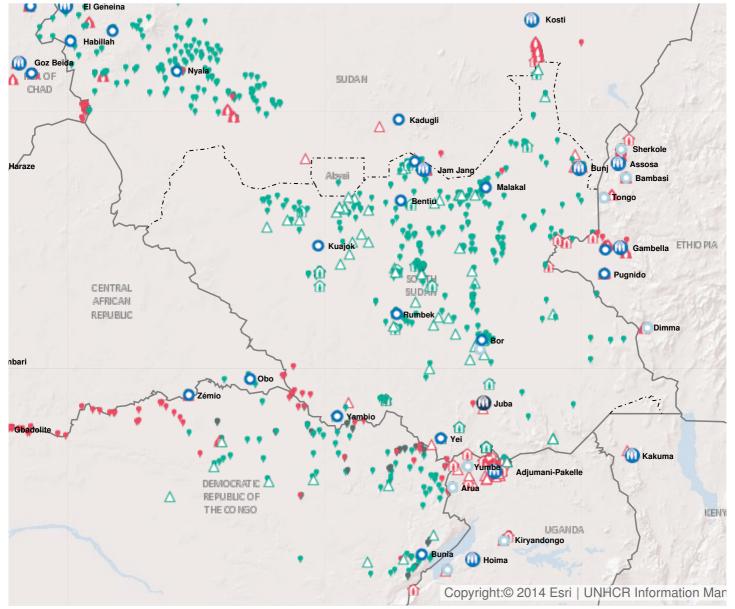


2016 Planning summary

Downloaded on 21/11/2016

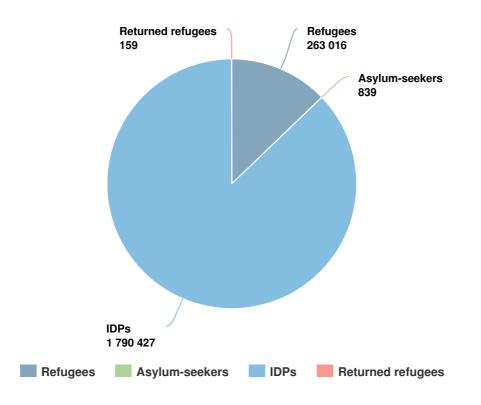
Operation: South Sudan

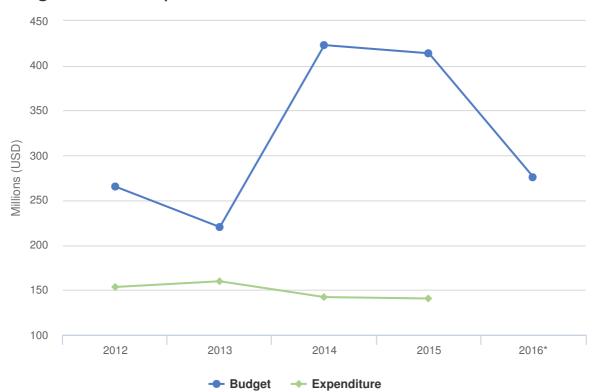
Location



Latest update of camps and office locations 13 Jan 2016. By clicking on the icons on the map, additional information is displayed.

People of Concern DECREASE IN 2% 2015	
2015	2,054,441
2014	2,093,729
2013	561,117





Budgets and Expenditure for South Sudan

Since the outbreak of violence in December 2013, fighting has continued, especially in Unity, Upper Nile and Jonglei states, resulting in recurrent population displacement within the country and beyond. An IASC system-wide level 3 emergency declared in February 2014 remains in effect until the end of November 2015, when the situation in the country will be reviewed. By August 2015, the crisis had adversely affected over 265,000 refugees in the country, particularly those in the conflict-affected Upper Nile and Unity States.

While peace efforts continue, the humanitarian needs of an estimated 1.5 million internally displaced persons (IDPs) remain considerable, and protection concerns persist. Many parts of the country are difficult to access due to insecurity, poor road conditions and the long rainy season. UNHCR and partners have therefore endeavoured to pre-position NFI stocks.

UNHCR's engagement in the IDP operation is being strategically realigned, in light of the operational reality and implementation capacity. The emergency shelter/NFI cluster will focus on addressing gaps identified through protection monitoring outside of IDP sites, rather than on the previous comprehensive approach. This operational adjustment, together with a lower population planning figure of 120,000 for 2016 (compared to 2015), has led to a reduction in estimated budgetary requirements for the South Sudan operation in 2016 and 2017.

In this context, UNHCR, in cooperation with the South Sudanese Commission for Refugee Affairs and operational partners, will continue to provide protection and multi-sectoral assistance for refugees, including emergency response, while ensuring effective leadership and coordination of the refugee response in the country. Increased attention will be placed on refugees' self-reliance, including through new initiatives to promote livelihoods. Peaceful coexistence between host communities and refugees will be promoted. As part of inter-agency humanitarian efforts, UNHCR will also provide protection and assistance to IDPs through cluster coordination (Protection and CCCM) and protection delivery, especially in hard-to-reach areas.

2016 Original Budget for South Sudan | USD

The following table presents the original budget for this operation broken down at the objective level. Resource allocation at the objective level is subject to change during the course of the year as the operational situation evolves and priorities shift. The current budget by pillar, reflected in the bottom line of this table, is updated on a monthly basis and is replaced by the final budget at year-end.

	Pillar 1 Refugee programme	Pillar 2 Stateless programme	Pillar 4 IDP projects	Total		
Favourable Protection Environment						
Law and policy	2,589,059	2,538,862	1,241,974	6,369,895		
Public attitudes towards persons of concern	769,375	0	0	769,375		
Subtotal	3,358,434	2,538,862	1,241,974	7,139,270		
Fair Protection Processes and Documentation						
Registration and profiling	3,392,260	0	2,365,308	5,757,568		
Status determination	1,054,706	0	0	1,054,706		
Individual documentation	2,058,375	2,256,931	0	4,315,306		
Subtotal	6,505,341	2,256,931	2,365,308	11,127,580		
Security from Violence and Exploitation						
Protection from crime	1,485,457	0	0	1,485,457		
Protection from effects armed conflict	0	0	5,346,480	5,346,480		
SGBV prevention and response	6,213,171	0	8,802,159	15,015,330		
Child protection	5,120,852	0	0	5,120,852		
Subtotal	12,819,479	0	14,148,639	26,968,118		
Basic Needs and Essential Services						
Health	11,395,312	0	0	11,395,312		
Reproductive health and HIV/ Aids response	3,604,389	0	0	3,604,389		
Nutrition	4,588,695	0	0	4,588,695		
Food security	1,138,615	0	0	1,138,615		
Water	9,504,615	0	0	9,504,615		
Sanitation and hygiene	7,795,531	0	0	7,795,531		
Shelter and infrastructure	19,957,508	0	28,250,615	48,208,123		
Basic and domestic and hygiene Items	12,657,233	0	23,105,615	35,762,848		
Services for persons with specific needs	2,703,938	0	4,749,497	7,453,435		
Education	17,509,803	0	0	17,509,803		
Subtotal	90,855,637	0	56,105,728	146,961,365		

Community Empowerment and Self Reliance

	Pillar 1 Refugee programme	Pillar 2 Stateless programme	Pillar 4 IDP projects	Total
Community mobilization	2,589,519	(3,126,688	5,716,207
Co-existence with local communities	6,026,750	(4,825,308	10,852,058
Natural resources and shared environment	1,955,244	() 0	1,955,244
Self-reliance and livelihoods	6,029,907	() 0	6,029,907
Subtotal	16,601,419	(7,951,995	24,553,415
Durable Solutions				
Voluntary return	2,753,447	(0 0	2,753,447
Integration	1,077,993	(0 0	1,077,993
Subtotal	3,831,440	(0	3,831,440
Leadership, Coordination and Partnerships				
Coordination and partnerships	0	(2,784,409	2,784,409
Camp management and coordination	4,718,722	(2,659,757	7,378,479
Donor relations	1,198,750	() 0	1,198,750
Subtotal	5,917,472	(5,444,166	11,361,638
Logistics and Operations Support				
Supply chain and logistics	18,315,282	(11,536,983	29,852,265
Operations management, coordination and support	9,553,248	(4,217,874	13,771,122
Subtotal	27,868,530	(15,754,858	43,623,387
2016 Original Budget	167,757,752	4,795,794	103,012,668	275,566,213
Increase / Decrease	102,000	() 0	102,000
2016 Current Budget	167,859,752	4,795,794	103,012,668	275,668,213