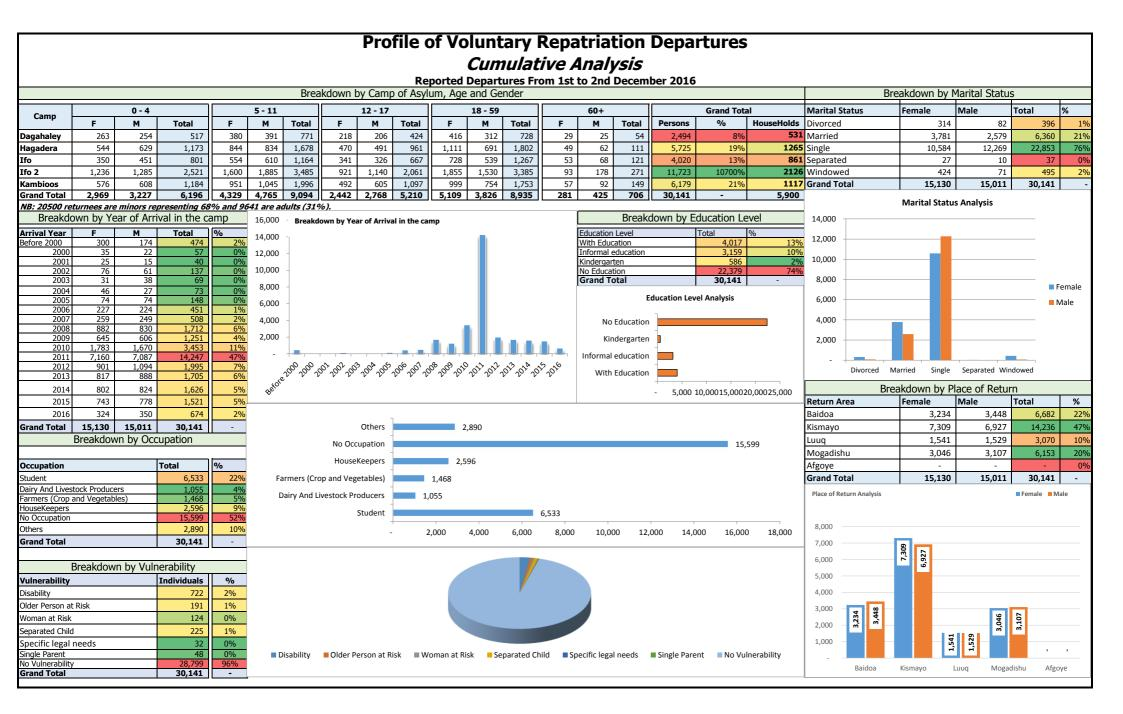
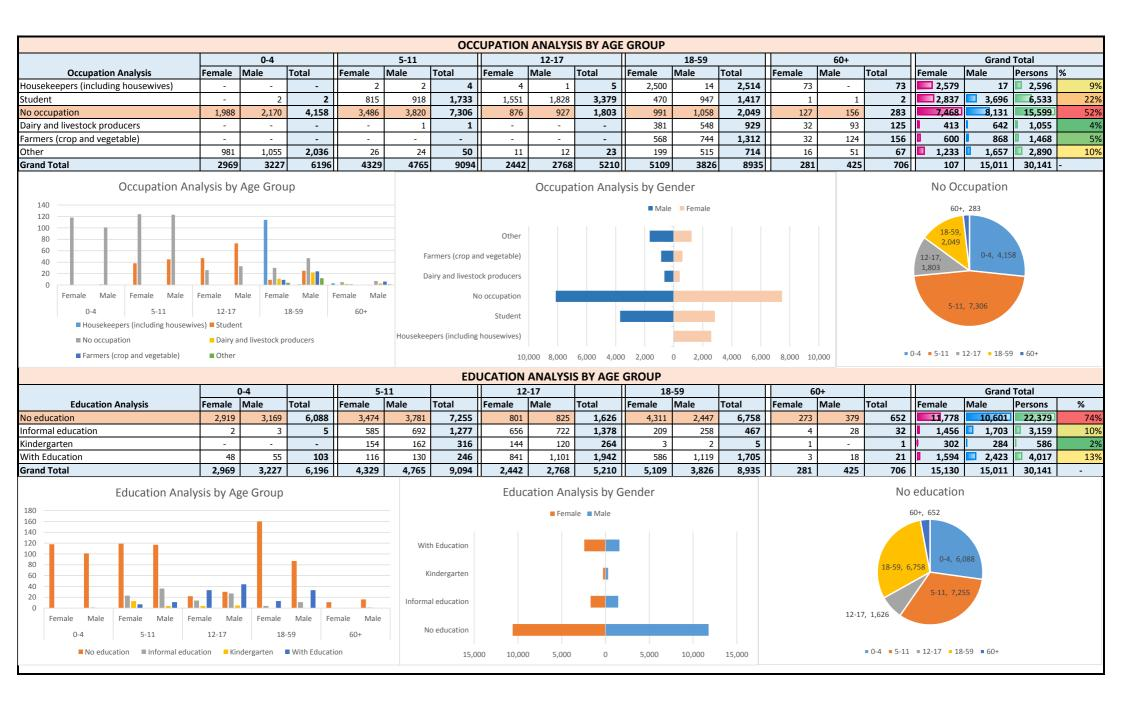
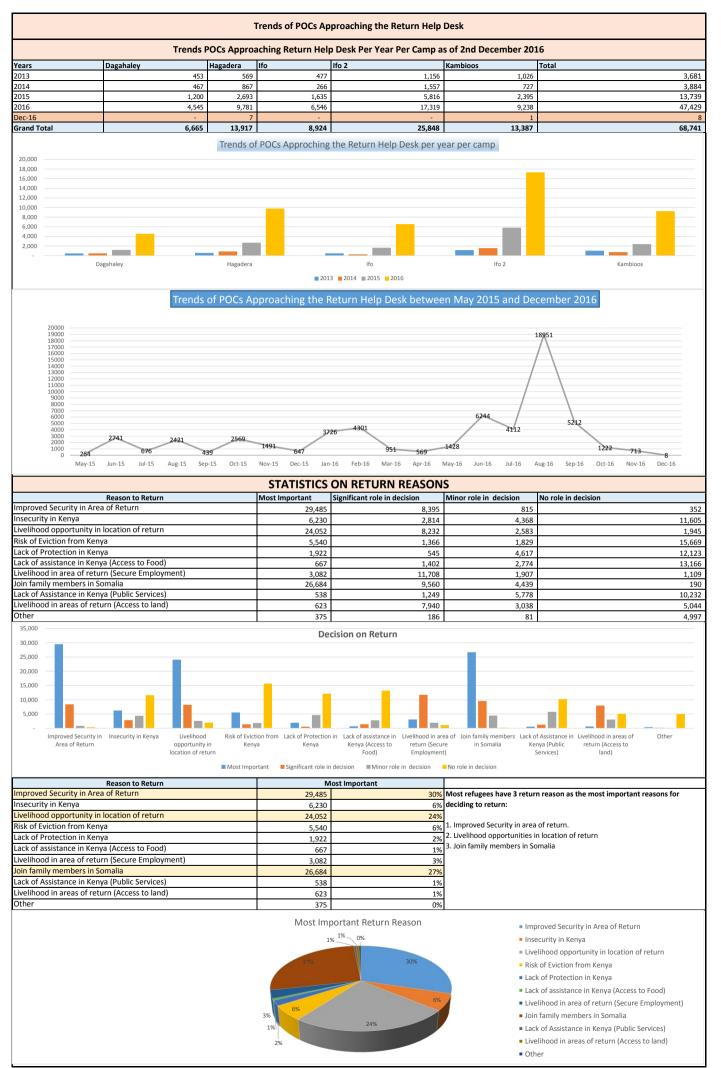


WEEKLY UPDATE | Voluntary Repatriation of Somali Refugees From Kenya. 2016 DEPARTURES FROM KENYA **2016 DADAAB SUMMARY CONVOYS SUMMARY** CUMULATIVE DEPARTURES FROM DADAAB CUMULATIVE DEPARTURES FROM KENYA 99 **ROAD CONVOYS** Details Totals ndividuals Location Location Location Year Female Male Total No. of Households 5,900 Dadaab 30,141 Dadaab 2014 255 230 485 FLIGHTS 191 36,242 No. of Individuals 30,141 Nairobi 24 Nairobi 2015 2,862 2,754 5,616 Mogadishu 164 No. of Females 2 15,130 Kakuma 485 2016 15,130 15,011 30,141 9 Kakuma 485 No. of Males 15,011 Kismayu 30.650 Total 18.247 17.995 36,242 18 Grand Total Grand Total 36.751 No. of Special Needs 1.342 Baidoa Cumulative departure trends from Dadaab 2016 Departures from Kenya 35,000 35,000 30,141 30,141 30,000 30,000 25,000 25,000 20.000 20,000 15.011 15 130 15,000 15,000 10.000 5,616 10,000 5,000 2,754 485 255 230 5,000 485 24 2016 2014 2015 Female Male ---- Tota Dadaab Nairobi Kakuma Year of Arrival Male Female Areas of Return in Somalia Departures from Refugee Camps in Dadaab. Mogadishu 2016 350 324 Baidoa 2015 778 743 2014 824 802 📕 Luug 6,153 14,236 2013 888 817 Kismayo 2012 1,094 901 2011 7,087 7,160 2010 1,670 1,783 6,682 2009 606 645 3,070 <2009 1,714 1,955 8,508,007,507,006,506,008,506,009,508,009,502,002,502,000,502,000,500,00500 0 501,000,502,002,503,008,504,004,505,005,506,006,505,000,502,002,502,000,500,000,0 Dagahaley Hagadera Ifo Ifo 2 Kambioos **Education Analysis** Cases of people with special Needs **Occupation Analysis** Male Female Female Male Female Male Other 378 11,84 344 10,665 Farmers (crop and vegetable) Dairy and livestock producers 41 No occupation 7,468 125 124 103 100 3.696 Student 43 5 21 11 2 83 2,359 1,703 Disability Older person at Specific legal and 17 302 284 1,531 Woman at Risk Unaccompanied or Single parent 1.456 Housekeepers risk separated child physical protection No education Informal education Kindergarten With Education needs 1,000 3,000 4,000 5,000 6,000 7,000 8,000 9,000 2,000 Source: UNHCR S.O Dadaab (ProGres) Mr. Arshad Milad: milada@unhcr.org Mr. Enock Sosthenes: sosthene@unchr.org Ms. Florence Lloyd: lloyd@unhcr.org Mr. Andrew Mutua: mutuaa@unhcr.org Contacts:







		Return	Help Desk S	tatistics Per	Camp for th	ose willing	to Return a	s of 2nd Dec	ember 20	16			
Camp	0 - 4 Years		5 - 11 Years		12 -17 Years		18 - 59 Years		60 + Years				
	Female	Male	Female	Male	Female	Male	Female	Male	Female	Male	Total	%	
Dagahaley	239	209	403	415	216	235	554	399	45	37	2,752	10%	
Hagadera	463	504	733	821	453	536	1,193	928	105	90	5,826	20%	
Ifo	291	337	487	493	296	323	719	522	72	71	3,611	13%	
Ifo 2	818	876	1,380	1,606	903	1,219	2,454	1,810	191	225	11,482	40%	
Kambioos	340	420	690	735	393	567	811	678	70	71	4,775	17%	
Grand Total	2,151	2,346	3,693	4,070	2,261	2,880	5,731	4,337	483	494	28,446	-	
3,000 2,500 2,000 1,500 1,000 500 - Female	Male	Femal			emale	Male	Female	Ma		Female	Male	 Dagahaley Hagadera Ifo Ifo 2 Kambiaas 	
0 - 4 Y			5 - 11 Years		12 -17 Y			3 - 59 Years		60 + Y		Kambioos	
Place of Return to Somalia					Time of Return to Somalia per Camp								
Is it Area of Origin?					Camp								
Place of Return	Yes	No	Unknown	Total	Return	Period	Dagahaley	Hagadera	lfo	IFO 2	Kambioos	Total	
Kismayo	10,074	10,054	161	20,289	3 Months		2,747	5,819	3,538	11,265	4,746	28,115	
Mogadishu	1,570	1,007	41	2,618	3 to 6 Months		-	7	33	167	21	228	
Baidoa	1,818	2,520	69	4,407	In one year period		-	-	-	11	-	11	
Dinsor	56	2	-	58	Other		5	-	40	39	8	92	
Luuq	148	254	9	411	Grand Total		2,752	5,826	3,611	11,482	4,775	28,446	
Belet Hawa	13	-	5	18			_,			,	.,		
Buale	83	9	5	97									
Other	411	128	9	548	<u>"Other" Place of Return refers to:</u> Sakow, Bardera, Afmadow, Jamame, El Waq, Jilib, Marka, Afgoye, Belet Weyne, Garbahare, Abduwaq, Wajid, Kurtun Warey, Barbera, Qansah Dere, Jowhar, Bosaso and Galkayo								
Grand Total	14,173	13,974	299	28,446		-			-	-			
Status	Total	From the launch of Return Help Desk in all Dadaab's camps at the end of November 2013; 68,741 PoCs were interviewed and 68,331 among them have expressed											
Total Interviewed	68,741	their intention to repatriate to Somalia. 36,242 Individuals have been repatriated to Somalia as of 2nd December 2016. 3,643 have been inactivated in proGres										n proGres	
Willing to Return	68,331	68,331 database for No-show or spontaneous departure. While 28,446 refugees willing to return (in principle) remain active.											
Not willing to Return	410	410 Despite the relatively high number of refugees who have indicated their willingness to return, some have changed their mind which has impacted the voluntary											
Returnees													
Inactivated	3,643	3 opened for returns, it has not been possible to facilitate the return of refugees going to those areas. This has generated complaints from refugees and may have											
Active	28,446	justified some spontaneous departures. Returns by road to/through Jubbaland have been suspended 28,446											