

Contacts:

Mr. Arshad Milad: milada@unhcr.org

WEEKLY UPDATE | Voluntary Repatriation of Somali Refugees From Kenya.

2016 DEPARTURES FROM KENYA					
Location	Individuals				
Dadaab	27,077				
Nairobi	15				
Kakuma	275				
Grand Total	27,367				

CUMULATIVE DEPARTURES FROM KENYA							
Location	Location						
Dadaab	33,178						
Nairobi	15						
Kakuma	275						
Grand Total	33,468						

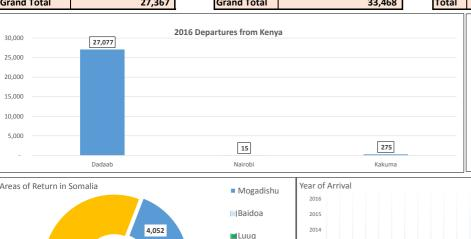
Mr. Enock Sosthenes: sosthene@unchr.org

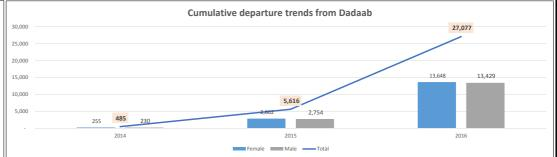
Total	16,765	16,413	33,178
2016	13,648	13,429	27,077
2015	2,862	2,754	5,616
2014	255	230	485
Year	Female	Male	Total

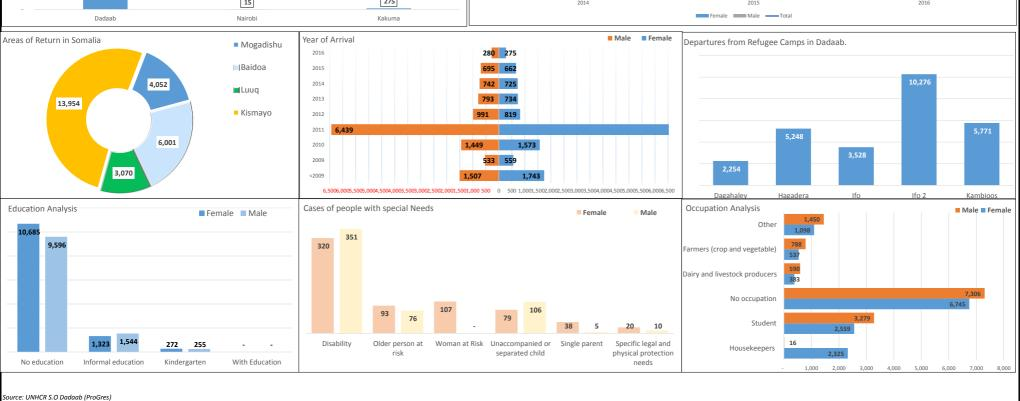
2016 DADAAB SUMMARY					
Details	Totals				
No. of Households	5,248				
No. of Individuals	27,077				
No. of Females	13,648				
No. of Males	13,429				
No. of Special Needs	1,205				

CONVOYS SUMN	1ARY
ROAD CONVOYS	-
FLIGHTS	126
Mogadishu	126
Kismayu	_
Baidoa	-

1/5







Mr. Michel Uwamahoro: uwamahor@unhcr.org

Mr. Andrew Mutua: mutuaa@unhcr.org

Profile of Voluntary Repatriation Departures Cumulative Analysis Reported Departures From 10th to 14th October 2016 Breakdown by Camp of Asylum, Age and Gender Breakdown by Marital Status 12 - 17 18 - 59 60+ Marital Status Male 0 - 4 5 - 11 **Grand Total** Female Total Camp Total Total Total Total М Total Persons HouseHolds Divorced 278 70 348 344 395 638 2254 Married 237 234 471 356 700 201 194 373 265 26 24 50 3,419 2,328 5,747 21% Dagahaley 8% Hagadera 510 580 1,090 783 759 1,542 432 450 882 1,014 616 1,630 47 57 104 5,248 19% 5248 Single 9,546 10,959 20,505 76% 322 401 723 468 546 300 284 584 464 1.102 46 59 105 3,528 3528 Separated 24 10 1.014 638 13% 34 10276 Windowed 1,133 1,398 2,957 80 238 10,276 381 443 Ifo 2 1,108 2,241 1,654 3,052 804 984 1,788 1,645 1,312 158 10700% 62 Kambioos 544 574 1,118 887 967 1,854 455 566 1,021 931 704 1,635 55 88 143 5,771 21% 5771 Grand Total 13,648 13,429 27,077 **Grand Total** 2,721 2,922 5,643 3,880 4,282 8,162 2,192 2,478 4,670 4,601 3,361 7,962 254 386 640 27,077 27,077 **Marital Status Analysis** NB: 18475 returnees are minors representing 68% and 8602 are adults (31%). Breakdown by Year of Arrival in the camp Breakdown by Education Level 12.000 14,000 Breakdown by Year of Arrival in the camp Arrival Year Total Education Level Total 12,000 277 154 431 Vith Education 13% 10,000 2000 21 49 Informal education 11% 10,000 23 12 2001 Kindergarten 8.000 74 59 133 2002 0% No Education 8,000 62 2003 30 32 0% **Grand Total** 27.077 ■ Female 6,000 2004 39 23 62 0% 6,000 **Education Level Analysis** 125 0% 2005 63 62 Male 2006 200 202 402 4,000 4,000 2007 226 223 449 2% No Education 2008 783 719 1,502 6% 2.000 2009 559 533 1,092 4% 2.000 Kindergarten 2010 1,573 1,449 11% Informal education 48% 2011 6,558 6,439 7% 6% 1,810 2012 819 991 Married Single Separated Windowed Divorced With Education 734 793 1,527 2013 2014 725 742 1,467 5% Breakdown by Place of Return 5,000 10,00015,00020,00025,000 2015 662 695 1,357 5% Female Male Total % Return Area 555 3,082 6,001 22% 2016 275 280 2% Baidoa 2,919 13,648 13,429 27,077 7,154 6,800 13,954 52% **Grand Total** Others 2,549 Kismayo Breakdown by Occupation 1.541 1.529 3.070 Luuq No Occupation 14,051 2,034 2,018 4,052 15% Mogadishu HouseKeepers 2.341 Total % Afgoye Occupation 22% Student 5.838 **Grand Total** 13.648 13.429 27,077 Farmers (Crop and Vegetables) 1,325 Dairy And Livestock Producers 4% 973 Place of Return Analysis ■ Female ■ Male Dairy And Livestock Producers Farmers (Crop and Vegetables) 1,325 5% 2,341 HouseKeepers Student 5,838 No Occupation 2,549 9% Others 2.000 4.000 6.000 8.000 10.000 12.000 14.000 16.000 **Grand Total** 27,077 7,000 6,000 Breakdown by Vulnerability 5,000 Vulnerability Individuals % 671 2% 4.000 Disability Older Person at Risk 169 1% 3.000 2,919 Woman at Risk 107 0% 2,000 Separated Child 185 1% Specific legal needs 0% 1,000 43 0% Single Parent ■ Older Person at Risk ■ Woman at Risk ■ Separated Child ■ Specific legal needs ■ Single Parent ■ No Vulnerability No Vulnerability 96% Mogadishu

Grand Total

27,077

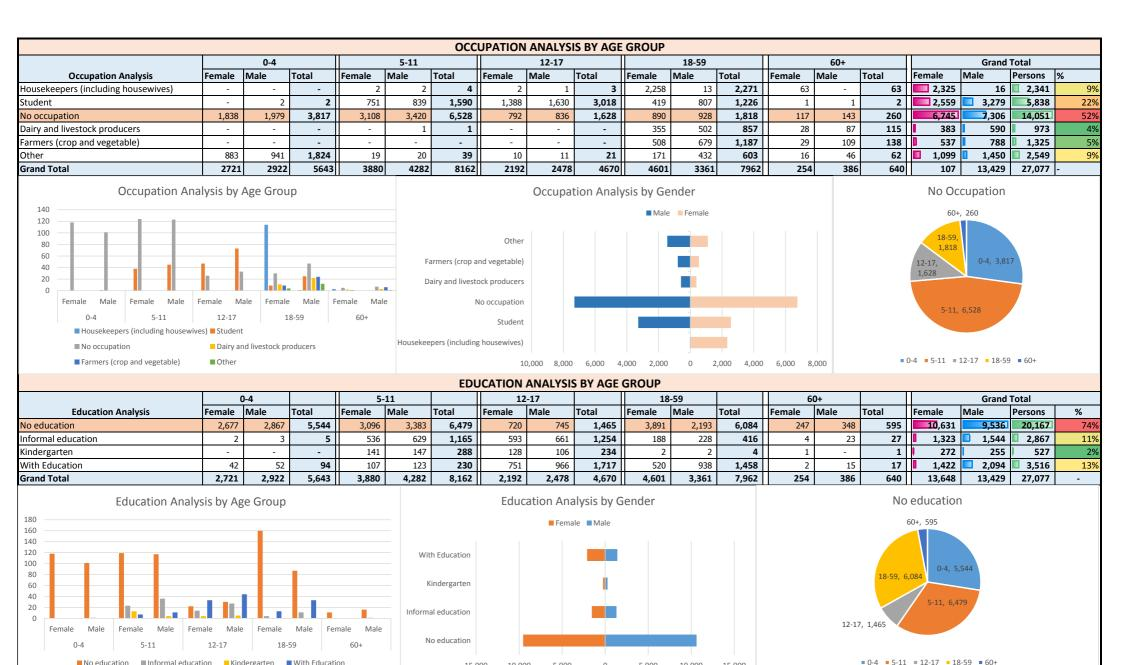
UNHCR SO Dadaab, October 2016 2/5

Baidoa

Kismavo

Luua

Afgoye



15.000

10.000

5.000

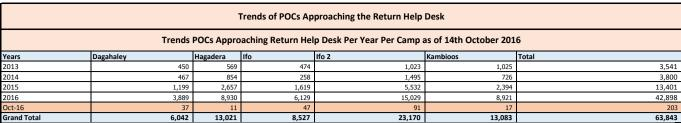
0

5.000

10 000

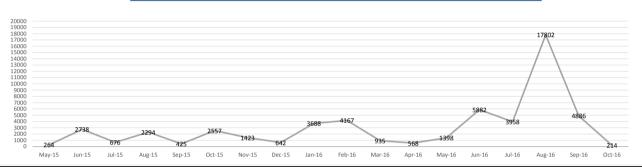
15.000

■ No education ■ Informal education ■ Kindergarten ■ With Education

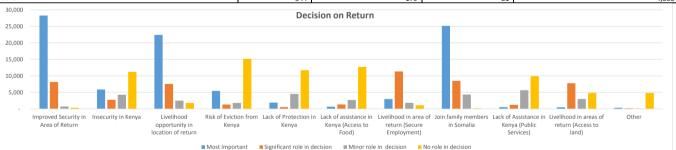








STATISTICS ON RETURN REASONS									
Reason to Return	Most Important	Significant role in decision	Minor role in decision	No role in decision					
Improved Security in Area of Return	28,273	8,139	726	344					
Insecurity in Kenya	5,862	2,738	4,286	11,194					
Livelihood opportunity in location of return	22,400	7,551	2,489	1,808					
Risk of Eviction from Kenya	5,458	1,308	1,804	15,135					
Lack of Protection in Kenya	1,913	532	4,521	11,729					
Lack of assistance in Kenya (Access to Food)	656	1,347	2,707	12,707					
Livelihood in area of return (Secure Employment)	2,969	11,340	1,828	1,086					
Join family members in Somalia	25,142	8,484	4,331	166					
Lack of Assistance in Kenya (Public Services)	502	1,208	5,654	9,867					
Livelihood in areas of return (Access to land)	486	7,766	2,998	4,796					
Other	344	179	81	4,808					
20.000									



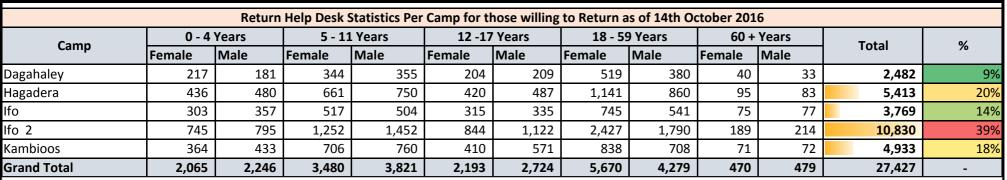
Reason to Return	M	lost Important	
Improved Security in Area of Return	28,273	30%	Most refugees have 3 return reason as the most important reasons for
Insecurity in Kenya	5,862	6%	deciding to return:
Livelihood opportunity in location of return	22,400	24%	
Risk of Eviction from Kenya	5,458	6%	Improved Security in area of return.
Lack of Protection in Kenya	1,913	2%	2. Livelihood opportunities in location of return
Lack of assistance in Kenya (Access to Food)	656	1%	3. Join family members in Somalia
Livelihood in area of return (Secure Employment)	2,969	3%	
Join family members in Somalia	25,142	27%	
Lack of Assistance in Kenya (Public Services)	502	1%	
Livelihood in areas of return (Access to land)	486	1%	
Other	344	0%	

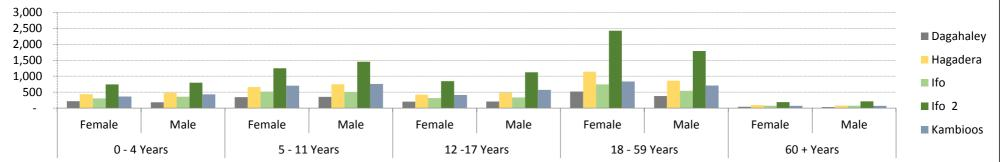


- Improved Security in Area of Return
- Insecurity in Kenya
- Livelihood opportunity in location of return
- Risk of Eviction from Kenya
- Lack of Protection in Kenya
- Lack of assistance in Kenya (Access to Food)
- Livelihood in area of return (Secure Employment)

4/5

- Join family members in Somalia
- Lack of Assistance in Kenya (Public Services)
- Livelihood in areas of return (Access to land)
- Other





	Place of Retu	rn to Somal	ia		Time of Return to Somalia per Camp						
Is it Area of Origin?				Сатр							
Place of Return	Yes	No	Unknown	Total	Return Period	Dagahaley	Hagadera	Ifo	IFO 2	Kambioos	Total
Kismayo	9,839	9,396	97	19,332	3 Months	2,477	5,406	3,697	10,604	4,903	27,087
Mogadishu	1,800	1,022	25	2,847	3 to 6 Months	=	7	33	176	22	238
Baidoa	1,837	2,306	36	4,179	In one year period	-	-	-	11	-	11
Dinsor	58	-	-	58	Other	5	-	39	39	8	91
Luuq	156	250	3	409	Grand Total	2 402	E 412	2.760	10.930	4.022	27 427
Belet Hawa	13	-	5	18	Granu Total	2,482	5,413	3,769	10,830	4,933	27,427
Buale	82	9	-	91							
Other	373	111	9	493	"Other" Place of Return refers to: Sakow, Bardera, Afmadow, Jamame, El Waq, Jilib, Marka, Afgoye, Belet Weyne, Garbahare,						
Grand Total	14,158	13,094	175	27,427	Abduwaq, Wajid, Kurtun Warey, Barbera, Qansah Dere, Jowhar, Bosaso and Galkayo						

Status Total
Total Interviewed 64,660
Willing to Return 64,272
Not willing to Return 388
Returnees 33,178
Inactivated 3,667
Active 27,427

From the launch of Return Help Desk in all Dadaab's camps at the end of November 2013; 64,660 PoCs were interviewed and 64,272 among them have expressed their intention to repatriate to Somalia. 33,178 Individuals have been repatriated to Somalia as of 14th October 2016. 3,667 have been inactivated in proGres database for No-show or spontaneous departure. While 27,427 refugees willing to return (in principle) remain active.

Despite the relatively high number of refugees who have indicated their willingness to return, some have changed their mind which has impacted the voluntary repatriation plans. It is also worth noting that in the absence of finalized plan (which is almost done) for the assistance to returnees going to areas beyond the 9 opened for returns, it has not been possible to facilitate the return of refugees going to those areas. This has generated complaints from refugees and may have justified some spontaneous departures. Returns by road to/through Jubbaland have been suspended