
## 2014 Syria Regional Response Plan Egypt

**Mid-Year Update** 





## 2014 Syria Regional Response Plan Egypt

**Mid-Year Update** 

### Table of Contents

| Chapt | er Overview                            | 4  |
|-------|----------------------------------------|----|
| Re    | evised Refugee Planning Figures        | 4  |
| O     | verall Situation                       | 5  |
| Int   | ter-sector Priorities                  | 6  |
| Fu    | unding Status                          | 7  |
| Co    | onsequences of underfunding            | 7  |
| Secto | r working group responses              | 8  |
| Prote | ection                                 | 8  |
| 1.    | Sector Overview                        | 8  |
| 2.    | Mid-Year Progress                      | 8  |
| 3.    | Population in Need                     | 9  |
| 4.    | Current Situation and Needs Analysis   | 9  |
| 5.    | Revised Sector Response Overview       | 13 |
| 6.    | Revised Sector Requirements by Agency  | 18 |
| Food  | d Security                             | 19 |
| 1.    | Sector Overview                        | 19 |
| 2.    | Mid-Year Progress                      | 19 |
| 3.    | Population in Need                     | 20 |
| 4.    | Current Situation and Needs Analysis   | 20 |
| 5.    | Revised Sector Response Overview       | 23 |
| 6.    | Revised Sector Requirements per Agency | 25 |
| Educ  | cation                                 | 26 |
| 1.    | Sector Overview                        | 26 |
| 2.    | Mid-Year Progress                      | 26 |
| 3.    | Population in Need                     | 26 |
| 4.    | Current Situation and Needs Analysis   | 27 |
| 5.    | Revised Sector Response Overview Table | 30 |
| 6.    | Revised Sector Requirements by Agency  | 33 |

| Health  | and Nutrition                            | 34 |
|---------|------------------------------------------|----|
| 1.      | Sector Overview                          | 34 |
| 2.      | Mid-Year Progress                        | 34 |
| 3.      | Population in Need                       | 34 |
| 4.      | Current Situation and Needs Analysis     | 35 |
| 5.      | Revised Sector Response Overview         | 38 |
| 6.      | Revised Sector Requirements per Agency   | 42 |
| Basic   | Needs & Livelihoods                      | 43 |
| 1.      | Sector Overview                          | 43 |
| 2.      | Mid-Year Progress                        | 43 |
| 3.      | Population in Need                       | 43 |
| 4.      | Current Situation and Needs Analysis     | 44 |
| 5.      | Revised Sector Response Overview         | 47 |
| 6.      | Revised Sector Requirements per Agency   | 51 |
| Total C | ountry Financial Requirements per Agency | 52 |
| Total C | ountry Financial Requirements by Sector  | 53 |

### Egypt Response Plan Chapter Overview



he boundaries and names shown and the designations used on this map do not imply official endorsement or acceptance by the United Nations

#### **Revised Refugee Planning Figures**

|                            | Syrian Refugees |
|----------------------------|-----------------|
| 1 January 2014             | 131,707         |
| 1 June 2014                | 137,472         |
| Projected 31 December 2014 | 140,000         |

#### **OVERALL SITUATION**

Increasing numbers of Syrian refugees began fleeing to Egypt in early 2013 due to the lower cost of living and a favorable protection environment, including access to public education and health care. Due to security concerns, the Government enacted a visa regime in July 2013, resulting in limited new arrivals since then. Hostility toward Syrians has increased and there has been a shift in the level of sympathy afforded to them. The recent instability and social unrest may be coming to an end with the election of a new President. Nonetheless, refugees are likely to continue to resort to irregular means to depart by sea and seek protection elsewhere.

As of 1 June, Egypt hosted 137,472 registered Syrian refugees, representing around 5 per cent of the Syrian refugees in the region. Forty-nine per cent of Syrian refugees in Egypt are women and more than 43 per cent are children.

The government of Egypt has continued to support both registered and unregistered Syrians in Egypt upholding earlier commitments to provide Syrians with access to public health, education, and higher education services on equal footing with Egyptians and at the same minimal cost, despite the already heavy strain on these public sectors. According to the Ministry of Education, the decision to provide free public schooling to Syrians in Egypt, cost the Ministry USD 1.3 million for the school year of 2012/2013, which went up to USD 12 million for the current school year 2013/2014 after the mass arrival of Syrians during the course of 2013.

The number of Syrian refugees foreseen by end-2014 has been revised down to 140,000 from 250,000 people.

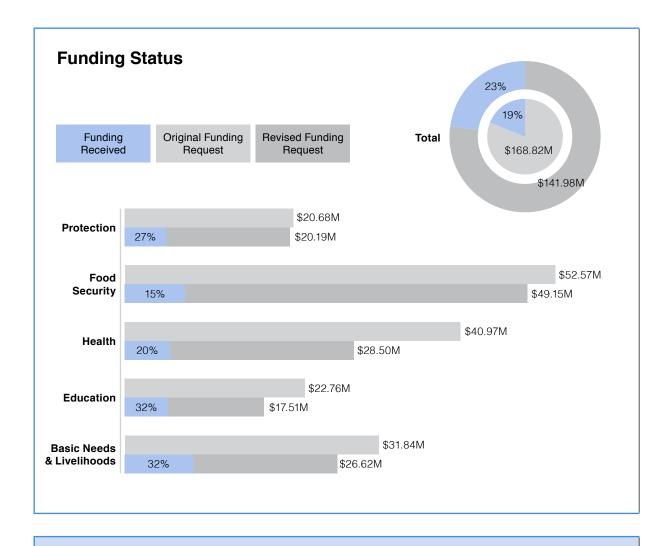
Five sector working groups are responding to the needs of the affected population. The plan is a collaborative effort between the Government of Egypt, six UN agencies (UNHCR, UNICEF, UNFPA, WFP, WHO, UN-HABITAT), the International Organization for Migration and three international NGOs as well as implementing partners, refugees, and host communities, under the overall leadership of the Government of Egypt and UNHCR, and in close coordination with the donor community.

This update presents, for each sector, progress to date along with the revised needs, financial requirements and response indicators which have been updated following the mid-year review.

#### **INTER-SECTOR PRIORITIES**

- Improved access to basic health and education services through coordination and capacity building for selected government ministries.
- Save lives by enhancing targeting of assistance and follow-up of most vulnerable cases.
- Enhanced access to livelihoods and skills training both to enhance self-reliance in Egypt and to prepare for eventual return to Syria.
- Promote coexistence between Syrian communities and their Egyptian hosts.
- Increase communication and participatory assessments with refugee communities including in areas outside Greater Cairo, Alexandria and Damietta.
- Coordinated protection response with particular emphasis on child protection, SGBV and prevention of irregular migration.





#### Consequences of Underfunding

- 700 individuals and families in detention for irregular departure and entry will not be assisted with food, medical care and NFIs or have access to legal assistance while in detention and after release from detention.
- 50,000 people face eviction from their rented apartments.
- 30,000 fewer refugees and 600,000 fewer Egyptians benefit from communitysupport projects.
- Closure of all community education projects that rely on a very modest amount of UNHCR funding to keep afloat.
- Larger class sizes, less staff, less number of books, no remedial classes for refugee students, no grants for vulnerable students and students with special needs as well as a 60 % increase in drop-out rate amongst female students/80% amongst male students.

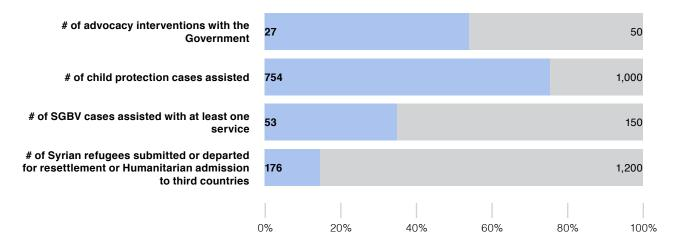
### Sector working group responses

#### **PROTECTION**

#### 1. SECTOR OVERVIEW

| Lead Agencies                      | UNHCR, UNICEF (Child Pr                                                                                      | otection)                                                                                                                                |                                        |
|------------------------------------|--------------------------------------------------------------------------------------------------------------|------------------------------------------------------------------------------------------------------------------------------------------|----------------------------------------|
| Participating Agencies             | Terre des Hommes (TDH),<br>of Cairo (PSTIC), Internatio<br>Children, Plan Internationa<br>Tadamon            | onal Organization for Migra                                                                                                              | tion (IOM), Save the                   |
| Objectives                         | <ol> <li>SGBV prevention and</li> <li>Protection of children</li> <li>Durable solutions increase.</li> </ol> | ylum and basic rights resp<br>response expanded and s<br>expanded and strengthene<br>eased and protection spac<br>on, empowerment expand | strengthened.<br>ed.<br>ce maintained. |
| Prioritized requirements (Jan-Dec) | Life-saving or preventing immediate risk of harm  US\$12,776,661                                             | Preventing deterioration of vulnerabilities  US\$5,783,202                                                                               | Capacity-Building or<br>Resilience     |
| Total 2014 financial               | US\$20,193,963                                                                                               |                                                                                                                                          |                                        |
| requirements                       |                                                                                                              |                                                                                                                                          |                                        |
| Contact Information                | Maria Bances del Rey, <u>bar</u>                                                                             | nces@unhcr.org, Javier Ag                                                                                                                | uilar, <u>ajavier@unicef.org</u>       |

#### 2. MID-YEAR PROGRESS



#### 3. POPULATION IN NEED

| Population Group             | Population in need | Targeted population |
|------------------------------|--------------------|---------------------|
| Syrian refugees out of camps | 140,000            | 140,000             |
| Host communities             | 800,000            | 600,000             |

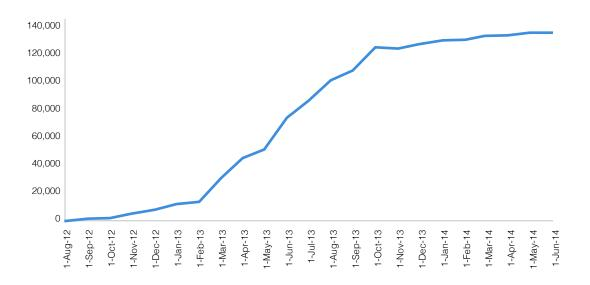
#### 4. CURRENT SITUATION AND NEEDS ANALYSIS

#### **Current Situation & Needs Overview**

As of 1 June 2014, 137,472 Syrian refugees had registered with UNHCR in Egypt. During the first five months of 2014, the total number of newly registered refugees was 7,113, a significant decrease compared to the last half of 2013. This decrease is mainly attributed to the change of Government policies, the introduction of a visa regime for Syrians in July 2013 and the deteriorating security and socio-economic situation in the country. While the number of expected Syrian refugees has been revised down to 140,000 from 250,000, protection challenges and needs remain largely unchanged. A number of Syrians continue to leave Egypt, sometimes resorting to irregular means by sea in an attempt to seek protection elsewhere.

RRP partners will need to increase measures to maintain adequate protection space and counter negative perceptions among the host community and within the media. Heightened advocacy with the government will remain key, followed by a focus on the media and donor community to ensure a coordinated humanitarian response. Awareness raising activities and community outreach need to be scaled to target refugee leaders and communities, community-based organizations, community-based protection networks (CBPNs), new RRP partner staff, and relevant government

#### Registered Syrian Refugees in Egypt 2012 to 2014



authorities. Regular protection monitoring and the organization of focus group discussions or participatory assessment with refuges will need to be reinforced and expanded outside Greater Cairo by UNHCR and partners.

Verification of Syrian refugees started in May 2014 and the consolidation of biometrics remain a core component of the registration that will provide updated data to improve identification of vulnerable individuals and facilitate the referral and access to services, protection and solutions. In order to ensure unified and comprehensive use of ProGres database for the collection of data and identification of vulnerabilities in 2014, UNHCR will reinforce training of staff and partners to ensure a unified and comprehensive use of ProGres. Registration centres in Cairo and Alexandria will be consolidated and mobile registration to remote areas will be enhanced. Asylum-seeker cards will continue to be issued to all refugees above 12 years.

Administrative and arbitrary detentions continue to be a concern for Syrian refugees, not only due to irregular entry and departure, but also for those not able to regularize their residence in Egypt. Although a positive trend by the authorities has been observed since the beginning of 2014 to release Syrians registered with UNHCR that were arrested due to the expiration or lack of residence permits or irregular departures or entry, administrative and arbitrary detention continues to be a concern. Since January 2014, UNHCR is aware of the arrest of 325 Syrian individuals in Egypt for attempting to depart the country by sea in an irregular manner. The number of spontaneous departures to third countries, mostly by sea, is expected to continue in view of the difficult economic situation in Egypt, shrinking protection space, and improving weather conditions. Provision of coordinated legal and humanitarian assistance to refugees involved in irregular movements needs to continue and provision of legal services outside Cairo and Alexandria needs to be addressed.

Advocacy with the Egyptian Government and judiciary needs to continue, particularly in relation to a more flexible implementation of the existing visa restrictions for Syrian nationals, preventing arbitrary arrests, detention and deportation of Syrians involved in forgery of visas or in irregular departure or entry, and promoting their release from detention and the regularization of their residency in Egypt. Monitoring of entry points to the country needs to be enhanced to allow Syrians access to territory, address the needs of those detained for irregular entry and departure, and prevent forcible returns and deportation to third countries. UNHCR also continues to seek clarification from the Egyptian Authorities on residency requirements and particularly on how Syrians can renew their expired residency permits without fear of deportation.

Resettlement will remain a protection tool for especially vulnerable refugees in 2014, with UNHCR increasing its resettlement processing capacity throughout 2014.

#### **Sexual & Gender-Based Violence (SGBV)**

Regarding the response to SGBV, the capacity and expertise of national authorities remains limited, aggravated by the absence of national legislation in particular relating to domestic violence. Although psychosocial support remains a need, its provision is limited to Greater Cairo, Alexandria and to a limited extent in Damietta. Efforts will continue to focus on training and capacity building activities, as well as expansion of assistance and legal and psychological aid beyond Greater Cairo and Alexandria and to ensure that such services reach a highly dispersed refugee population. Community-based protection networks, particularly outside Greater Cairo, need to be strengthened to better mitigate the risks of SGBV. RRP partners are consolidating the standard operating procedures and further developing referral pathways for SGBV survivors, through the SGBV working group.

#### **Protecting Children**

Around 43 per cent of the Syrians registered in Egypt are children, and 671 of them are unaccompanied or separated. Financial assistance, housing support and income generation remain high priorities as well as lack of access to sufficient protective and child-friendly spaces. This has affected the well-being of children, their attendance at school and their increased exposure to various protection risks, including labour exploitation and education, health and nutrition related risks. The expansion of services and child-friendly spaces and increased presence of partners beyond Greater Cairo remains a priority. Psychosocial support to children as well as assistance programmes for children with disabilities has been identified as an area in need of expansion. Programming for adolescents and youth remains a challenge and will need to be increased, in particular to target those children out-of-school. Capacity will be increased to conduct Best Interest Assessments (BIAs) for unaccompanied and separated children.

#### **Community support projects**

Community support projects (CSPs) are planned and implemented in host communities benefitting both Egyptian and refugees of all nationalities. These projects cover basic urban services, livelihood and self-reliance activities, conflict management, community arbitration, sports and youth development activities as well as the creation and/or upgrading of community centres including educational spaces in local public schools that accommodate a big number of Syrian and other refugee students.

For focused or small group activities, the beneficiaries are selected based on needs and vulnerability. In general, however, the approach is area or community-based where majority if not all members of the community or area of coverage would benefit. With the majority of refugees living in urban or peri-urban areas, the delivery of basic services is mainly done through the existing government facilities. Therefore it is critical to support and expand these facilities and services, particularly in areas where significant number of refugees reside, which

are often poor neighbourhoods. In the absence of a Comprehensive Needs Assessment, a mapping of needs and resources is being carried out for proper planning and effective implementation. The map will serve as a tool to identify gaps in needs, avoid overlaps, highlight priority areas and sectors, serve as guides to develop effective interventions and allow for better synergy and complementarity inter-sectoral/integrated projects. Further, a vulnerability map is also being prepared that will serve as the initial basis in prioritizing areas of CSP activities.

#### **National Systems & Sustainability**

As basic needs are mainly met through existing government facilities, continued support to and expansion of these facilities and services are crucial to ensuring sustainable access and improved quality of services to refugees and host communities. Community support projects (CSP) are planned and implemented with communities to benefit Egyptians and refugees.

The Government's involvement in the coordination of the response has been limited to discussions regarding the coordination of the CSPs, where good relationships have been established with both Ministry of Housing and Ministry of Local Development which are responsible for managing urban services in both existing and new Egyptian cities. Coordination with line ministries has also been established for projects that require approvals from them. At the local level, authorities are more involved in the implementation of programmes for refugees and host communities. One of the constraints that UNHCR faces in regards to the timely implementation of CSPs is the additional permission required from the Ministry of Social Solidarity for NGOs to work with Syrian refugees. This is also hampered by the lengthy clearance and procedures of monetary transfers from the government for registered NGOs as well as the ongoing change in composition of the government itself. Humanitarian actors are working to ensure that the Government is informed of the programmes implemented, including cash assistance. A Social Solidarity Programme is carried out for destitute Egyptian nationals, and humanitarian actors are assessing the possibility of future inclusion of refugees into this programme.

The level of funding so far received in the RRP6 is very low (10 per cent), affecting the sustainability of assistance provided, including cash interventions. If funding levels remain low, the sequence of projects implemented to assist refugees and host communities will be affected. Co-existence will become harder as time passes by with no political solution to the Syrian crisis within sight and with refugees striving to become self-reliant. Community support projects will continue to assist communities to work together and show the benefits of maintaining a peaceful relationship.

# 5. REVISED SECTOR RESPONSE OVERVIEW

Outputs highlighted in green contribute to the No Lost Generation initiative.

| Objective 1. Refugees fleeing Syria are able to access the territory, seek asylum and have their basic rights respected.                                                     | ng Syria are a | able to acces                                               | s the territory          | y, seek asylum and have        | e their basic right         | s respected.                                       |                               |                        |                       |
|------------------------------------------------------------------------------------------------------------------------------------------------------------------------------|----------------|-------------------------------------------------------------|--------------------------|--------------------------------|-----------------------------|----------------------------------------------------|-------------------------------|------------------------|-----------------------|
| Output                                                                                                                                                                       | Targeted       | argeted population by type                                  | y type                   | Location(s)                    | Detailed                    | Detailed requirements from January - December 2014 | January - Decemb              | oer 2014               | Partners              |
|                                                                                                                                                                              | (individuals)  | (Individuals) from January-December<br>2014                 | -December                |                                | Total                       | Life-saving                                        | Preventing deteriorisation of | Capacity<br>Building / |                       |
|                                                                                                                                                                              | SYR in camps   | SYR in<br>urban                                             | Other<br>affected<br>pop |                                | Jan - Dec<br>2014<br>(US\$) | immediate risk<br>of harm (US\$)                   | vulnerabilities<br>(US\$)     | Resilience<br>(US\$)   |                       |
| Output 1.1 Systematic monitoring of borders and detention centres improved and expanded                                                                                      |                | 1,500                                                       |                          | Cairo, Alexandria,<br>Damietta | 931,808                     | 689,808                                            | 120,000                       | 122,000                | UNHCR, IOM,<br>UNICEF |
| Output 1.2 Advocacy<br>conducted                                                                                                                                             |                | 150,000                                                     |                          | Cairo, Alexandria,<br>Damietta | 1,302,432                   | 1,200,000                                          | 52,432                        | 20,000                 | UNHCR, IOM,           |
| Output 1.3 Registration maintained, verification conducted and profiling of persons of concern planned and undertaken in order to determine extent of basic rights respected |                | 138,000<br>verified<br>and<br>12,000<br>newly<br>registered |                          | Cairo, Alexandria,<br>Damietta | 2,156,514                   | 1,372,774                                          | 400,000                       | 383,740                | UNHCR                 |
| Total                                                                                                                                                                        |                |                                                             |                          |                                | 4,390,754                   | 3,262,582                                          | 572,432                       | 555,740                |                       |

|                                                             | Partners                                           |                                             |                                  | UNHCR,<br>UNFPA, IOM,<br>Terre des<br>Hommes<br>(Tadamon +<br>PSTIC), CARE<br>International | UNHCR,<br>UNFPA, IOM,<br>Save the<br>Children, Terre<br>des Hommes<br>(Tadamon +<br>PSTIC), CARE<br>International                                                                    | UNHCR,<br>UNFPA,<br>IOM, CARE<br>International                                                                                                                          |           |
|-------------------------------------------------------------|----------------------------------------------------|---------------------------------------------|----------------------------------|---------------------------------------------------------------------------------------------|--------------------------------------------------------------------------------------------------------------------------------------------------------------------------------------|-------------------------------------------------------------------------------------------------------------------------------------------------------------------------|-----------|
|                                                             | er 2014                                            | Capacity<br>Building /                      | Resilience<br>(US\$)             | 166,491                                                                                     | 196,082                                                                                                                                                                              | 363,287                                                                                                                                                                 | 725,860   |
| d.                                                          | Detailed requirements from January - December 2014 | Preventing deterioriation of                | vulnerabilities<br>(US\$)        | 279,736                                                                                     | 230,000                                                                                                                                                                              | 456,001                                                                                                                                                                 | 965,737   |
| d and/or mitigate                                           | requirements from                                  | Life-saving                                 | immediate risk<br>of harm (US\$) | 406,227                                                                                     | 626,082                                                                                                                                                                              |                                                                                                                                                                         | 1,032,309 |
| d men are reduce                                            | Detailed                                           | Total                                       | Jan - Dec<br>2014<br>(US\$)      | 852,454                                                                                     | 1,052,164                                                                                                                                                                            | 819,288                                                                                                                                                                 | 2,723,906 |
| by women, girls, boys and men are reduced and/or mitigated. | Location(s)                                        |                                             |                                  | Cairo, Alexandria,<br>Menya                                                                 | Cairo, Alexandria,<br>Menya                                                                                                                                                          | Cairo, Alexandria,<br>Menya                                                                                                                                             |           |
|                                                             | by type                                            | /-December                                  | Other<br>affected<br>pop         | 1,340                                                                                       | 8,211                                                                                                                                                                                | 550                                                                                                                                                                     |           |
| es of SGBV e                                                | Targeted population by type                        | (Individuals) from January-December<br>2014 | SYR in<br>urban                  | 3,100                                                                                       | 28,044                                                                                                                                                                               | 2,510                                                                                                                                                                   |           |
| consequence                                                 | Targete                                            | (individuals)                               | SYR in camps                     |                                                                                             |                                                                                                                                                                                      |                                                                                                                                                                         |           |
| Objective 2. The risks and consequences of SGBV experienced | Output                                             |                                             |                                  | Output 2.1 Refugees and local women and girls have increased access to safe spaces          | Output 2.2 Survivors of SGBV can access immediate, safe and multisectoral services (psychosocial, health, justice and security through ethical referrals and quality case management | Output 2.3 Positive coping mechanisms and risk prevention regarding SGBV are encouraged through community based initiatives and increased capacity of frontline workers | Total     |

| strengthened with a particular focus on children at risk.          | Detailed requirements from January - December 2014 Partners | Total Life-saving Preventing Capacity Requirements or preventing deteriorisation of Building / | immediate risk vulnerabilities of harm (US\$) (US\$) | 3,190,000 1,854,250 1,223,250 UNHCR, Plan International, Save the Children, Terre des Hommes (Tadamon + PSTIC), UNICEF | 1,265,000 1,115,000 150,000 UNHCR, Plan Internationa, Save the Children, Terre des Hommes (Tadamon + PSTIC), UNICEF | 50,000 40,000 10,000 UNHCR                                                 | 195,000 20,000 UNHCR, Save the Children, Plan International, UNICEF | 2,000,000 2,000,000 UNICEF, UNHCR                                 |                        |
|--------------------------------------------------------------------|-------------------------------------------------------------|------------------------------------------------------------------------------------------------|------------------------------------------------------|------------------------------------------------------------------------------------------------------------------------|---------------------------------------------------------------------------------------------------------------------|----------------------------------------------------------------------------|---------------------------------------------------------------------|-------------------------------------------------------------------|------------------------|
| ticular focus on children at risk.                                 | Detailed requirements from January - I                      | Life-saving<br>or preventing                                                                   | immediate risk of harm (US\$)                        | 1,854,250                                                                                                              | 1,115,000                                                                                                           | 40,000                                                                     |                                                                     |                                                                   | 6 700 000 5 050 3 1 38 |
|                                                                    | Location(s)                                                 | Der                                                                                            | ed                                                   | Oairo,<br>Alexandria,Damietta                                                                                          | O Cairo,<br>Alexandria, Damietta                                                                                    | Cairo, Alexandria                                                          | O Cairo, Alexandria                                                 | Cairo, Alexandria,<br>Damietta                                    |                        |
| ons for boys and girls                                             | Targeted population by type                                 | (Individuals) from January-December<br>2014                                                    | SYR in Other urban affected pop                      | 39,150 11,410                                                                                                          | 10,300 3,950                                                                                                        | 0 002                                                                      | 5,590 5,030                                                         | 2,500                                                             |                        |
| on interventio                                                     | Targeted                                                    | (individuals)                                                                                  | SYR in camps                                         |                                                                                                                        |                                                                                                                     |                                                                            |                                                                     |                                                                   |                        |
| Objective 3. Child protection interventions for boys and girls are | Output                                                      |                                                                                                |                                                      | Output 3.1 Community based child protection and pyschosocial support structures established and functioning            | Output 3.2 Structures for Identification of children at risk established and response services provided             | Output 3.3 Best interest determination process established and operational | Output 3.4 Capacity<br>development supported                        | Output 3.5 Strengthening highly vulnerable families with children | Total                  |

| Objective 4. Durable solutions are made available to Syrian refugees.                           | ons are made  | available to                                | Syrian refuge            | ees.              |                             |                                  |                                                    |                        |                                                       |
|-------------------------------------------------------------------------------------------------|---------------|---------------------------------------------|--------------------------|-------------------|-----------------------------|----------------------------------|----------------------------------------------------|------------------------|-------------------------------------------------------|
| Output                                                                                          | Targete       | Targeted population by type                 | y type                   | Location(s)       | Detailed                    | requirements from                | Detailed requirements from January - December 2014 | er 2014                | Partners                                              |
|                                                                                                 | (individuals) | (Individuals) from January-December<br>2014 | -December                |                   | Total                       | Life-saving<br>or preventing     | Preventing deteriorisation of                      | Capacity<br>Building / |                                                       |
|                                                                                                 | SYR in camps  | SYR in<br>urban                             | Other<br>affected<br>pop |                   | Jan - Dec<br>2014<br>(US\$) | immediate risk<br>of harm (US\$) | vulnerabilities<br>(US\$)                          | Resilience<br>(US\$)   |                                                       |
| Output 4.1 Capacity development supported to improve public attitude towards persons of concern |               | 6,300                                       | 5,300                    | Cairo, Alexandria | 258,307                     | 110,500                          | 147,807                                            |                        | UNHCR, CARE<br>International,<br>Save the<br>Children |
| Output 4.2 Cases eligible for possible resettlement are identified                              |               | 12,010                                      | 0                        | Cairo, Alexandria | 1,342,019                   | 1,342,019                        | 0                                                  |                        | UNHCR                                                 |
| Total                                                                                           |               |                                             |                          |                   | 1,600,327                   | 1,452,519                        | 147,807                                            |                        |                                                       |

| Objective 5. Community participation and empowerment strengthened and expanded.                                                      | icipation and                               | empowerm                    | ent strengthe            | ened and expanded.             |                             |                                                    |                              |                        |                                                                                                       |
|--------------------------------------------------------------------------------------------------------------------------------------|---------------------------------------------|-----------------------------|--------------------------|--------------------------------|-----------------------------|----------------------------------------------------|------------------------------|------------------------|-------------------------------------------------------------------------------------------------------|
| Output                                                                                                                               | Targeted                                    | Targeted population by type | y type                   | Location(s)                    | Detailed                    | Detailed requirements from January - December 2014 | January - Decemb             | er 2014                | Partners                                                                                              |
|                                                                                                                                      | (Individuals) from January-December<br>2014 | rom January-<br>2014        | -December                |                                | Total                       | Life-saving                                        | Preventing deterioristion of | Capacity<br>Building / |                                                                                                       |
|                                                                                                                                      | SYR in camps                                | SYR in<br>urban             | Other<br>affected<br>pop |                                | Jan - Dec<br>2014<br>(US\$) | immediate risk of harm (US\$)                      | vulnerabilities<br>(US\$)    | Resilience<br>(US\$)   |                                                                                                       |
| Output 5.1 Community self-management supported including through psychosocial support and peaceful co-existance projects implemented |                                             | 50,610                      | 000,000                  | Cairo, Alexandria,<br>Damietta | 4,631,607                   | 2,000,000                                          | 2,631,607                    |                        | UNHCR,<br>CARE, Terre<br>des Hommes<br>(Tadamon<br>+ PSTIC),<br>UNICEF,<br>IOM, Plan<br>International |
| Output 5.2 Participatory approach implemented                                                                                        |                                             | 150,000                     |                          | Cairo, Alexandria,<br>Damietta | 45,000                      |                                                    | 45,000                       |                        | UNHCR                                                                                                 |
| Output 5.3 Community<br>leadership and decision-<br>making supported                                                                 |                                             | 180                         |                          | Cairo, Alexandria,<br>Menay    | 102,369                     |                                                    | 37,369                       | 65,000                 | UNHCR, CARE<br>Ineternational                                                                         |
| Total                                                                                                                                |                                             |                             |                          |                                | 4,778,976                   | 2,000,000                                          | 2,713,976                    | 65,000                 |                                                                                                       |

| Sector indicators                                                                                                                           | Target |
|---------------------------------------------------------------------------------------------------------------------------------------------|--------|
| # of detainees monitored and recorded by age, gender, specific needs and legal representation, social support material assistance provided; | 1,500  |
| # of persons of concern individually registered with level 3 data                                                                           | 80,000 |
| # of safe and/or protective spaces established                                                                                              | 20     |
| % of survivors reporting SGBV: access case management and specialised services                                                              | %06    |
| % of UA/SC for whom best interest processes initiated completed                                                                             | %06    |
| # of Community Support Projects (CSPs) implemented                                                                                          | 80     |
| # cases identified and submitted for resettlement                                                                                           | 1,200  |
| # advocacy interventions with the Government                                                                                                | 10     |

| Protection - Sector Summary Requirements | Total requirements (US\$) | equirements Janua<br>Life-saving<br>or preventing<br>immediate risk<br>of harm (USD) | Requirements January-December 2014  Life-saving Preventing or preventing deterioriation of immediate risk vulnerabilities of harm (USD) | Capacity Building / Resilience (USD) |
|------------------------------------------|---------------------------|--------------------------------------------------------------------------------------|-----------------------------------------------------------------------------------------------------------------------------------------|--------------------------------------|
| SECTOR GRAND TOTAL                       | 20,193,963                | 12,776,661                                                                           | 5,783,202                                                                                                                               | 1,634,100                            |

#### 6. REVISED SECTOR REQUIREMENTS BY AGENCY

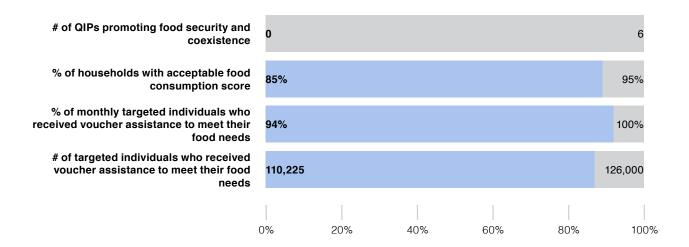
| Protection in Egypt (US\$) |            |
|----------------------------|------------|
| Agency                     | Total 2014 |
| IOM                        | 487,500    |
| PLAN                       | 277,500    |
| SCI                        | 585,000    |
| UNFPA                      | 295,000    |
| UNHCR                      | 15,293,963 |
| UNICEF                     | 3,255,000  |
| Total                      | 20,193,963 |

#### **FOOD SECURITY**

#### 1. SECTOR OVERVIEW

| Lead Agency                        | UN World Food Programm                                 | e (WFP)                                                                                                              |                                    |
|------------------------------------|--------------------------------------------------------|----------------------------------------------------------------------------------------------------------------------|------------------------------------|
| Participating Agencies             | Organization for the Develound UNRWA, and Save the Chi | •                                                                                                                    | ildren (ODWC), UNHCR,              |
| Objectives                         | refugees and Palest  2. Assist vulnerable po           | re food security of targeted<br>inian refugees from Syria.<br>pulations in host communi<br>used refugee presence and | ties by relieving tensions         |
| Prioritized requirements (Jan-Dec) | Life-saving or preventing immediate risk of harm       | Preventing deterioration of vulnerabilities                                                                          | Capacity-Building or<br>Resilience |
|                                    | US\$48,786,454                                         | US\$0                                                                                                                | US\$365,940                        |
| Total 2014 financial requirements  | US\$49,152,394                                         |                                                                                                                      |                                    |
| Contact Information                | Koryun ALAVERDYAN, ko                                  | ryun.alaverdyan@wfp.org                                                                                              |                                    |

#### 2. MID-YEAR PROGRESS



#### 3. POPULATION IN NEED

| Population Group              | Population in need | Targeted population |
|-------------------------------|--------------------|---------------------|
| Syrian refugees out of camps  | 140,000            | 120,000             |
| Host communities              | 126,000            | 126,000             |
| Palestine Refugees from Syria | 6,000              | 6,000               |

#### 4. CURRENT SITUATION AND NEEDS ANALYSIS

#### **Current Situation & Needs Overview**

Since the start of its food voucher assistance to Syrian refugees in February 2013, WFP Egypt was able to scale-up assistance from 7,000 Syrian refugees to 96,290 refugees, including over 3,600 Palestinian refugees from Syria (PRS), as of the end of April 2014. Following joint assessments and monitoring in coordination with UNHCR, recipients of vouchers were prioritized in geographically poorer parts of Cairo, Alexandria, Damietta and Tanta, in addition to vulnerable households in surrounding areas.

The joint needs assessment for Syrian refugees conducted in September 2013 found that 27 per cent of respondents said they had insufficient food availability in their household over the last seven day while 46 per cent said they had barely sufficient food. Men and women in the focus group discussions noted high food prices in Egypt that made it difficult to access diversified foods and resorted to negative coping strategies such as selling assets, reducing the number of meals eaten and not purchasing more expensive foods (e.g. meat, chicken and fish). The reduction in meals was consistent with the needs assessment household questionnaires that found 67 per cent are eating two meals a day with some households only eating one (4 per cent). In the focus group discussions, men emphasised the lack of livelihood opportunities and high rental costs as the main contributors to insufficient or barely sufficient food availability while the women added concerns about poor nutrition. Girls and boys expressed that the food they are eating is lower quality and quantity than in Syria (and rarely includes meat or fruit) due to lower household incomes. Unless food assistance is properly targeted and sustained, the potential for increased vulnerability, malnutrition and exploitation will be high in the refugee population, especially among women, children, elderly and sick.

"The Status of Poverty and Food Security in Egypt: Analysis and Policy Recommendations – Preliminary Summary Report" released by WFP and the Government of Egypt identified 13.7 million Egyptians or a three per cent increase from 2009 to 2011 as food insecure - reinforcing the importance of ongoing beneficiary targeting as well as the need to support host communities to not exacerbate existing tensions between the two groups.

The number of registered refugees in Egypt has been stabilising since the end of 2013, although a slight increase is still seen. As a result, the planning figure has been reduced by 44 per cent from 250,000 to 140,000 by the end of 2014. WFP has also adjusted its planning figures accordingly, and is now planning to assist 120,000 Syrian refugees (80 percent of the total number) by the end of the year. In addition, WFP will assist 6,000 PRS (100 per cent of the expected total PRS population) by December 2014 in partnership with UNWRA.

WFP is using paper vouchers in Alexandria, Damietta and Tanta, while in Greater Cairo WFP has recently shifted to electronic vouchers (e-vouchers) through Carrefour chain with about 15 shops in greater Cairo. The e-vouchers are automatically uploaded each month with a value of US\$30 (200 EGP) per person which is equivalent of the paper vouchers' value. Newly registered beneficiaries in greater Cairo are also using paper vouchers due to the printing lead time of the Carrefour e-voucher. Since the start of the EMOP in Egypt (February 2013) up to the end of April 2014, WFP has injected over US\$ 22 million into the local economy through the food voucher modality. Beneficiaries can redeem their vouchers (both paper and e-cards) in 34 shops in greater Cairo, Damietta, Alexandria and Tanta. The shops are located close to beneficiary concentrations as well as WFP distribution points.

WFP and UNHCR are discussing the possibility of moving to a common assistance delivery platform (OneCard system), which will provide beneficiaries though a single card with the means to cover their food, cash and other NFI needs. The OneCard would be available to all humanitarian agencies planning for either electronic vouchers or cash transfers to beneficiaries in Egypt and it is anticipated to be launched by the end of 2014.

The other proposed assistance is community-driven Community Support Projects (CSPs) in the poorest host communities experiencing a high concentration of Syrian refugees. The CSPs would be small-scale, low-cost and rapidly implemented projects intended to assist in relieving the rising tensions between the host community and the Syrian refugees by addressing jointly expressed needs in the community. CSPs in key locations would be identified in partnership with UNHCR, host communities, NGO partners and refugee communities, and implemented through INGOs targeting a combination of social improvements, livelihood options and co-existence support. The CSPs would be made equally accessible by women, men - and boys and girls of an appropriate age in relation to the particular project - with training provided equitably. Linkages with existing government or partner programmes, projects or safety nets systems will be the preferred option. The projects, unlike the current voucher distributions, would be intended as high visibility work to promote associated benefits of hosting Syrian refugees in the community.

#### **National Systems & Sustainability**

UNHCR and partners, together with WFP, are currently preparing a joint multi-sector household-level vulnerability assessments to ensure the most vulnerable and food-insecure refugees are targeted and supported in a sustained manner. This assessment will form the basis of shifting from geographical targeting to vulnerability targeting which is planned to start in the second half of 2014. The vulnerability assessment will include vulnerable refugees beyond the geographically areas where WFP is now providing assistance, and will cover the whole country.

# 5. REVISED SECTOR RESPONSE OVERVIEW

| Objective 1. Save lives and maintain food security.                                                  | maintain foo    | d security.                                 |                          |                                                                              |                             |                                  |                                                    |                        |                                                                                                            |
|------------------------------------------------------------------------------------------------------|-----------------|---------------------------------------------|--------------------------|------------------------------------------------------------------------------|-----------------------------|----------------------------------|----------------------------------------------------|------------------------|------------------------------------------------------------------------------------------------------------|
| Output                                                                                               | Targete         | Targeted population by type                 | by type                  | Location(s)                                                                  | Detailed                    | requirements from                | Detailed requirements from January - December 2014 | oer 2014               | Partners                                                                                                   |
|                                                                                                      | (individuals)   | (Individuals) from January-December<br>2014 | -December                |                                                                              | Total                       | Life-saving                      | Preventing<br>deterioriation of                    | Capacity<br>Building / |                                                                                                            |
|                                                                                                      | SYR in<br>camps | SYR in<br>urban                             | Other<br>affected<br>pop |                                                                              | Jan - Dec<br>2014<br>(US\$) | immediate risk<br>of harm (US\$) | vulnerabilities<br>(US\$)                          | Resilience<br>(US\$)   |                                                                                                            |
| Output 1.1 Targeted food-<br>insecure refugees receive<br>montly food assistance<br>through vouchers |                 | 120,000                                     |                          | Country wide<br>(including greater<br>Cairo, Alexandria,<br>Damietta, Tanta) | \$46,031,121                | \$46,031,121                     |                                                    |                        | WFP, Organisation<br>for the<br>Development<br>of Women<br>and Children,<br>UMHCR,<br>Save the<br>Children |
|                                                                                                      |                 | 6,000                                       |                          | Country wide<br>(including greater<br>Cairo, Alexandria,<br>Damietta, Tanta) | \$2,755,333                 | \$2,755,333                      |                                                    |                        | WFP, UNRWA                                                                                                 |
| Total                                                                                                |                 | 126,000                                     | 0                        |                                                                              | 48,786,454                  | 48,786,454                       | 0                                                  | 0                      |                                                                                                            |

\* Individuals may be targeted by multiple interventions within an objective, including at different priority levels. An estimate of the total number of persons reached is given for the objective.

| Objective 2. Assist vulnerable populations in host communities by relieving tensions resulting from increased refugee presence and competition for resources. | ble populatio | ns in host co                               | mmunities b              | y relieving tensions resu                                                    | ulting from increa          | sed refugee pres                 | sence and compet                                   | ition for resourc      | es.        |
|---------------------------------------------------------------------------------------------------------------------------------------------------------------|---------------|---------------------------------------------|--------------------------|------------------------------------------------------------------------------|-----------------------------|----------------------------------|----------------------------------------------------|------------------------|------------|
| Output                                                                                                                                                        | Targete       | Targeted population by type                 | y type                   | Location(s)                                                                  | Detailed                    | requirements from                | Detailed requirements from January - December 2014 | ber 2014               | Partners   |
|                                                                                                                                                               | (individuals) | (Individuals) from January-December<br>2014 | -December                |                                                                              | Total                       | Life-saving                      | Preventing deterioriation of                       | Capacity<br>Building / |            |
|                                                                                                                                                               | SYR in camps  | SYR in<br>urban                             | Other<br>affected<br>pop |                                                                              | Jan - Dec<br>2014<br>(US\$) | immediate risk<br>of harm (US\$) | vulnerabilities<br>(US\$)                          | Resilience<br>(US\$)   |            |
| Output 1.2 Community<br>Support Projects are<br>completed in the host<br>community                                                                            |               | 126,000                                     |                          | Country wide<br>(including greater<br>Cairo, Alexandria,<br>Damietta, Tanta) | 365,940                     |                                  |                                                    | 365,940                | WFP, UNHCR |
| Total                                                                                                                                                         |               | 126,000                                     | 0                        |                                                                              | 365,940                     | 0                                | 0                                                  | 365,940                |            |

| Sector indicators                                                                                            | Target  |
|--------------------------------------------------------------------------------------------------------------|---------|
| Number of Syrian refugees (women, girls, boys and men) assisted with food vouchers per month                 | 120,000 |
| Number of Palestinian refugees from Syria (women, girls, boys and men) assisted with food vouchers per month | 000'9   |
| Number of Community Support Projects completed                                                               | 9       |

| Food - Sector Summary Requirements |                                |                                                                 |                                                    |                                               |
|------------------------------------|--------------------------------|-----------------------------------------------------------------|----------------------------------------------------|-----------------------------------------------|
|                                    | æ                              | equirements Janua                                               | Requirements January-December 2014                 |                                               |
|                                    | Total<br>equirements<br>(US\$) | Life-saving<br>or preventing<br>immediate risk<br>of harm (USD) | Preventing deterioriation of vulnerabilities (USD) | Capacity<br>Building /<br>Resilience<br>(USD) |
| SECTOR GRAND TOTAL                 | 49,152,394                     | 48,786,454                                                      | 0                                                  | 365,940                                       |

#### 6. REVISED SECTOR REQUIREMENTS BY AGENCY

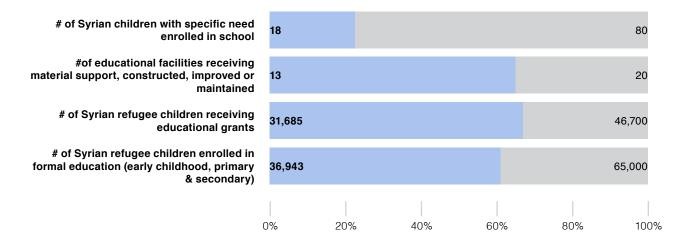
| Food in Egypt (US\$) |            |
|----------------------|------------|
| Agency               | Total 2014 |
| WFP                  | 49,152,394 |
| Total                | 49,152,394 |

#### **EDUCATION**

#### 1. SECTOR OVERVIEW

| Lead Agencies                      | UNHCR, UNICEF                                           |                                                        |                                    |
|------------------------------------|---------------------------------------------------------|--------------------------------------------------------|------------------------------------|
| Participating Agencies             | UNICEF, Save the Childrer<br>International Organization | ,                                                      | ,,                                 |
| Objectives                         |                                                         | opportunities (formal and nortective learning environn | ,                                  |
| Prioritized requirements (Jan-Dec) | Life-saving or preventing immediate risk of harm        | Preventing<br>deterioration of<br>vulnerabilities      | Capacity-Building or<br>Resilience |
| , ,                                | US\$10,330,171                                          | US\$5,564,000                                          | US\$1,620,000                      |
| Total 2014 financial requirements  | US\$17,514,171                                          |                                                        |                                    |
| Contact Information                | Mohammed Shawky, shaw                                   | kym@unhcr.org; Inas Heg                                | azi, <u>ihegazi@unicef.org</u>     |

#### 2. MID-YEAR PROGRESS



#### 3. POPULATION IN NEED

| Population Group             | Population in need | Targeted population |
|------------------------------|--------------------|---------------------|
| Syrian refugees out of camps | 65,000             | 65,000              |
| Host communities             | 200,000            | 85,000              |

#### 4. CURRENT SITUATION AND NEEDS ANALYSIS

#### **Current Situation & Needs Overview**

There are 59,196 registered Syrian refugee children in Egypt, of which some 49,900 are school age children. The Government of Egypt has extended full and free access to Syrians to primary and secondary education, and estimates that over 46,500 Syrian children are attending school, indicating that both registered and unregistered Syrians are attending school. 35,000 children attend kindergarten and primary school while the remaining 11,500 attend secondary school. The high enrolment rate is confirmed by a recent survey by Catholic Relief Services (CRS)¹, which found that 76 per cent of Syrian registered children going to school are enrolled in public primary and secondary schools, 19 per cent in private schools, and some three per cent attending community and special needs schools. Among the countries in the region, Egypt has among the highest enrolment rates, 63% for early childhood Education, 85% for Primary Education and 70% for Secondary Education.



Children learn the Arabic alphabet in a UNICEF-supported kindergarten for Syrian refugee children, in the city of Giza, capital of Giza Governorate. UNICEF is providing educational materials, classroom furniture and teacher-training to promote child-cantered learning in kindergarten s classrooms. The first 12 UNICEF-supported classrooms, serving 300 children ages 3-5 years, opened in October, including in Giza Governorate. Some 230 children have been enrolled to date. Copyright UNICEF/Abdel Wahab

<sup>1</sup> Available at <a href="https://data.unhcr.org/syrianrefugees/download.php?id=4895">https://data.unhcr.org/syrianrefugees/download.php?id=4895</a>.

Nonetheless, RRP partners report that more efforts are needed to ensure that Egyptian public schools are able to cope with the increased number of students. There are a total of 17,000 primary and 2,500 secondary public schools in Egypt serving over 15 million Egyptian students, while Syrian refugee children are enrolled in some 60-100 schools throughout the country. Some schools are saturated with high numbers of Syrian students, and some have already doubled their number of students. Low salaries further contributes to challenges in the in the public school system. Assistance to the Ministry of Education (MoE) is crucial to ensure that refugee children have continued access to education, and in particular to target those schools with the highest number of Syrian children with teacher training, refurbishment and construction of new classrooms, provision of supplies, and psycho-social support programmes. Targeted assistance programmes, technical and financial, to the MoE, will be a strategic priority of the Education Sector Working Group.

To increase access to education for Syrian refugee children, UNHCR, UNICEF and MoE conducted a joint a needs assessment in October 2013 of public schools to identify mean to increase absorption capacity for school in area with high concentration of Syrian refuges. As a result, UNHCR and the MoE signed an agreement whereby UNHCR is providing over 1.1 million USD to enhance the capacity of 9 public schools through refurbishment and construction work. This will free up space for more Syrian and Egyptian students in the targeted schools as well as in the surrounding school district, and reduce the student to teacher ratio. UNICEF is also providing teacher training and supplies. This joint UNHCR,UNICEF work with MoE is guaranteeing MoE continue to grant Syrian access to public schools as its schools are able to absorb more refugee students.

Community Support Projects, which provide contributions to identified schools, are providing education to a high number of Syrian refugees. In cooperation with the German University in Cairo, UNHCR developed a pilot project engaging students in designing and building 'playing landscapes'. The project will be replicated in other public schools in the second half of the year.

RRP partners equally provide support to Syrian refugee children to assist in enrolment. Syrian refugee children and their parents report that bullying and transportation problems are some of their biggest concerns. An average of 800 Egyptian Pounds per student for up to 30,000 students are provided by RRP partners. This grant is intended to contribute to school costs, such as transport and materials. This conditional grant, provided in instalments with the final payment given only after certification of attendance, is expected to be given through a targeted approach to the most vulnerable Syrian refugee children in the autumn semester in 2014.

Syrian parents surveyed in the Joint Assessment carried out in November 2013<sup>2</sup>, noted that they could not afford private tutorial sessions – a common practice in Egypt – enabling their children to catch up on missed classes. Humanitarian organizations are supporting community-based schools to provide addition classes, taught by Syrian teachers, to Syrian refugee children. These initiatives augment the available public education classes as well as help children who may have fallen behind in their school work and require "catch up" support, however they are not certified

<sup>2</sup> Available at http://reliefweb.int/sites/reliefweb.int/files/resources/Egypt%20JointAssessmentReportNov2013.pdf

by the MoE. In coordination with UNHCR, UNICEF is also providing support to community-based kindergartens for Syrian children, although programmes funding for children 0-5 is significantly low.

Over 4,200 Syrian refugees are supported by the government to attend higher education, including 700 post-graduate degrees. This is by far the highest number of students continuing their university and post-graduate studies in the region. UNHCR has supported 15 students through the Albert Einstein German Academic Refugee Initiative (DAFI) scholarship programme, which will continue in the new academic year for other students.

The education sector has identified the following priorities for the second half of 2014: targeted education grants for up to 15,000 students to support the most vulnerable Syrian refugee children to attend schools; continued assistance to the Egyptian government (MoE) to enhance the capacity of schools and the learning environment; and support increased education quality in safe-learning environments through an enhanced programme of psychosocial support and teacher training.

#### **National Systems & Sustainability**

The Ministry of Education has generously extended free access to Syrian refugee children to public schools in Egypt. The Government leads, and has a clear vision, of the needed interventions to support the continued acceptance of Syrian refugee school children to its institutions, and has re-iterated that medium and longer-term interventions with a longer timeframe and of greater financial value are needed. RRP partners have worked to agree and sign cooperation agreements that facilitate the provision of supportive immediate and short-term inputs to the MoE.

The public education system was stressed prior to the Syrian crisis, and international donor support has dissipated in recent years. Consequently, and though appreciative of short-term support projects such as classroom upgrades, the MoE asks for longer-term support.

Expansion and improvement of conditions in existing public schools will enable a secure continuation of current level and a slightly improved access to education for the refugee children. Support for schools channeled to the MoE including teacher training, awareness- raising of psychosocial issues, provision of equipment, furniture and supplies are welcome support. RRP partners are hopeful of continued support for the Ministry of Education as well as funding for continued targeted support for vulnerable children to attend school.

# 5. REVISED SECTOR RESPONSE OVERVIEW

Outputs highlighted in green contribute to the No Lost Generation initiative.

| Objective 1. Access to education opportunities (formal and non-formal). | cation opport | tunities (form                              | ial and non-fe           | ormal).                                                                                |                             |                               |                                                    |                        |                                                                                     |
|-------------------------------------------------------------------------|---------------|---------------------------------------------|--------------------------|----------------------------------------------------------------------------------------|-----------------------------|-------------------------------|----------------------------------------------------|------------------------|-------------------------------------------------------------------------------------|
| Output                                                                  | Targete       | Targeted population by type                 | by type                  | Location(s)                                                                            | Detailed                    | requirements from             | Detailed requirements from January - December 2014 | er 2014                | Partners                                                                            |
|                                                                         | (Individuals) | (individuals) from January-December<br>2014 | -December                |                                                                                        | Total                       | Life-saving<br>or preventing  | Preventing deterioriation of                       | Capacity<br>Building / |                                                                                     |
|                                                                         | SYR in camps  | SYR in<br>urban                             | Other<br>affected<br>pop |                                                                                        | Jan - Dec<br>2014<br>(US\$) | immediate risk of harm (US\$) | vulnerabilities<br>(US\$)                          | Resilience<br>(US\$)   |                                                                                     |
| Output 1.1 Early<br>childhood education<br>provided or supported        |               | 4,000                                       | 1,425                    | Cairo, Alexandria,<br>Damietta, upper<br>Egypt, Giza, 6<br>October, Kalubia,<br>Assuit | 1,368,000                   | 1,000,000                     | 168,000                                            | 200,000                | UNHCR,<br>UNICEF,<br>CRS, STC,<br>TAD, Save the<br>Children, Plan<br>International  |
| Output 1.2 Primary<br>education provided or<br>supported                |               | 35,000                                      | 33,000                   | Cairo, Alexandria,<br>Damietta, upper<br>Egypt, Giza, 6<br>October, Kalubia,<br>Assuit | 6,748,500                   | 6,728,500                     | 20,000                                             | •                      | UNHCR,<br>UNICEF,<br>CRS, STC,<br>TAD, Save the<br>Children, Plan<br>International  |
| Output 1.3 Secondary education provided or supported                    |               | 25,000                                      | 2,000                    | Cairo, Alexandria,<br>Damietta, upper<br>Egypt, Giza, 6<br>October, Kalubia,<br>Assuit | 1,983,000                   | 1,713,000                     |                                                    | 270,000                | UNHCR,<br>UNICEF,<br>CRS, STC,<br>TAD, Save the<br>Children, Plan<br>International, |
| Output 1.4 Access to tertiary education provided or supporte            |               | 5,000                                       |                          | Cairo, Alexandria,<br>Damietta, upper<br>Egypt, Giza, 6<br>October, Kalubia,<br>Assuit | 732,000                     |                               | 712,000                                            | 20,000                 | UNHCR, CRS                                                                          |
| Output 1.5 Lifelong<br>learning opportunities<br>provided or supported  |               | Ŋ                                           |                          |                                                                                        | 500,000                     | -                             | 450,000                                            | 50,000                 | Plan<br>Internatonal,<br>UNHCR                                                      |
| Total                                                                   |               |                                             |                          |                                                                                        | 11,331,500                  | 9,441,500                     | 1,350,000                                          | 540,000                |                                                                                     |

| Objective 2. Quality education in protective learning environments.        | tion in protect | ive learning                                | environment              | ú                                                          |                             |                               |                                                    |                        |                                                                           |
|----------------------------------------------------------------------------|-----------------|---------------------------------------------|--------------------------|------------------------------------------------------------|-----------------------------|-------------------------------|----------------------------------------------------|------------------------|---------------------------------------------------------------------------|
| Output                                                                     | Targetec        | Targeted population by type                 | y type                   | Location(s)                                                | Detailed                    | requirements from             | Detailed requirements from January - December 2014 | oer 2014               | Partners                                                                  |
|                                                                            | (individuals)   | (Individuals) Irom January-December<br>2014 | -December                |                                                            | Total                       | Life-saving or preventing     | Preventing deferioriation of                       | Capacity<br>Building / |                                                                           |
|                                                                            | SYR in camps    | SYR in<br>urban                             | Other<br>affected<br>pop |                                                            | Jan - Dec<br>2014<br>(US\$) | immediate risk of harm (US\$) | vulnerabilities<br>(US\$)                          | Resilience<br>(US\$)   |                                                                           |
| Output 2.1 Measures to promote girls' education                            |                 | 6,000                                       |                          | Cairo, Giza, Six of<br>October, Kalubia,<br>Alex, Damietta | 359,624                     | 196,624                       | 29,000                                             | 134,000                | UNHCR,<br>UNICEF,<br>CRS, Plan<br>International,<br>CARE<br>International |
| Output 2.2 Advocacy<br>conducted                                           |                 | 64,000                                      |                          | Countrywide                                                | 61,000                      |                               | 35,000                                             | 26,000                 | UNHCR,<br>CARE<br>International,<br>Plan<br>International,                |
| Output 2.3 Capacity<br>development supported                               |                 | 27,000                                      | 85,000                   | Countrywide                                                | 1,800,000                   |                               | 1,300,000                                          | 200,000                | UNHCR,<br>UNICEF, IOM,<br>Save the<br>Children, CARE<br>International     |
| Output 2.4 Educational infrastructure constructed, improved or mainitained |                 | 6,000                                       | 4,000                    | Countrywide                                                | 3,501,935                   | 581,935                       | 2,500,000                                          | 420,000                | UNHCR,<br>Save the<br>Children, CARE<br>International                     |
| Output 2.5 Safe learing<br>environment promoted                            |                 | 3,600                                       | 2,400                    | Greater Cairo                                              | 460,112                     | 110,112                       | 350,000                                            |                        | UNHCR,<br>Save the<br>Children, CARE<br>International                     |
| Total                                                                      |                 |                                             |                          |                                                            | 6,182,671                   | 888,671                       | 4,214,000                                          | 1,080,000              |                                                                           |

| Sector indicators                                                                            | Target |
|----------------------------------------------------------------------------------------------|--------|
| # of children aged 3-5 enrolled in early childhood education                                 | 4,000  |
| # of children enrolled in primary & Secondary education                                      | 000'09 |
| # of measures in place to facilitate women and girls access to education                     | 200    |
| # of educational facilities receiving material support, constructed, improved or maintained. | 20     |
| # of children with specific needs enrolled in school                                         | 80     |

| Education - Sector Summary Requirements |                                 |                                                                 |                                                    |                                               |
|-----------------------------------------|---------------------------------|-----------------------------------------------------------------|----------------------------------------------------|-----------------------------------------------|
|                                         | Œ                               | equirements Janua                                               | Requirements January-December 2014                 |                                               |
|                                         | Total<br>requirements<br>(US\$) | Life-saving<br>or preventing<br>immediate risk<br>of harm (USD) | Preventing deterioriation of vulnerabilities (USD) | Capacity<br>Building /<br>Resilience<br>(USD) |
| SECTOR GRAND TOTAL                      | 17,514,171                      | 10,330,171                                                      | 5,564,000                                          | 1,620,000                                     |

#### 6. REVISED SECTOR REQUIREMENTS BY AGENCY

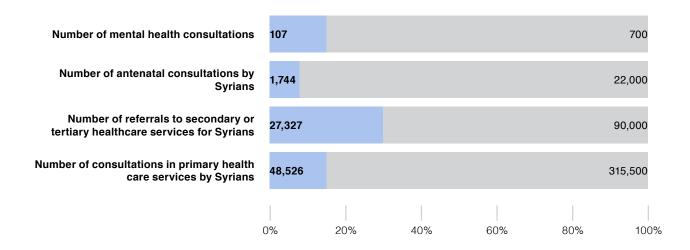
| Education in Egypt (US\$) |            |  |  |
|---------------------------|------------|--|--|
| Agency                    | Total 2014 |  |  |
| CARE                      | 743,985    |  |  |
| IOM                       | 250,000    |  |  |
| PLAN                      | 120,000    |  |  |
| SCI                       | 850,000    |  |  |
| UNHCR                     | 11,550,186 |  |  |
| UNICEF                    | 4,000,000  |  |  |
| Total                     | 17,514,171 |  |  |

#### **HEALTH AND NUTRITION**

#### 1. SECTOR OVERVIEW

| Lead Agencies                      | UNHCR                                                                                                                                                                                                                                                                   | UNHCR                                             |                                 |  |
|------------------------------------|-------------------------------------------------------------------------------------------------------------------------------------------------------------------------------------------------------------------------------------------------------------------------|---------------------------------------------------|---------------------------------|--|
| Participating Agencies             | WHO, UNICEF, UNFPA, Caritas, Refuge Egypt, Arab Medical Union (AMU), Mahmoud Mosque Society, Resala, Plan International, IOM, Save the Children, PSTIC and FHI                                                                                                          |                                                   |                                 |  |
|                                    | <ol> <li>Improve access, quality and coverage to comprehensive primary health care for Syrian refugees in Egypt in 2014.</li> <li>Improve access, quality and coverage to essential secondary and tertiary health care for Syrian refugees in Egypt in 2014.</li> </ol> |                                                   |                                 |  |
| Objectives                         |                                                                                                                                                                                                                                                                         |                                                   |                                 |  |
|                                    | <b>3.</b> Support the capacity of the national health care service to provide health care in the most affected governorates in 2014.                                                                                                                                    |                                                   |                                 |  |
| Prioritized requirements (Jan-Dec) | Life-saving or preventing immediate risk of harm                                                                                                                                                                                                                        | Preventing<br>deterioration of<br>vulnerabilities | Capacity-building or resilience |  |
| , i                                | US\$7,860,827                                                                                                                                                                                                                                                           | US\$18,274,600                                    | US\$2,361,600                   |  |
| Total 2014 financial requirements  | US\$28,497,027                                                                                                                                                                                                                                                          |                                                   |                                 |  |
| Contact Information                | Ashraf Azer azer@unhcr.org; Gasser Gad El Karim elkareemg@who.int                                                                                                                                                                                                       |                                                   |                                 |  |

#### 2. MID-YEAR PROGRESS



#### 3. POPULATION IN NEED

| Population Group             | Population in need | Targeted population |
|------------------------------|--------------------|---------------------|
| Syrian refugees out of camps | 140,000            | 135,000             |
| Host communities             | 4,033,020          | 4,033,020           |
| Host communities (polio)     | 14,800,000         | 14,800,000          |

### 4. CURRENT SITUATION AND NEEDS ANALYSIS

### **Current Situation & Needs overview**

The Government of the Arab Republic of Egypt's Ministry of Health continues to extend access to its public health services to all Syrians at parity with Egyptian citizens. The public primary health care services are offered at a nominal rate on a per consultation fee. However, the cost of the public secondary and tertiary health services for Egyptians is covered through either health insurance or government waiver for poor nationals not covered by health insurance. Therefore, the cost of public specialized secondary and tertiary care services is a major barrier to Syrians' access to comprehensive state-subsidized services.

The "Joint Assessment for Syrian Refugees in Egypt" of November 2013 found that around 40 per cent of respondents avail themselves of the public services, with nearly 85 per cent saying that health expenditures are fully or partially self-covered. According to a survey conducted by the Ministry of Health (MoH), in 2010, 72.8 per cent of the health expenditures by Egyptian nationals are out of pocket as they are often compelled to rely on private health care providers. The Joint Assessment highlights that the main barriers hindering access to health services for Syrians remain the costs and the distance to health services.

The number of registered Syrian refugees increased by 91.5 per cent over the course of 2013, and they are now living in more than 200 districts. Consequently, demand on health services is expected to increased: 52 per cent of the total visits to primary health care and 79 per cent of total referrals to secondary and tertiary health care provided by UNHCR's health providers for the whole year happened during the last three months in 2013. Some 6,000 Syrians have received secondary and tertiary care during the first half of 2014.

RRP partners have identified 97 public primary health centres, in areas of high density of Syrian refugees, which could be improved with additional support to meet international standards. In addition to the need for improving reporting systems, particularly on morbidity and mortality, these public primary health facilities require medical equipment, refurbishment work, medicines, medical supplies and training of staff. In addition, a community based health outreach programme has been established to ensure community participation and ownership. AMU has trained some 100 Syrian community health volunteers who have been incorporated into the pool of MoH linked and UNICEF supported community health workers. The programme aims to increase the use of public primary health care facilities by the refugee population.

Restricted access for Syrian refugees to public specialized secondary and tertiary health care poses a cost burden that is often higher than for nationals and is prohibitive for Syrian refugees. While the cost of utilizing the public specialized services needs to be covered, a referral mechanism needs to be developed to facilitate the referral of Syrians from the public PHC to the higher levels of care in the Government health system. Subsidized health care is provided to all registered

<sup>3</sup> Joint Assessment for Syrian Refugees in Egypt, http://data.unhcr.org/syrianrefugees/download.php?id=4895, last accessed 18 May 2014

refugees in need of secondary and tertiary health care as well as primary health care provided by the MoH and UNHCR's health partners. RRP partners cover costs ranging from 70 per cent for diagnostic procedures, 75 per cent for drugs, and 100 per cent for prioritized elective inpatient and emergency care costs.

Health partners identify specific charitable hospitals to extend access to cost-effective care for Syrian refugees at a reduced cost or for free. The support provided to the main charity referral hospital in greater Cairo yields a reduced cost for services provided to Syrian refugees particularly the cost of inpatient treatment. However, the cost of major life-saving treatment exceeds the ceiling set by UNHCR policy, which is very challenging to refugees.

The response will continue addressing issues of coverage and cost of service on the basis of complementarity between services provided by the Egyptian public sector and the services provided by UNHCR's health providers. However, an alternative and complementary source of funding is needed to cover the high cost of secondary and tertiary treatment in Egypt.

Reproductive health is part of the response plan; Syrians have access to MoH reproductive health services including antenatal, delivery and postnatal care; registered refugees also have access to the same services through health partners. However, the quality of the service provided by the MoH public health facilities and the availability of equipment is a challenge. Support to the MoH mother and child care facilities in areas of high refugee population, with the support of the community health volunteers, will improve access and utilization of the MoH reproductive health services.



The MoH Expanded Programme of Immunization (EPI) covers routine immunizations for all Syrian children. Furthermore, in cooperation with WHO and UNICEF, MoH carried out National Polio Immunization Campaigns in December 2013/January 2014 and in April 2014. Around 14 million children under 5 years old of all nationalities were vaccinated. Another Campaign is planned for October 2014.

### **National Systems & Sustainability**

The Government has generously extended access to essential primary health care and emergency care services for Syrian refugees at parity with Egyptian nationals. Despite the high turnover of Ministers of Health (with the appointment of eight Ministers over the past three years), there have been limited changes at the departments/units and governorate levels. This consistency has helped health sector partners to sustain the level of cooperation and coordination with the relevant departments at both national and local levels. Members of the Health Sector Working Group engage with MoH for identifying the scale of the needs and needed support to public facilities.

As the situation becomes protracted, supporting Government infrastructure is crucial to ensure sustainability. Therefore, supporting primary care facilities and public hospitals that serve refugees will be the focus of the interventions which will mitigate the impact of the additional demands on the public health services. A total of 97 public PHC clinics have been supported, however, medicines and medical supplies need to be provided regularly.

Furthermore, supporting the public health care system serves refugees and nationals particularly at the level of PHC facilities. UNHCR will capitalize on the support provided to the public primary health care facilities and will gradually mainstream refugees in the public system starting around August 2014, and thus phasing out the parallel PHC system. Quick Impact Projects aiming at rehabilitating health structures and provision of equipment, medicines and training for health workers will also benefit both refugees and host communities thus promoting coexistence between communities.

# 5. REVISED SECTOR RESPONSE OVERVIEW

|                                                                                                                              | Partners                                           |                                            |                                     | UNHCR, Caritas<br>Alexandria, Refuge<br>Egypt, Arab Medical<br>Union (AMU), Mahmoud<br>Mosque Society, Resala,<br>Plan International, IOM,<br>Save the Children,<br>UNICEF, WHO | UNICEF and WHO                                  | UNHCR, Caritas<br>Alexandria, Refuge<br>Egypt, Arab Medical<br>Union (AMU), Mahmoud<br>Mosque Society, Resala,<br>Plan International,<br>UNFPA, IOM, Save the<br>Children, UNICEF, | UNHCR, Caritas<br>Alexandria, Arab Medical<br>Union (AMU), Mahmoud<br>Mosque Society, Resala,<br>Plan International, Save<br>the Children, UNICEF |            |
|------------------------------------------------------------------------------------------------------------------------------|----------------------------------------------------|--------------------------------------------|-------------------------------------|---------------------------------------------------------------------------------------------------------------------------------------------------------------------------------|-------------------------------------------------|------------------------------------------------------------------------------------------------------------------------------------------------------------------------------------|---------------------------------------------------------------------------------------------------------------------------------------------------|------------|
|                                                                                                                              | ber 2014                                           | Capacity<br>Building /                     | Resilience<br>(US\$)                | 261,000                                                                                                                                                                         | 0                                               | 0                                                                                                                                                                                  | 0                                                                                                                                                 | 261,000    |
| ypt in 2014.                                                                                                                 | Detailed requirements from January - December 2014 | Preventing deterioriation                  | of of vulnerabilities (US\$)        | 2,131,000                                                                                                                                                                       | 14,800,000                                      | 000'609                                                                                                                                                                            | 670,600                                                                                                                                           | 18,210,600 |
| າ refugees in Eg                                                                                                             | equirements from                                   | Life-saving                                | immediate<br>risk of harm<br>(US\$) | 697,947                                                                                                                                                                         | 0                                               | 92,200                                                                                                                                                                             | 0                                                                                                                                                 | 790,147    |
| h care for Syriar                                                                                                            | Detailed re                                        | Total                                      | Jan - Dec<br>2014<br>(US\$)         | 3,089,947                                                                                                                                                                       | 14,800,000                                      | 701,200                                                                                                                                                                            | 670,600                                                                                                                                           | 19,261,747 |
| ive primary healt                                                                                                            | Location(s)                                        |                                            |                                     | Countrywide                                                                                                                                                                     | Countrywide                                     | Countrywide                                                                                                                                                                        | Countrywide                                                                                                                                       |            |
| o comprehens                                                                                                                 | by type                                            | ry-December                                | Other<br>affected<br>pop            | 80,000                                                                                                                                                                          | 14,800,000                                      | 23,000                                                                                                                                                                             | 000'6                                                                                                                                             |            |
| id coverage t                                                                                                                | Targeted population by type                        | (individuals) from January-Decembe<br>2014 | SYR in<br>urban                     | 135,000                                                                                                                                                                         | 25,000                                          | 30,000                                                                                                                                                                             | 20,000                                                                                                                                            |            |
| ss, quality ar                                                                                                               | Targe                                              | (individual                                | SYR in camps                        |                                                                                                                                                                                 |                                                 |                                                                                                                                                                                    |                                                                                                                                                   |            |
| Objective 1. Improve access, quality and coverage to comprehensive primary health care for Syrian refugees in Egypt in 2014. | Output                                             |                                            |                                     | Output 1.1 Management of Communicable & Non communicable Diseases including EPI services                                                                                        | Output 1.2 National Polio campaigns implemented | Output 1.3 Comprehensive reproductive health provided to refugees                                                                                                                  | Output 1.4 Appropriate infant & young child feeding practices promoted                                                                            | Total      |

| Objective 2.Improve access, quality and coverage to essential secondary and tertiary health care for Syrian refugees in Egypt in 2014. | s, quality and  | coverage to                                 | essential sec            | ondary and tertia | ary health care fo          | or Syrian refuge                    | es in Egypt in 20                                  | 14.                    |                                                                                                                                       |
|----------------------------------------------------------------------------------------------------------------------------------------|-----------------|---------------------------------------------|--------------------------|-------------------|-----------------------------|-------------------------------------|----------------------------------------------------|------------------------|---------------------------------------------------------------------------------------------------------------------------------------|
| Output                                                                                                                                 | Targete         | Fargeted population by type                 | by type                  | Location(s)       | Detailed re                 | equirements from                    | Detailed requirements from January - December 2014 | ıber 2014              | Partners                                                                                                                              |
|                                                                                                                                        | (individuals)   | (individuals) from January-December<br>2014 | y-December               |                   | Total                       | Life-saving                         | Preventing                                         | Capacity<br>Building / |                                                                                                                                       |
|                                                                                                                                        | SYR in<br>camps | SYR in<br>urban                             | Other<br>affected<br>pop |                   | Jan - Dec<br>2014<br>(US\$) | immediate<br>risk of harm<br>(US\$) | of<br>of<br>vulnerabilities<br>(US\$)              | Resilience<br>(US\$)   |                                                                                                                                       |
| Output 2.1 Referral network for secondary & tertiary care established and strengthened                                                 |                 | 15,000                                      | 120                      | Countrywide       | 4,936,000                   | 4,900,000                           | 36,000                                             | 0                      | UNHCR, Caritas<br>Alexandria, Refuge<br>Egypt, Arab Medical<br>Union (AMU), Mahmoud<br>Mosque Society, Save the<br>Children, IOM, WHO |
| Output 2.2 Secondary<br>mental health services<br>provided                                                                             |                 | 4,000                                       | 006                      | Countrywide       | 380,680                     | 352,680                             | 28,000                                             | 0                      | UNHCR, PSTIC                                                                                                                          |
| Output 2.3 Access to emergency obstetric care provided                                                                                 |                 | 10,000                                      |                          | Countrywide       | 600,000                     | 000'009                             | 0                                                  | 0                      | UNHCR, Caritas<br>Alexandria, Refuge<br>Egypt, Mahmoud Mosque<br>Society                                                              |
| Total                                                                                                                                  |                 |                                             |                          |                   | 5,916,680                   | 5,852,680                           | 64,000                                             | 0                      |                                                                                                                                       |

|                                                                                                                                          | Partners                                           |                                             |                                       | UNHCR, AMU, UNFPA,<br>Save the Children, WHO,<br>UNICEF                    | UNHCR, AMU, Refuge<br>Egypt, UNFPA, IOM, Save<br>the Children, UNICEF,<br>WHO, FHI | UNHCR, Save the<br>Children          | UNHCR and<br>partners,WHO and<br>UNICEF                |           |
|------------------------------------------------------------------------------------------------------------------------------------------|----------------------------------------------------|---------------------------------------------|---------------------------------------|----------------------------------------------------------------------------|------------------------------------------------------------------------------------|--------------------------------------|--------------------------------------------------------|-----------|
|                                                                                                                                          |                                                    |                                             |                                       | Save th                                                                    | UNHC<br>Egypt, L<br>the CP                                                         | Ż                                    | ا<br>parti                                             |           |
| 114.                                                                                                                                     | nber 2014                                          | Capacity                                    | Resilience<br>(US\$)                  | 1,400,600                                                                  | 510,000                                                                            | 0                                    | 190,000                                                | 2,100,600 |
| vernorates in 20                                                                                                                         | January - Decen                                    | Preventing deterioristion                   | of<br>of<br>vulnerabilities<br>(US\$) | 0                                                                          | 0                                                                                  | 0                                    | 0                                                      | 0         |
| nost affected go                                                                                                                         | Detailed requirements from January - December 2014 | Life-saving                                 | immediate<br>risk of harm<br>(US\$)   | 322,000                                                                    | 0                                                                                  | 000'968                              | 0                                                      | 1,218,000 |
| alth care in the r                                                                                                                       | Detailed re                                        | Total                                       | Jan - Dec<br>2014<br>(US\$)           | 1,722,600                                                                  | 510,000                                                                            | 896,000                              | 190,000                                                | 3,318,600 |
| ses to provide he                                                                                                                        | Location(s)                                        |                                             |                                       | Countrywide                                                                | Countrywide                                                                        | Countrywide                          | Countrywide                                            |           |
| alth care servic                                                                                                                         | by type                                            | y-December                                  | Other<br>affected<br>pop              | 4,000,000                                                                  |                                                                                    |                                      |                                                        |           |
| e national hea                                                                                                                           | Targeted population by type                        | (Individuals) from January-December<br>2014 | SYR in<br>urban                       | 135,000                                                                    |                                                                                    | 135,000                              |                                                        |           |
| apacity of the                                                                                                                           | Target                                             | (Individuals                                | SYR in camps                          |                                                                            |                                                                                    |                                      |                                                        |           |
| Objective 3. Support the capacity of the national health care services to provide health care in the most affected governorates in 2014. | Output                                             |                                             |                                       | Output 3.1 Access to primary and essential secondary health care supported | Output 3.2 Capacity of staff developed                                             | Output 3.3 Essential drugs available | Output 3.4 Health<br>Information System<br>established | Total     |

| Sector indicators                                                             | Target                                                          |
|-------------------------------------------------------------------------------|-----------------------------------------------------------------|
| # of acute and chronic primary health care consultations (above 5& Under 5    | 225,500 visits<br>(above 5 years)<br>90,000 visits<br>(under 5) |
| # of antenatal care visits for women and girls                                | 22,000                                                          |
| # of referrals for women, girls, boys and men to secondary and tertiary level | 000'06                                                          |
| # of health facilities provided with medical supplies                         | 09                                                              |
| # of children vaccinated in the Polio Vaccination campaign                    | 14,800,000                                                      |

| Health - Sector Summary Requirements |                                 |                                                                 |                                                    |                                               |
|--------------------------------------|---------------------------------|-----------------------------------------------------------------|----------------------------------------------------|-----------------------------------------------|
|                                      | Ä                               | equirements Janua                                               | Requirements January-December 2014                 |                                               |
|                                      | Total<br>requirements<br>(US\$) | Life-saving<br>or preventing<br>immediate risk<br>of harm (USD) | Preventing deterioriation of vulnerabilities (USD) | Capacity<br>Building /<br>Resilience<br>(USD) |
| SECTOR GRAND TOTAL                   | 28,497,027                      | 7,860,827                                                       | 18,274,600                                         | 2,361,600                                     |

# 6. REVISED SECTOR REQUIREMENTS BY AGENCY

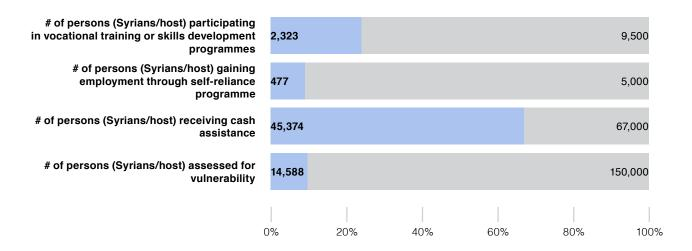
| Health in Egypt (US\$) |            |
|------------------------|------------|
| Agency                 | Total 2014 |
| IOM                    | 400,000    |
| PLAN                   | 176,250    |
| SCI                    | 250,000    |
| UNFPA                  | 120,000    |
| UNHCR                  | 11,067,777 |
| UNICEF                 | 8,820,400  |
| WHO                    | 7,662,600  |
| Total                  | 28,497,027 |

## **BASIC NEEDS & LIVELIHOODS**

### 1. SECTOR OVERVIEW

| Lead Agency                        | UNHCR                                                                                                                                              |                                                                              |                                                |
|------------------------------------|----------------------------------------------------------------------------------------------------------------------------------------------------|------------------------------------------------------------------------------|------------------------------------------------|
| Participating Agencies             | UN-HABITAT, Caritas Alex<br>Terre des Hommes (TDH),<br>Institute of Cairo (PSTIC), I<br>Central Association for Kin<br>Children, Plan Internationa | Tadamon, Psycho Social nternational Organization f dergarten Supervisors Lea | Training and Services for Migration (IOM), the |
| Objectives                         | 2. Self-reliance and liveli                                                                                                                        | ent basic and domestic iter<br>hoods improved.<br>ure established, improved  |                                                |
| Prioritized requirements (Jan-Dec) | Life-saving or preventing immediate risk of harm                                                                                                   | Preventing<br>deterioration of<br>vulnerabilities                            | Capacity-Building or<br>Resilience             |
|                                    | US\$16,629,550                                                                                                                                     | US\$8,365,000                                                                | US\$1,625,001                                  |
| Total 2014 financial requirements  | US\$26,619,551                                                                                                                                     |                                                                              |                                                |
| Contact Information                | Ziad Ayoubi, ayoubi@unho                                                                                                                           | cr.org                                                                       |                                                |

### 2. MID-YEAR PROGRESS



### 3. POPULATION IN NEED

| Population Group             | Population in need | Targeted population |
|------------------------------|--------------------|---------------------|
| Syrian refugees out of camps | 100,000            | 75,000              |
| Host communities             |                    | 2,000               |

### 4. CURRENT SITUATION AND NEEDS ANALYSIS

### **Current Situation & Needs overview**

There has been a large reduction in the number of Syrians reaching Egypt since the Egyptian Government imposed the visa regime for Syrians to enter the country in July 2013. It has also greatly impacted protection space and affected refugees' abilities to meet their basic needs. In the current political environment, the level of sympathy of the host community toward Syrian refugees has dropped, impacting on the daily lives of Syrian households. For instance, there have been increased cases of landlords' intolerance and Syrians being dismissed from jobs. In addition, savings – that initially constituted the main financial resource for Syrians arriving to Egypt – have significantly depleted and a significant number of Syrians arriving in Egypt were already destitute and devoid of basic financial assets.

According to the "Joint Assessment for Syrian Refugees in Egypt<sup>4</sup>" from November 2013, salaries, use of savings, NGO and charity support and borrowing represent the main sources of income. The Assessment shows, however, that there is a deficit between households' income and expenditure. The average household income of the Syrians sampled is between 800-1,500 EGP (approximately USD 115-215), while their expenditure is about 2,000 EGP (approximately USD 360). Food is the highest portion of expenditure while rent is second. Over 78 per cent of participants in the Joint Assessment have indicated that they are facing difficulties in paying rent and numerous families reported sharing apartments in order to reduce the cost.

A Shelter Strategy was developed which includes advocacy with real estate agencies and the Egyptian Government to improve housing market and housing conditions. The strategy aims to address problems faced both by refugee and host communities in accessing secure and affordable housing, and also includes a cash component and provision of legal aid related to shelter and tenure rights. The emergency shelter programme which is implemented by the Psychosocial Services and Training Institute in Cairo has provided direct assistance for 124 evicted and homeless refugees to date and is going to continue working. Advocacy with the Ministry of Housing is expected to see an additional 1,100 housing options for the refugees by 1100 options in the 11 new cities that accommodate Syrian Refugees. It is also planned to meet the legal and real-estate needs of the residents of one of the cities (sixth of October which accommodates 34,000 refugees) through the formation of intermediary rental structures/cooperatives within its municipal premises. The strategy at a later date could be replicated by the Government for its own vulnerable population.

As the highest needs relate to food, rent and basic needs, the Cash and Food programmes are considered the main cornerstones in addressing the basic needs of the Syrian refugee population. With a dependency rate of about 40 per cent, assessments from partners have shown that delays in assistance directly impact vulnerable refugees and expose them to greater protection risks.

<sup>4</sup> Available at https://data.unhcr.org/syrianrefugees/download.php?id=4895.



In order to ensure that the needs of the most vulnerable are addressed, and given the bleak funding situation, humanitarian partners are revisiting the vulnerability categories of individuals identified in the prioritization exercise and moving from geographical to vulnerability targeting (for food assistance) and from social groups vulnerability to economic vulnerability (for cash assistance). The amount of the cash assistance and number of beneficiaries will be revised to ensure that the basic needs of the most vulnerable are met, based on the findings of the vulnerability assessment being conducted by UNHCR and WFP (estimated date is end of July). UNHCR and WFP are also pursuing ways to implement the OneCard pilot and are currently addressing challenges, including legal barriers, related to the operationalization of the pilot project.

The November Joint Assessment indicates that Syrians are relatively integrated into the labour market, with about 49 per cent of interviewees mentioning that one of their family members is working and contributing to the household income. However, over 22.5 per cent of respondents perceived that Syrians suffer from difficult working conditions and exploitation.

The self-reliance programme has been expanded and there are currently three organizations working with Syrian refugees and members of host communities to achieve self-employment or wage-employment through job matching and supporting of small businesses. The expansion of self-reliance projects is ongoing based on these results, especially since the targeting of cash assistance programmes has been tightened during the first four months of 2014.

### **National Systems & Sustainability**

The humanitarian and development communities are assessing ways for long-term strategies to address the needs of both refugees and the impact in the country of asylum. The International Labour Organization (ILO), in partnership with UNHCR, has completed a market study and value-chain analysis in Cairo in order to identify opportunities and gaps in the food service sector. UNHCR and ILO will review and implement recommendations from the analysis in coordination with relevant governmental bodies to improve competitiveness and quality within the food sector, and contribute to local economic development in Egypt.

Supporting the Government to identify ways for refugees to access affordable housing will assist refugees to lower their expenses and have an overall improved quality of life.

Provision of cash assistance is not sustainable in the long term; however, it is efficient in addressing the needs of the most vulnerable. A perpetual decrease in the number of beneficiaries receiving cash assistance will allow for the longer continuation of the support to the most vulnerable cases that cannot survive without assistance.

# 5. REVISED SECTOR RESPONSE OVERVIEW

| Objective 1. Population has sufficient basic and domestic items | s sufficient ba | asic and dom                                | estic items              |             |                             |                                                    |                              |                        |                                                                                      |
|-----------------------------------------------------------------|-----------------|---------------------------------------------|--------------------------|-------------|-----------------------------|----------------------------------------------------|------------------------------|------------------------|--------------------------------------------------------------------------------------|
| Output                                                          | Targete         | Targeted population by type                 | by type                  | Location(s) | Detailed re                 | Detailed requirements from January - December 2014 | January - Decem              | nber 2014              | Partners                                                                             |
|                                                                 | (individuals    | (Individuals) from January-December<br>2014 | /-December               |             | Total                       | Life-saving                                        | Preventing deterioriation    | Capacity<br>Building / |                                                                                      |
|                                                                 | SYR in camps    | SYR in<br>urban                             | Other<br>affected<br>pop |             | Jan - Dec<br>2014<br>(US\$) | immediate<br>risk of harm<br>(US\$)                | of of vulnerabilities (US\$) | Resilience<br>(US\$)   |                                                                                      |
| Output 1.1 Cash grants or vouchers (multi-purpose) provided     | N/A             | 67,500                                      | N/A                      | Countrywide | 22,000,000                  | 15,000,000                                         | 7,000,000                    | 0                      | UNHCR, Caritas<br>Alexandria, Resala, Save<br>the Children and Plan<br>International |
| Total                                                           |                 |                                             |                          |             | 22,000,000                  | 15,000,000                                         | 7,000,000                    | 0                      |                                                                                      |

| Objective 2. Self-reliance and livelihoods improved       | nd livelihood | s improved                                  |                          |                                         |                             |                                     |                                                    |                        |                                                                                                                                                                                                                                                              |
|-----------------------------------------------------------|---------------|---------------------------------------------|--------------------------|-----------------------------------------|-----------------------------|-------------------------------------|----------------------------------------------------|------------------------|--------------------------------------------------------------------------------------------------------------------------------------------------------------------------------------------------------------------------------------------------------------|
| Output                                                    | Targete       | Targeted population by type                 | by type                  | Location(s)                             | Detailed re                 | quirements from                     | Detailed requirements from January - December 2014 | ıber 2014              | Partners                                                                                                                                                                                                                                                     |
|                                                           | (Individuals) | (individuals) from January-December<br>2014 | /-December               |                                         | Total<br>Requirements       | Life-saving<br>or preventing        | Preventing deterioriation                          | Capacity<br>Building / |                                                                                                                                                                                                                                                              |
|                                                           | SYR in camps  | SYR in<br>urban                             | Other<br>affected<br>pop |                                         | Jan - Dec<br>2014<br>(US\$) | immediate<br>risk of harm<br>(US\$) | of vulnerabilities (US\$)                          | Resilience<br>(US\$)   |                                                                                                                                                                                                                                                              |
| Output 2.1 Access to self employment/business facilitated | <b>∀</b> Z    | 5,000                                       | 500                      | Greater Cairo<br>Alexandria<br>Damietta | 1,237,899                   | 282,750                             | 260,000                                            | 695,149                | Catholic Relief Services (Livelihood Services Initiative), Caritas Alexandria, International Organization for Migration (IOM), Terre des Hommes, Tadamon, Save the Children, Plan International                                                              |
| Output 2.2 Access to wage employment facilitated          | ∀/Z           | 5,000                                       | 500                      | Greater Cairo<br>Alexandria<br>Damietta | 580,503                     | 199,550                             | 260,000                                            | 120,953                | Catholic Relief Services (Livelihood Services iniative), Resala, Caritas Alexandria, International Organization for Migration (IOM), Terre des Hommes, Tadamon, Save the Children, Plan International                                                        |
| Output 2.3 Vocational training/technical skills provided  | ₹/Z           | 5,000                                       | 1,000                    | Greater Cairo<br>Alexandria<br>Damietta | 1,728,649                   | 659,750                             | 520,000                                            | 548,899                | Catholic Relief Services (Livelihood Services Initiative), Caritas Alexandria, The Central Association for Kindergarten Supervisors League, International Organization for Migration (IOM), Terre des Hommes, Tadamon, Save the Children, Plan International |
| Total                                                     |               |                                             |                          |                                         | 3,547,051                   | 1,142,050                           | 1,040,000                                          | 1,365,001              |                                                                                                                                                                                                                                                              |

| Objective 3. Shelter and infrastructure established, improved and | frastructure e  | stablished, ir                              | nproved and r            | maintained                              |                             |                                     |                                                    |                        |                                                                                                                         |
|-------------------------------------------------------------------|-----------------|---------------------------------------------|--------------------------|-----------------------------------------|-----------------------------|-------------------------------------|----------------------------------------------------|------------------------|-------------------------------------------------------------------------------------------------------------------------|
| Output                                                            | Targete         | Targeted population by type                 | by type                  | Location(s)                             | Detailed re                 | equirements from                    | Detailed requirements from January - December 2014 | ıber 2014              | Partners                                                                                                                |
|                                                                   | (individuals)   | (individuals) from January-December<br>2014 | y-December               |                                         | Total                       | Life-saving                         | Preventing                                         | Capacity<br>Building / |                                                                                                                         |
|                                                                   | SYR in<br>camps | SYR in<br>urban                             | Other<br>affected<br>pop |                                         | Jan - Dec<br>2014<br>(US\$) | immediate<br>risk of harm<br>(US\$) | of<br>of<br>vulnerabilities<br>(US\$)              | Resilience<br>(US\$)   |                                                                                                                         |
| Output 3.1 Emergency<br>shelter provided                          | <b>∀</b> /Z     | 15,000                                      | N/A                      | Greater Cairo<br>Alexandria<br>Damietta | 227,500                     | 227,500                             | 0                                                  | 0                      | UNHCR, UN-HABITAT, Terre des Hommes, Psycho Social Training and Services Institute of Cairo (PSTIC), Plan International |
| Output 3.2 Sectoral cash grants or vouchers provided              | A/N             | 5,000                                       | N/A                      | Greater Cairo<br>Alexandria<br>Damietta | 845,000                     | 260,000                             | 325,000                                            | 260,000                | UNHCR, UN-HABITAT,<br>Plan International                                                                                |
| Total                                                             |                 |                                             |                          |                                         | 1,072,500                   | 487,500                             | 325,000                                            | 260,000                |                                                                                                                         |

| Sector indicators                                                                     | Target  |
|---------------------------------------------------------------------------------------|---------|
| # of men and women assessed for vulnerability                                         | 150,000 |
| # of men and women receiving cash grants                                              | 67,500  |
| # of men and women receiving vouchers (winterization)                                 | 19,000  |
| # of men and women provided with guidance on business and labour market opportunities | 17,400  |
| # of men and women receiving cash/vouchers for business start up                      | 3,100   |
| # of men and women registered in job placement services                               | 6,200   |
| # of men and women gaining employment through the self-reliance programme             | 5,000   |
| # of men and women provided with technical skills training                            | 9,500   |
| # of men and women receiving training certification                                   | 5,300   |
| # of emergency shelters provided                                                      | 5,000   |
| # of men and women receiving emergency shelters                                       | 15,000  |
| # of shelters repaired                                                                | 500     |
| # of households receiving cash grants for rental accomodation (conditional)           | 700     |

| Basic Needs - Sector Summary Requirements |                                 |                                                                 |                                                    |                                               |
|-------------------------------------------|---------------------------------|-----------------------------------------------------------------|----------------------------------------------------|-----------------------------------------------|
|                                           | æ                               | equirements Janua                                               | Requirements January-December 2014                 |                                               |
|                                           | Total<br>requirements<br>(US\$) | Life-saving<br>or preventing<br>immediate risk<br>of harm (USD) | Preventing deterioriation of vulnerabilities (USD) | Capacity<br>Building /<br>Resilience<br>(USD) |
| SECTOR GRAND TOTAL                        | 26,619,551                      | 16,629,550                                                      | 8,365,000                                          | 1,625,001                                     |

## 6. REVISED SECTOR REQUIREMENTS BY AGENCY

| Basic needs in Egypt (US\$) |            |  |
|-----------------------------|------------|--|
| Agency                      | Total 2014 |  |
| CRS                         | 800,000    |  |
| IOM                         | 350,000    |  |
| PLAN                        | 205,000    |  |
| SCI                         | 545,000    |  |
| UNHABITAT                   | 1,200,000  |  |
| UNHCR                       | 23,519,551 |  |
| Total                       | 26,619,551 |  |

# TOTAL COUNTRY FINANCIAL REQUIREMENTS PER AGENCY

| Agency    | Total 2014  |
|-----------|-------------|
| CARE      | 743,985     |
| CRS       | 800,000     |
| IOM       | 1,487,500   |
| PLAN      | 778,750     |
| SCI       | 2,230,000   |
| UNFPA     | 415,000     |
| UNHABITAT | 1,200,000   |
| UNHCR     | 61,431,477  |
| UNICEF    | 16,075,400  |
| WFP       | 49,152,394  |
| WHO       | 7,662,600   |
| Total     | 141,977,106 |

| Government requirements | Total 2014 |
|-------------------------|------------|
| Total GoE               | 4,300,083  |

# TOTAL COUNTRY FINANCIAL REQUIREMENTS BY SECTOR

| Agency                              | Total 2014  |
|-------------------------------------|-------------|
| Protection                          | 20,193,963  |
| Education                           | 17,514,171  |
| Food                                | 49,152,394  |
| Health                              | 28,497,027  |
| Basic Needs Livelihoods and Shelter | 26,619,551  |
| Total                               | 141,977,106 |

| Government requirements | Total 2014 |
|-------------------------|------------|
| Total GoE               | 4,300,083  |

Cover photo: UNHCR/Natalia Prokopchuk

Graphic design: Alessandro Mannocchi Rome

