

EUROPE REFUGEES & MIGRANTS EMERGENCY RESPONSE

NATIONALITY OF ARRIVALS TO GREECE, ITALY AND SPAIN

January - December 2015

Charts are based on available government data for the time period from January to December 2015.

Top 7 nationalities of Mediterranean Sea arrivals: Afghanistan, Eritrea, Iraq, Nigeria, Pakistan, Somalia, Syria.

Figure 1. Arrivals to each country by month

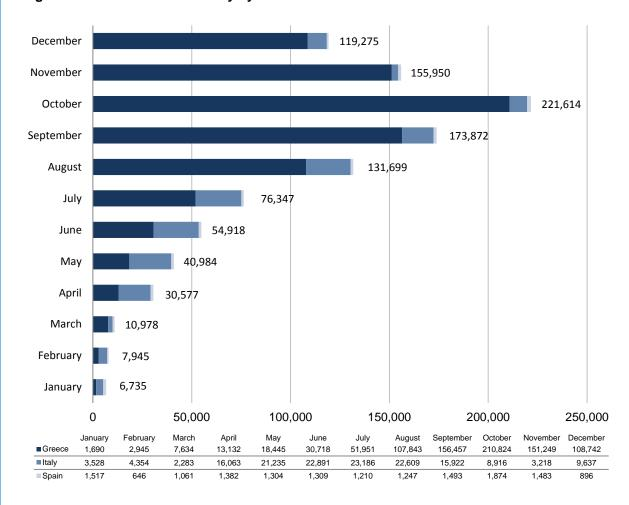


Figure 2. Total arrivals to each country by nationality

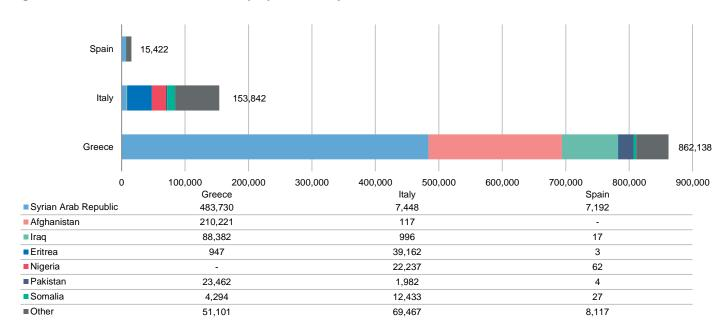
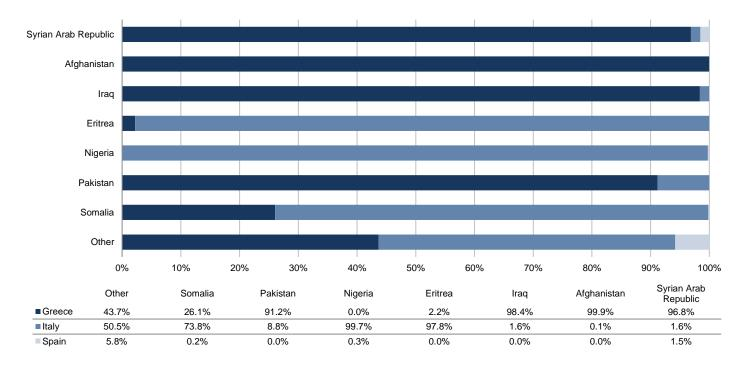


Figure 3. Top nationalities of arrivals in Greece, Italy and Spain



All Eritreans, almost all Nigerians and three quarters of Somalis arriving in Europe by sea disembarked in Italy.

GREECE

The charts below are based on figures from the Hellenic Coast Guard and Police. All figures are provisional and subject to change. Data includes sea arrivals to Greece from January to December 2015.

Figure 4. Percentages of nationalities arriving to Greece

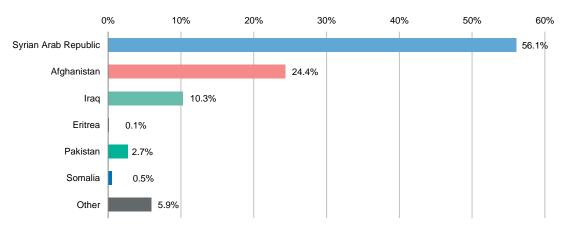


Figure 5. Greece: Monthly sea arrivals by nationality - Trends in 2015

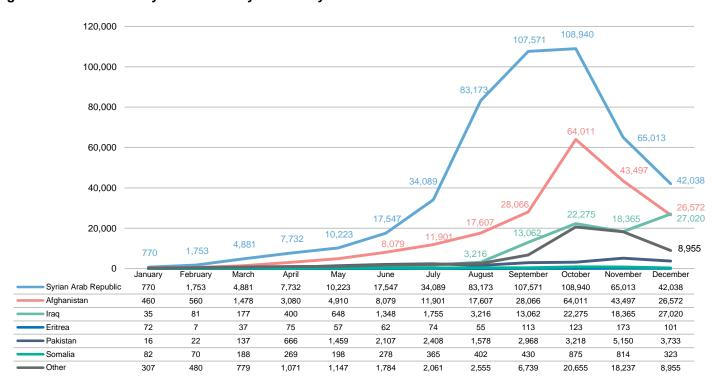
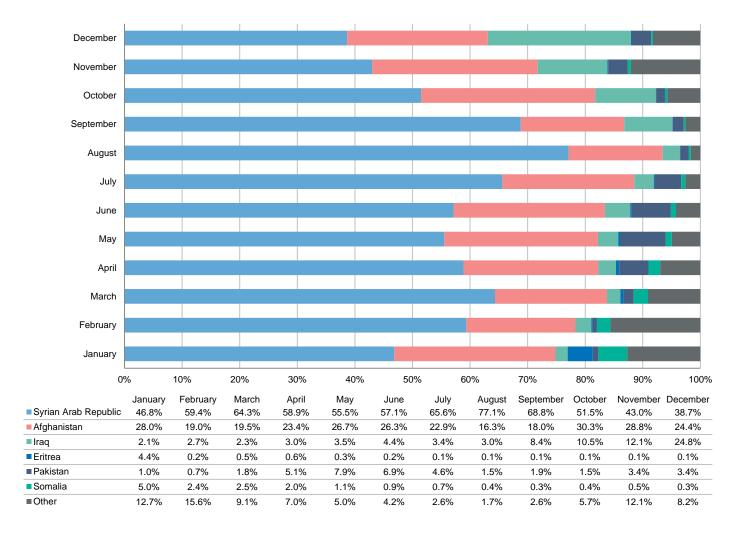


Figure 6. Greece: Percentage of top nationalities of Mediterranean sea arrivals by month



ITALY

The charts below are based on figures from the Italian Ministry of Interior. All figures are provisional and subject to change. Data includes sea arrivals to Italy from January to December 2015.

Figure 7. Percentages of nationalities arriving to Italy

This graph includes the top nationalities of Mediterranean sea arrivals and the top 5 other nationalities of sea arrivals to Italy.

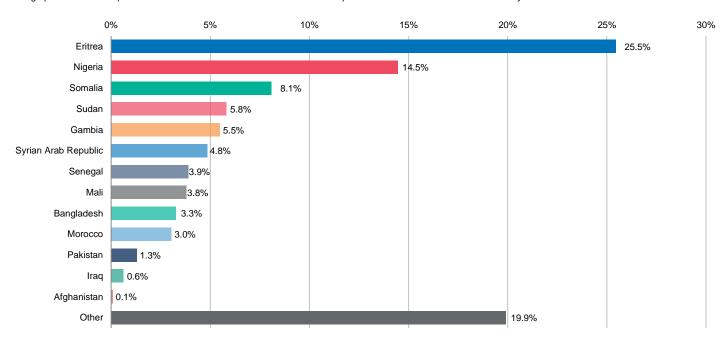
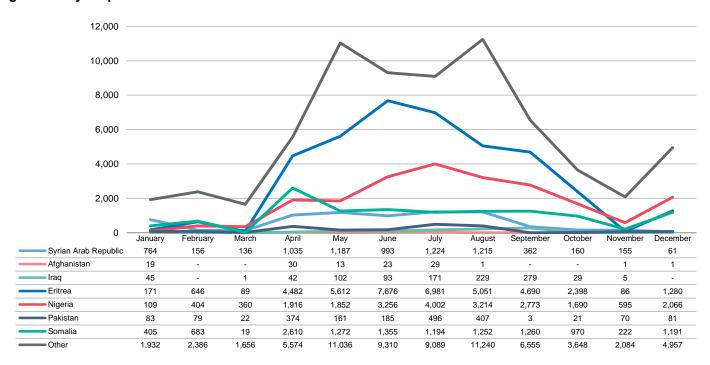


Figure 8. Italy: Top nationalities of Mediterranean sea arrivals - Trends in 2015



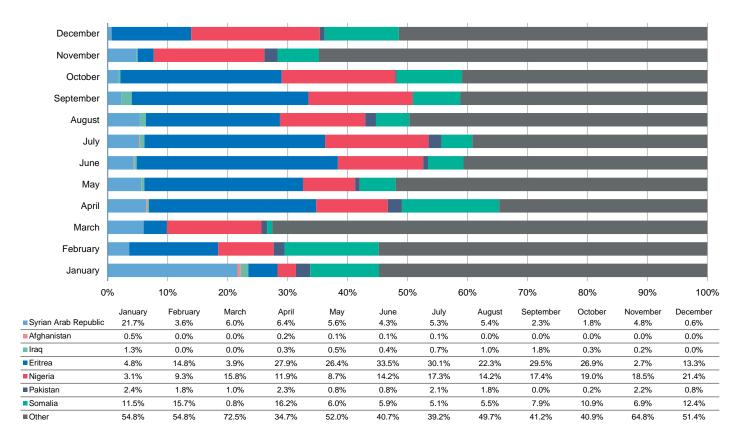
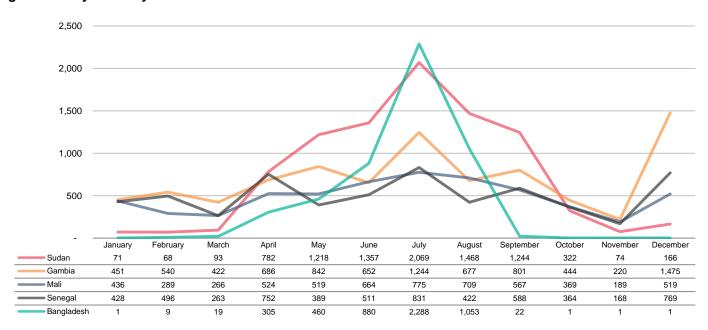


Figure 9. Italy: Percentage of top nationalities of Mediterranean sea arrivals by month

Figure 10. Italy: Monthly sea arrivals of other nationalities - Trends in 2015



SPAIN

The charts below are based on figures from the Spanish Ministry of the Interior and the Spanish Police. Arrivals to the Canary Islands have been excluded from this analysis, as they are not part of the Mediterranean refugee movement. Land arrivals to the enclaves of Ceuta and Melilla are included.

Figure 11. Percentages of nationalities arriving to Spain

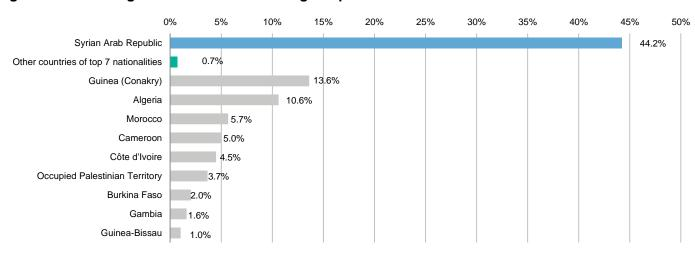


Figure 12. Spain: Top nationalities of Mediterranean sea arrivals - Trends in 2015



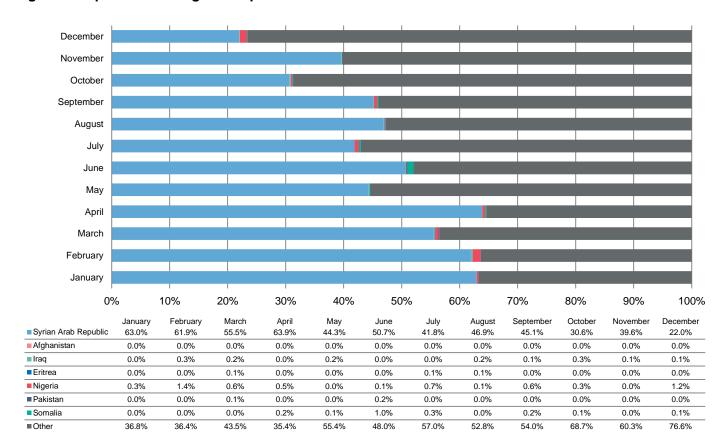
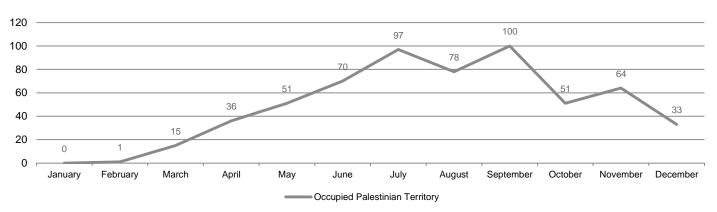


Figure 13. Spain: Percentages of top nationalities of Mediterranean Sea arrivals





An increasing numbers of Palestinians arrived in the country via the Melilla border post (499 in 2015, 4% of total arrivals).

Sources:

Arrival figures for Greece are collected in the framework of UNHCR border activities and are provided by Hellenic Coastguard and Hellenic Police; arrival figures for Italy are provided by Italian Ministry of Interior. Arrival figures for Spain are provided by Spanish Ministry of Interior and Spanish Police. Figures are subject to future adjustment and should not be considered final.

Links: data.unhcr.org/mediterranean