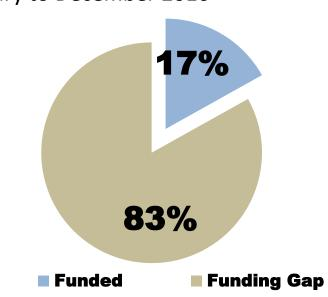

2016 SOUTH SUDAN REGIONAL REFUGEE RESPONSE PLAN

Funding snapshot as at 08 June 2016

The requirements presented in this funding snapshot refer to the 2016 Regional Refugee Response Plan covering the period January to December 2016

Funding level*					
RRP requirements	\$637,503,700				
Funding received	\$107,722,150				
% funded	17%				





Organization	Doguiya manta	Funding received**						
	Requirements (Jan - Dec 2016)	Ethiopia	Kenya	Sudan	Uganda	Regional funding	Total received	% funde
AAH - Action Against Hunger	\$3,930,000						\$0	0%
ACF - Action Contre la Faim	\$3,000,000	\$2,949,000					\$2,949,000	98%
ACORD	\$198,275						\$0	0%
ADRA Adventist Development and Relief Agency	\$700,000						\$0	0%
AIRD	\$10,000						\$0	0%
Almanar Organisation	\$214,590						\$0	0%
ARRA	\$7,133,195						\$0	0%
ASSIST	\$906,733			\$100,000			\$100,000	11%
CONCERN Worldwide	\$2,000,000	\$1,033,973					\$1,033,973	52%
DCA	\$2,100,000						\$0	0%
DICAC	\$5,026,797	\$10,000					\$10,000	0%
DRC Danish Refugee Council	\$11,253,488	. ,	\$268,779		\$1,623,533		\$1,892,312	17%
ERCS	\$906,372		, ,		. , ,		\$0	0%
FAI - Film Aid International	\$433,351						\$0	0%
FAO Food & Agricultural Organization	\$14,717,271				\$800,000		\$800,000	5%
GOAL Ethiopia	\$2,000,000				+ 000,000		\$0	0%
HELP Age	\$929,374	\$19,935					\$19,935	
IMC International Medical Corps	\$3,481,847	φ13/333					\$0	0%
International Aid Services	\$91,340				\$180,000		\$180,000	100%
IOM International Organization for Migration	\$11,448,093	\$1,000,000		\$200,000	7100,000		\$1,200,000	10%
IRC International Rescue Committee	\$3,700,000	\$1,259,254		7200,000			\$1,259,254	
LWF Lutheran World Federation	\$4,522,936	71,233,234			\$3,341,152		\$3,341,152	
Malteser International	\$504,000				Ψ3,3+1,13 2		\$5,541,132	0%
MCMDO	\$1,676,758	\$50,000					\$50,000	3%
NCA/DCA/DASSC	\$1,700,000	730,000					\$0	0%
NRC Norwegian Refugee Council	\$14,282,385	\$883,158	\$397,572				\$1,280,730	
NRDEP	\$1,500,000	7003,130	7577,572				\$1,280,730	0%
Oxfam	\$4,497,500	\$1,476,466			\$308,160		\$1,784,626	
	\$650,000	\$1,470,400		\$199,807	\$308,100		\$1,784,020	31%
Pancare Pl AN International				\$199,607				0%
PLAN International	\$6,612,861		\$206.420				\$0	
PWJ - Peace Winds Japan	\$500,000		\$206,439				\$206,439	
RaDO SCI Sove the Children International	\$2,933,849	ć4 200 222					\$0	0%
SCI Save the Children International	\$7,374,050	\$1,388,333					\$1,388,333	
SRCS Sudanese Red Crescent Society	\$825,714						\$0	0%
TPO	\$1,000,000			ć2 240 000	ć4 000 000		\$0	0%
UNFPA United Nations Population Fund	\$3,742,770			\$2,210,000	\$1,000,000		\$3,210,000	86%
UNHCR United Nations High Commissioner for Refugees	\$292,312,598	\$9,018,508	\$6,333,906	\$4,229,416	\$5,467,184	\$4,857,813	\$29,906,827	10%
UNICEF United Nations Children's Fund	\$36,900,636	\$2,284,780	\$598,775	\$5,649,509	\$5,534,435		\$14,067,499	38%
UPO - United Peace Organization	\$200,000	Ţ=,=0 ·,, 00	+ = = = = = = = = = = = = = = = = = = =	7-70.37003	72,00.7.33		\$0	0%
WCC - War Child Canada	\$560,000						\$0	0%
Welthungerhilfe	\$507,293						\$0	0%
WFP World Food Programme	\$162,479,496	\$9,483,881	\$2,584,934	\$4,316,866	\$23,365,503		\$39,751,184	
WHO World Health Organization	\$14,124,600	γ <i>5</i> ,π03,001	γ 2 ,304,334	\$1,421,430	\$300,000		\$1,721,430	
WVI - World Vision International	\$1,075,648	\$831,275		71,721,730	\$538,375		\$1,369,650	
ZOA International	\$2,839,881	γου1,270			75,565		\$1,369,630	0%
		\$24 GOO EG2	\$40.200.405	\$40 227 A27	\$A2 AE0 240	\$4 0E7 040	•	
TOTAL	\$637,503,700	\$31,688,563	\$10,390,405	\$18,327,027	\$42,458,342	\$4,857,813	\$107,722,150	17%

	Ethiopia	Kenya	Sudan	Uganda	Region	Total
Requirements Total	\$284,384,438	\$47,617,062	\$141,163,416	\$164,338,784		\$637,503,700
Funding Level Total	\$31,688,563	\$10,390,405	\$18,327,027	\$42,458,342	\$4,857,813	\$107,722,150
% Funded	11%	22%	13%	26%		17%

^{*} The funding level refers only to funding received against the Inter-Agency Appeal 2016

DONORS (2016)
































^{**} Financial figures are from UNHCR and from OCHA's Financial Tracking Service (FTS)